

- 5 Letter from Vice Provost Mary Lidstrom
- **6** Enhancements to the Annual Report
- **7** Highlights

PROPOSALS & AWARDS

13	Schedule 1	Grant and Contract Proposals Submitted, by Originating Sponsor FY 2013-2015
14	Schedule 2a	Trends in Total Grant and Contract Awards, in Millions, FY 1995-2015
15	Schedule 2b	Total Grant and Contract Awards, FY 1963-2015
16	Schedule 3a	Trends in Grant and Contract Awards by Originating Sponsor, in Millions, FY 2011-2015
17	Schedule 3b	Summary of Sponsored Project Awards Received from Originating Sponsor, by Type, FY 2013-2015
18	Schedule 4	Grant and Contract Awards by College/Department, FY 2015

EXPENDITURES

EAF	ENDITURES	
24	Schedule 5	Direct Expenditures from Sponsored Projects, Including Research, Training, Fellowships and Other Sponsored Programs, by Source of Funds, FY 2011-2015
25	Schedule 6	Direct Expenditures from Sponsored Projects, by Type of Program and Support Type, FY 2015
28	Schedule 10	Direct Expenditures from Sponsored Projects, by Source of Support and by College/Department, in Millions, FY 2015
35	Schedule 11	Direct Expenditures from Non-Federal Support, by Source of Support and by College/Department, in Millions, FY 2015
42	Schedule 12	Direct Expenditures from Sponsored Projects, by College/Department, FY 2014-2015
44	Schedule 14	Direct Expenditures from Sponsored Projects, by Type of Program and by College/Department, FY 2015
49	Schedule 15	Direct Expenditures and Indirect Costs from Sponsored Projects, by College/Department, Including Research, Training, Fellowships and Other Programs, FY 2015
55	Schedule 15A	Breakdown of Facilities and Administrative (F&A) Cost by Major Category, FY 2013 (Reflects Data from Last Base Year, FY 2013)
56	Schedule 16	University Employees Paid from Grant and Contract Funds, FY 2011-2015
58	Schedule 17	Royalty Research Fund Awards, January 2011 – September 2015
60	Schedule 18	Direct Expenditures from Special State Provisos, Classified as ROF 19s

APPENDICES

61	Appendix 1	Notes and Definitions
62	Appendix 2	Sources of Funds (Agencies and Organizations) in Schedules 1 and 3
69	Appendix 3	Recreating Annual Report Information Using University of Washington Data Cubes

Dear Colleagues,

Research is fundamental to our future impact on our region and the world. As partners with the UW research community, the Office of Research is investing in the future by enabling research advances that will sustain our reputation and competitiveness as a leader in basic research and innovation. Our strength comes from the quality of our research enterprise; one that is addressing the world's most pressing societal issues by fostering collaboration nationally and internationally. The UW has a strong research funding profile tripling over the last twenty years, with grant and contract totals for fiscal year 2015 at \$1.302 billion!

Our rankings are impressive and speak to the quality of our faculty, students, and staff. The Institute of Higher Education at China's Shanghai Jiao Tong University placed the UW at 15th among the world's top universities (13th nationally, 4th among public institutions, and in the top five in Clinical Medicine and Pharmacy).

The Higher Education Evaluation and Accreditation Council of Taiwan (HEEACT) ranked the UW 5th overall and 1st in public universities worldwide for the quality and impact of its research endeavors. The UW is ranked 11th in the U.S. News & World Report's Global University Rankings (ranked 3rd among public universities). Thomas Reuters named the UW the 4th most innovative university in the world, top among public universities.

To meet the needs of our campus partners, the Annual Report Team—made up of members from Grant and Contract Accounting, Office of Research, Office of Sponsored Programs, and Office of Research Information Services provides this report to our campus partners from a real-time data set that is easily reproducible and verifiable. I am pleased to present the Office of Research Annual Report for Fiscal Year 2015.

Sincerely,

Mary Lidstrom Vice Provost for Research

ENHANCEMENTS TO THE ANNUAL REPORT

Over the last two years the Annual Report Team (GCA, OR, OSP, and ORIS) has made a number of changes to the Annual Report; these changes included the elimination and/or consolidation of some schedules, as well as changes to the reporting methodology. This year, the general reporting methodology can be found on the newly added Appendix 3. Please note that the Schedule numbering system has not changed this year.

Annual Report FY 15 Changes:

Item	Reason
Elimination of Schedule 13 (expenditures by expense	Schedule 13 was redundant, with the exception of
type).	salary expenditures. Salary expenditures were moved
	to Schedule 16.
Including salary expenditure (by major expenditure	Allows for the elimination of Schedule 13.
type) on Schedule 16.	
Added Appendix 3, a guide to recreating AR data in	To provide transparency to our methodology and to
UW's Financial and Research data cubes.	allow real-time tracking of data using UW's data cubes.

Annual Report FY 14 Changes:

Item	Reason
Elimination of gifts/endowments from our reports	Not part of the sponsored projects process.
(ROF 35s, Budget Type 06).	
Elimination of Federal Work Study expenditures,	Not part of the sponsored projects process.
State Need Grant expenditures, and other student	
financial aid expenditures that the UW classifies as	
"Grant and Contracts" in FAS (under ROF 31, Budget	
Type 05).	
Elimination of fixed price surplus budgets (Budget	Not part of the sponsored projects process and can't be
Type-Class 05-34), royalty income expenditures	traced back to any eGC1.
(Budget Type-Class 05-57) and consulting funds (05-	
53).	
Elimination of Schedules 7, 8 and 9 (comparisons of	Included a variety of budgets that did not accurately
"external vs internal" expenditures).	represent unit activities.
Change of expenditure definitions for Schedules 13	For consistency, UW's definitions for expenditure
and 15.	categories are now used.
Addition of Schedule 18, Direct Expenditures from	Though not attributable to a specific eGC1, these are
Special State Provisos, Classified as ROF 19s.	restricted funds originating from Washington State that
	are directed towards specific research activities.

Enhancements

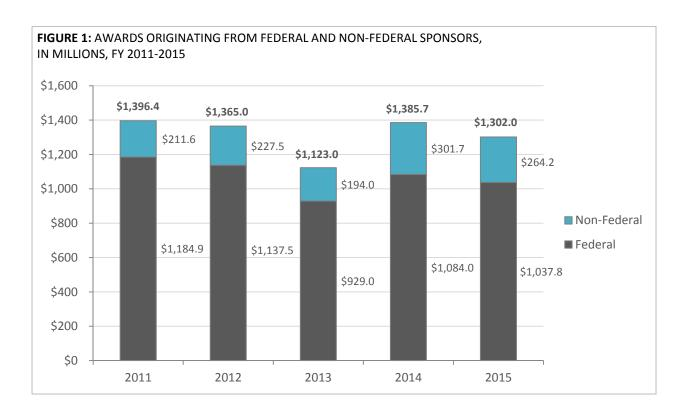
AWARDS

During Fiscal Year 2015, the University requested \$4.326 billion and was awarded \$1.302 billion in grants and contracts.

FY 2015 awards originating from federal sources totaled \$1.038 billion (80% of the \$1.302 billion total) to support research, equipment, fellowships and training, special programs of instruction, and service programs that support our region and the nation.

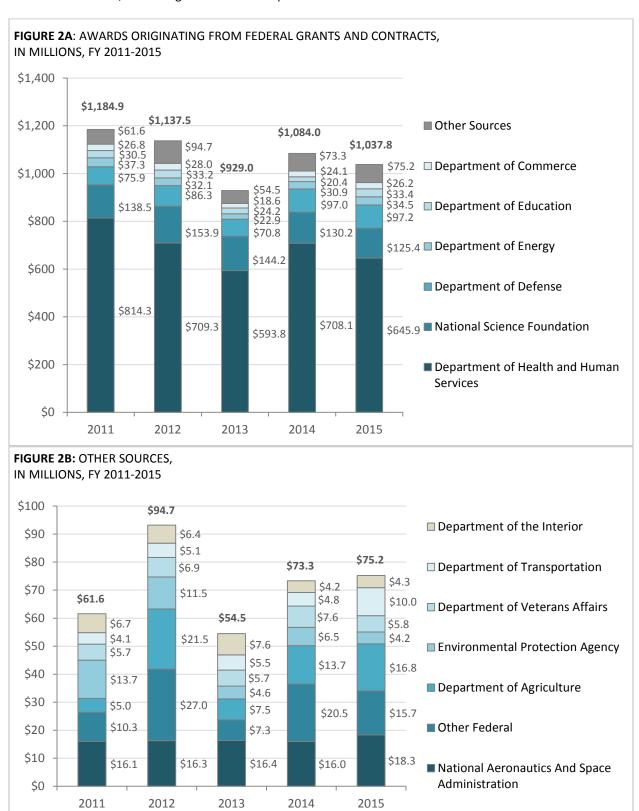
Federal funding appears to be volatile over the last few years. However, most of this volatility can be attributed to ARRA funding and federal sequestration.

In FY 11 and FY 12, the University received \$158M, and \$7M in ARRA funds, respectively. The timing of the federal sequestration caused federal sponsors to delay funding awards until the end of the federal fiscal year 2013, which is the beginning of UW's fiscal year 2014. This artificially decreased award levels in FY 13 and artificially increased award levels in FY14.



AWARDS: FEDERAL SUPPORT

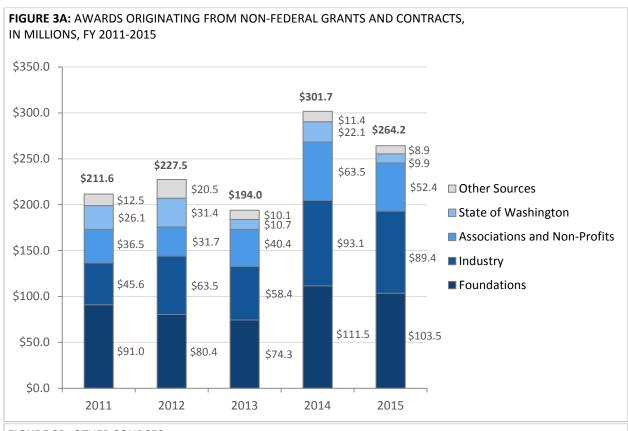
The FY 2015 federal awards total of \$1.038 billion represents 80% of the overall \$1.302 billion. We no longer report Federal student financial aid awards, which originate from the Department of Education.

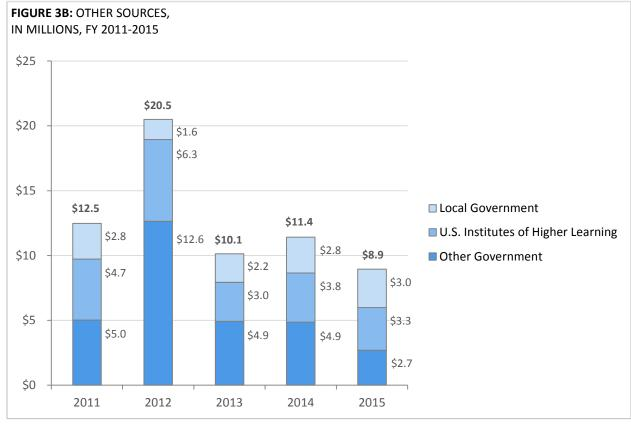


- FY 2011 ARRA awards account for the higher level of funding.
- The timing of the federal sequestration impacted award levels in FY 2013 and FY 2014. Federal sponsors held off funding awards until the end of the federal fiscal year 2013, which is the beginning of UW's fiscal year 2014. This artificially decreased the FY 2013 total and artificially increased the FY 2014 total.

AWARDS: NON-FEDERAL SUPPORT

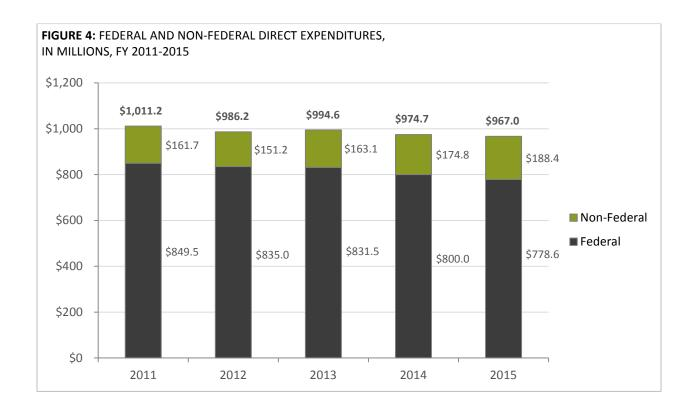
The FY 2015 non-federal awards total of \$264 million represents 20% of the overall \$1.302 billion. While total non-federal support is down from FY 2014, the total awarded continues to be significantly higher than historical funding levels. In addition, State Need Grant awards (student financial aid awards) are no longer reported.





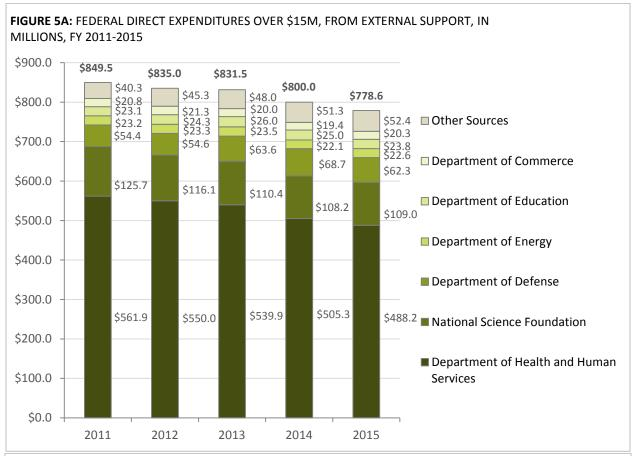
EXPENDITURES

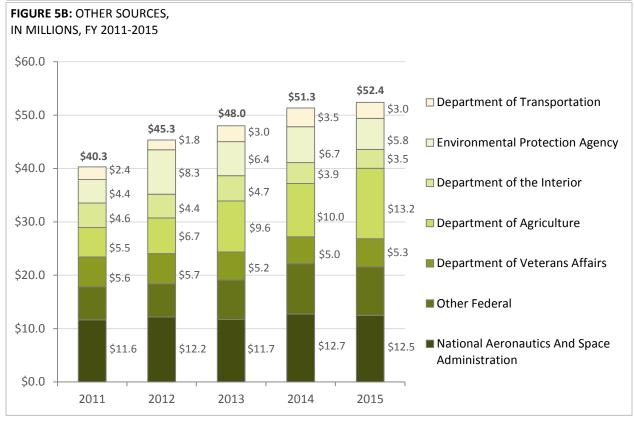
Schedules 5 through 15 delineate expenditures by sources of support, department and college/school, and by program type.



FEDERAL DIRECT EXPENDITURES

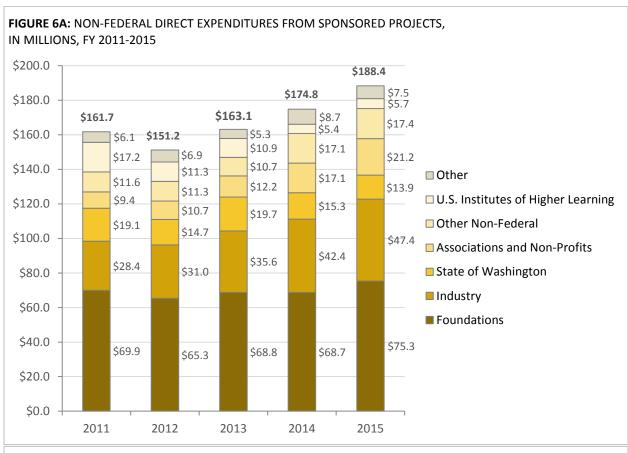
Of the \$967 million in expenditures, \$779 million were federal funds, which represent 80.5% of all grant and contract expenditures.

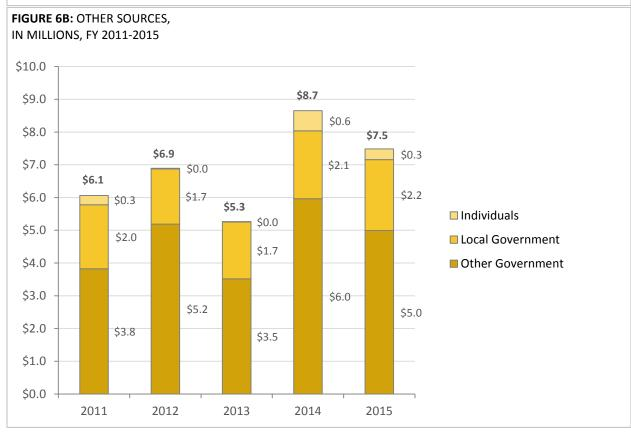




NON-FEDERAL DIRECT EXPENDITURES

Non-federal expenditures increased from \$175 million in FY 2014 to \$188 million in FY 2015 and represented 19.5% of total grant and contract expenditures.





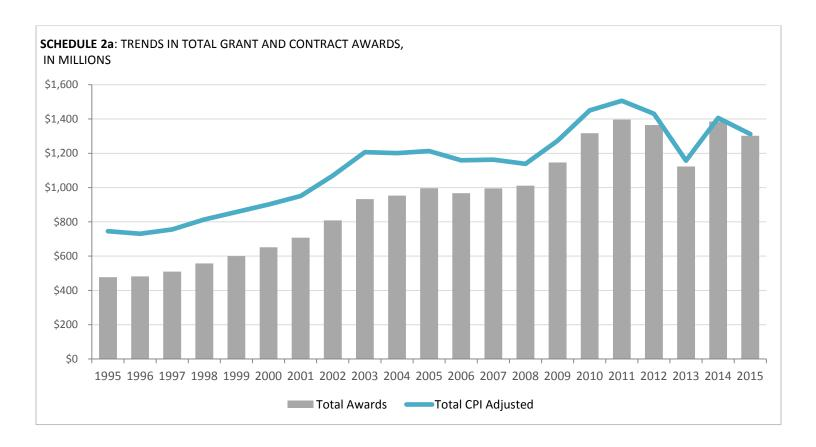
SCHEDULE 1GRANT AND CONTRACT PROPOSALS SUBMITTED, BY ORIGINATING SPONSOR, FY 2013-2015

	FY 2013		F	Y 2014	FY 2015	
	Proposals Submitted	Requested Amount	Proposals Submitted	Requested Amount	Proposals Submitted	Requested Amount
Federal						
Department of Agriculture	40	\$8,430,695	56	\$10,339,037	42	\$8,141,471
Department of Commerce	63	\$12,544,932	101	\$53,621,445	131	\$220,955,692
Department of Defense	249	\$256,578,713	248	\$281,277,572	240	\$212,759,255
Department of Education	44	\$38,210,496	54	\$109,849,464	58	\$60,323,102
Department of Energy	89	\$56,566,504	117	\$206,887,252	104	\$88,380,305
Department of Health and Human Services	1,965	\$2,781,011,743	2,044	\$2,445,485,573	2,079	\$2,504,048,159
Department of the Interior	50	\$7,513,259	45	\$6,392,082	44	\$10,154,040
Department of Transportation	19	\$18,963,555	13	\$23,351,581	15	\$11,974,810
Department of Veterans Affairs	48	\$7,364,861	50	\$4,623,629	47	\$4,534,464
Environmental Protection Agency	18	\$4,877,659	15	\$15,728,295	22	\$16,079,233
National Aeronautics And Space Administration	128	\$38,732,795	132	\$39,402,053	170	\$53,857,097
National Science Foundation	721	\$364,900,285	682	\$381,074,679	755	\$410,838,630
Other Federal	104	\$81,620,090	99	\$56,020,118	113	\$219,087,473
Federal Total	3,538	\$3,677,315,586	3,656	\$3,634,052,781	3,820	\$3,821,133,730
Non-Federal						
Associations and Non-Profits	677	\$260,181,419	707	\$165,039,828	615	\$171,722,851
oundations	494	\$132,320,516	520	\$146,302,118	557	\$200,994,929
ndustry	430	\$67,745,159	498	\$80,858,681	492	\$86,584,289
ocal Government	33	\$2,368,939	41	\$2,713,647	46	\$3,968,321
Other Government	58	\$11,481,503	48	\$5,281,239	53	\$6,851,032
State of Washington	151	\$37,547,027	129	\$18,626,636	111	\$27,645,235
J.S. Institutes of Higher Learning	78	\$27,442,225	80	\$21,011,031	80	\$7,212,802
Non-Federal Total	1,921	\$539,086,788	2,023	\$439,833,179	1,954	\$504,979,460
Grand Total	5,459	\$4,216,402,375	5,679	\$4,073,885,959	5,774	\$4,326,113,190

[•] The "Requested Amount" is the "total requested from all periods" field in the eGC1 for all proposals, with the exception of non-competing proposals.

SCHEDULE 2a

TRENDS IN TOTAL GRANT AND CONTRACT AWARDS, IN MILLIONS, FY 1995-2015



- "Total Awards" describes award amounts in the fiscal year in which award letters were received and processed. "Total CPI Adjusted" indicates award amounts after adjusting for inflation using the average Consumer Price Index (CPI) values for 2015.
- From FY 2010 2011, additional federal funding under ARRA accounts for the higher levels of funding.
- The timing of the federal sequestration impacted award levels in FY 2013 and FY 2014. Federal sponsors delayed funding awards until the end of the federal fiscal year 2013, which is the beginning of UW's fiscal year 2014. This artificially decreased awards in FY 2013 and artificially increased awards in FY 2014.

14 Schedule 2a

SCHEDULE 2b

TOTAL GRANT AND CONTRACT AWARDS, FY 1963-2015

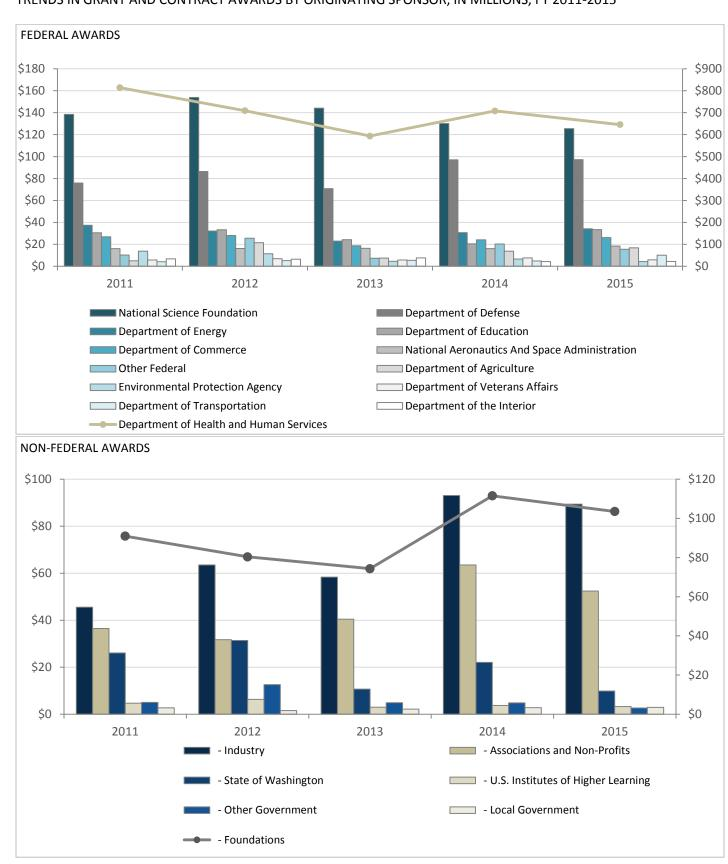
/EAR	TOTAL AWARDS	% INCREASE (DECREASE)
1963	\$24,633,561	
1964	\$27,652,087	12%
1965	\$29,366,197	6%
1966	\$39,375,493	34%
1967	\$44,963,876	14%
1968	\$51,681,410	15%
1969	\$52,316,851	1%
1970	\$57,867,459	11%
1971	\$59,835,393	3%
1972	\$66,132,488	11%
1973	\$73,432,014	11%
1974	\$90,734,969	24%
1975	\$96,464,907	6%
1976	\$97,664,111	1%
1977	\$101,438,647	4%
1978	\$136,899,682	35%
1979	\$132,025,290	-4%
1980	\$165,464,239	25%
1981	\$162,858,259	-2%
1982	\$163,255,490	0%
1983	\$171,276,055	5%
1984	\$203,922,485	19%
1985	\$213,440,477	5%
1986	\$237,150,230	11%
1987	\$252,599,238	7%
1988	\$288,793,323	14%

[•] From 2010 – 2011, additional federal funding under ARRA accounts for the higher levels of funding.

Schedule 2b 15

[■] The timing of the federal sequestration impacted award levels in FY 2013 and FY 2014. Federal sponsors delayed funding awards until the end of the federal fiscal year 2013, which is the beginning of UW's fiscal year 2014. This artificially decreased awards in FY 2013 and artificially increased awards in FY 2014.

SCHEDULE 3aTRENDS IN GRANT AND CONTRACT AWARDS BY ORIGINATING SPONSOR, IN MILLIONS, FY 2011-2015



16 Schedule 3a

SCHEDULE 3b SUMMARY OF SPONSORED PROJECT AWARDS RECEIVED FROM ORIGINATING SPONSOR, BY TYPE, FY 2013-2015

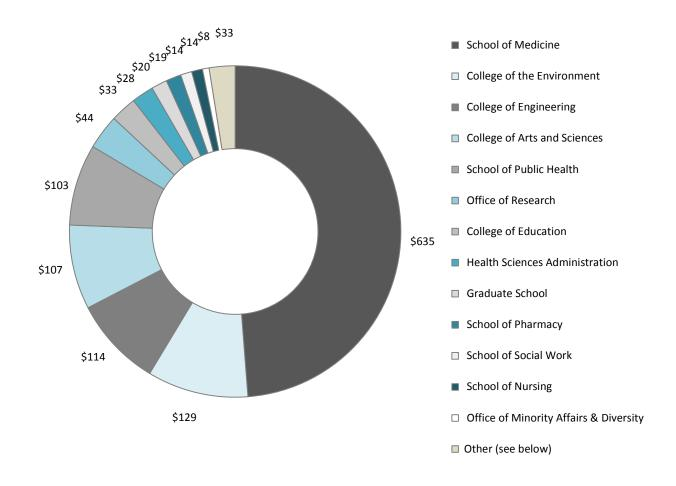
Awards by Originating Funding Source	FY 2013		FY 2014		FY 2015	
	, , 2020					
Federal	Amount Awarded	% of Total	Amount Awarded	% of Total	Amount Awarded	% of Total
Department of Agriculture	\$7,513,460	1%	\$13,691,243	1%	\$16,780,050	1%
Department of Commerce	\$18,630,077	2%	\$24,083,443	2%	\$26,165,213	2%
Department of Defense	\$70,817,234	6%	\$97,008,917	7%	\$97,162,268	7%
Department of Education	\$24,246,496	2%	\$20,401,838	1%	\$33,421,135	3%
Department of Energy Department of Health and Human	\$22,876,747	2%	\$30,856,159	2%	\$34,499,873	3%
Services	\$593,768,265	53%	\$708,138,293	51%	\$645,918,698	50%
Department of the Interior	\$7,602,132	1%	\$4,196,612	0%	\$4,321,221	0%
Department of Transportation	\$5,453,064	0%	\$4,825,543	0%	\$10,033,895	1%
Department of Veterans Affairs	\$5,666,433	1%	\$7,600,591	1%	\$5,832,217	0%
Environmental Protection Agency National Aeronautics And Space	\$4,560,411	0%	\$6,525,720	0%	\$4,204,864	0%
Administration	\$16,374,826	1%	\$16,030,816	1%	\$18,346,012	1%
National Science Foundation	\$144,194,613	13%	\$130,208,689	9%	\$125,426,189	10%
Other Federal	\$7,336,251	1%	\$20,474,911	1%	\$15,710,824	1%
Total Federal	\$929,040,009	83%	\$1,084,042,774	78%	\$1,037,822,460	80%
Non-Federal						
Associations and Non-Profits	\$40,416,968	4%	\$63,546,233	5%	\$52,433,878	4%
Foundations	\$74,319,533	7%	\$111,538,444	8%	\$103,994,673	8%
Industry	\$58,350,814	5%	\$93,105,398	7%	\$88,940,997	7%
Local Government	\$2,204,825	0%	\$2,766,017	0%	\$2,962,631	0%
Other Government	\$4,929,263	0%	\$4,865,606	0%	\$2,691,732	0%
State of Washington	\$10,726,102	1%	\$22,093,521	2%	\$9,873,706	1%
U.S. Institutes of Higher Learning	\$3,005,910	0%	\$3,783,227	0%	\$3,291,561	0%
Total Non-Federal	\$193,953,415	17%	\$301,698,446	22%	\$264,189,179	20%
	44 400 000 000	100.55-1	4. 00	400 5557	44 200 511 527	4/
Grand Total	\$1,122,993,424	100.00%	\$1,385,741,220	100.00%	\$1,302,011,639	100%

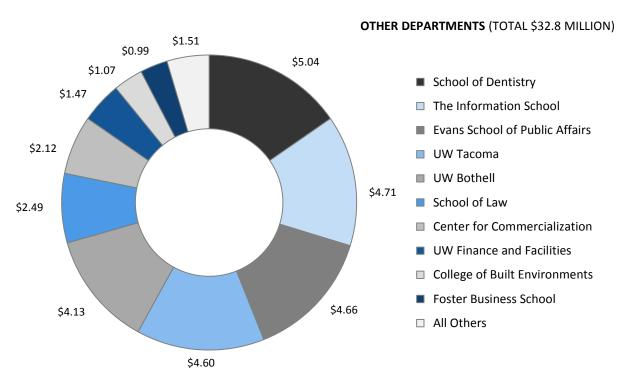
Schedule 3b 17

The timing of the federal sequestration impacted award levels in FY 2013 and FY 2014. Federal sponsors delayed funding awards until the end of the
federal fiscal year 2013, which is the beginning of UW's fiscal year 2014. This artificially decreased awards in FY 2013 and artificially increased awards
in FY 2014.

SCHEDULE 4

GRANT AND CONTRACT AWARDS BY COLLEGE/DEPARTMENT, IN MILLIONS, FY 2015





SCHEDULE 4GRANT AND CONTRACT AWARDS BY COLLEGE/DEPARTMENT, FY 2015

College/Department	Amount	Award Count	% of Tota
COMOTION	\$2,117,099	3	0%
COLLEGE OF ARTS AND SCIENCES			
Anthropology	\$108,436	3	0%
Applied Mathematics	\$1,558,595	14	0%
Art	\$165,812	1	0%
Asian Languages and Literature	\$73,672	2	0%
Astronomy	\$8,205,589	43	19
Biology	\$11,385,772	56	19
Burke Museum	\$48,300	3	09
Center for Humanities	\$750,000	1	0%
Center for Statistics and the Social Sciences	\$1,089,827	7	0%
Center for Studies in Demography and Ecology	\$2,269,920	13	0%
Chemistry	\$28,578,700	85	29
Classics	\$15,000	1	09
Communication	\$343,199	2	09
Comparative Literature	\$190,600	1	09
English	\$40,000	3	09
Geography	\$137,482	1	09
History	\$18,788	2	09
Institute for Learning and Brain Sciences	\$420,931	5	09
Institute for Nuclear Theory	\$3,363,165	6	09
International Studies	\$6,219,234	27	09
Language Learning Center	\$134,704	2	09
Law, Societies, and Justice Program	\$60,000	1	09
Linguistics	\$87,000	3	09
Mathematics	\$3,063,827	24	09
Near Eastern Languages and Civilization	\$4,505	1	09
Physics	\$18,518,656	65	19
Political Science	\$166,835	4	09
Psychology	\$12,020,624	 55	19
Public Performing Arts	\$23,500	2	09
Sociology	\$1,013,098	7	09
Speech and Hearing Sciences	\$5,270,085	19	09
Statistics	\$1,795,810	16	09
Women's Center	\$14,399	1	09
Total	\$107,156,064	476	89
COLLEGE OF BUILT ENVIRONMENTS	7107,130,00 4	470	3,
Architecture	\$601,295	3	09
Dean's Office	\$2,500	1	09
Urban Design and Planning	\$462,619	8	09
Total	\$1,066,414	° 12	0% 0%

COLLEGE OF EDUCATION

College/Department	Amount	Award Count	% of Tota
Coeducational Research	\$2,290,285	9	0%
Department of Education	\$18,103,825	40	1%
Experimental Education Unit	\$12,797,158	14	1%
Total	\$33,191,268	63	3%
COLLEGE OF ENGINEERING			
Aeronautics and Astronautics	\$6,758,918	37	19
Bioengineering (A)	\$12,985,225	37	19
Chemical Engineering	\$11,052,494	38	19
Civil and Environmental Engineering	\$17,106,889	75	19
Computer Science and Engineering	\$30,012,985	95	29
Dean's Office	\$1,531,930	10	0%
Electrical Engineering	\$12,500,739	75	19
Human Centered Design and Engineering	\$1,764,840	12	0%
Industrial Engineering Program	\$1,835,273	11	09
Materials Science and Engineering	\$4,969,883	33	09
Mechanical Engineering	\$12,028,144	80	19
Washington State Transportation Center	\$1,582,915	23	09
Total	\$114,130,235	526	99
COLLEGE OF THE ENVIRONMENT			
Aquatic and Fishery Sciences	\$9,633,308	93	19
Atmospheric Sciences	\$7,377,366	56	19
College of the Environment Initiatives	\$721,128	27	09
Dean of Environment Initiatives	\$389,562	3	09
Earth and Space Sciences	\$9,212,711	57	19
Environmental and Forest Sciences	\$17,308,241	93	19
Friday Harbor Laboratories	\$636,850	6	09
Joint Institute for the Study of the Atmosphere and Ocean	\$18,469,733	65	19
Marine and Environmental Affairs	\$776,663	6	09
Marine Programs Office	\$6,270,794	26	09
Oceanography	\$57,773,069	51	49
Total	\$128,569,425	483	109
DEAN OF LIBRARIES	\$819,600	2	09
EVANS SCHOOL OF PUBLIC AFFAIRS	\$4,663,839	31	0%
FOSTER BUSINESS SCHOOL			
Accounting	\$68,000	1	09
Global Business Center	\$805,445	4	09
Leadership Center	\$114,186	1	09
Total	\$987,631	6	0%
GRADUATE SCHOOL			
Dean's Office	\$375,031	1	09
Fellowships	\$17,934,256	14	19
Molecular and Cellular Biology	\$1,378,596	20	09
Museology	\$140,066	1	0%
Neurobiology and Behavior	\$298,494	2	0%
Total	\$20,126,443	38	29

College/Department	Amount	Award Count	% of Tota
HEALTH SCIENCES ADMINISTRATION			
Alcohol and Drug Abuse Institute	\$4,621,097	19	0%
Center on Human Development and Disability Administration	\$3,356,721	11	0%
Environmental Health and Safety	\$198,408	1	0%
Regional Primate Center	\$19,891,355	22	2%
Total	\$28,067,582	53	2%
OFFICE OF MINORITY AFFAIRS & DIVERSITY			
Office of Minority Affairs & Diversity	\$1,458,516	1	0%
Vice President for Minority Affairs	\$6,936,549	14	19
Total	\$8,395,065	15	19
OFFICE OF RESEARCH			
Applied Physics Laboratory	\$44,017,162	231	3%
Office Of Research	\$16,000	1	0%
Total .	\$44,033,162	232	3%
SCHOOL OF DENTISTRY			
Dean's Office	\$1,567,607	5	09
Dental Clinic	\$12,966	1	09
Endodontics	\$66,666	2	09
Oral Health Sciences	\$1,737,818	11	09
Orthodontics	\$446,576	6	09
Pediatric Dentistry	\$290,202	8	09
Periodontics	\$903,023	6	09
Restorative Dentistry	\$13,000	3	09
rotal	\$5,037,858	42	09
SCHOOL OF LAW	\$2,488,511	9	09
SCHOOL OF MEDICINE	<u>- </u>		
Anesthesiology and Pain Medicine	\$7,370,363	42	19
Biochemistry	\$27,822,633	60	29
Bioengineering (A)	\$12,985,225	37	19
Bioethics and Humanities	\$673,488	10	09
Biological Structure	\$8,243,175	29	19
Biomedical Informatics and Medical Education	\$4,461,912	20	09
Comparative Medicine	\$2,254,229	15	09
Dean's Office (C)	\$50,649,964	35	49
Family Medicine	\$2,869,593	25	09
Genome Sciences	\$48,859,244	101	49
Global Health (B)	\$43,211,338	70	39
Immunology	\$13,374,743	41	19
Laboratory Medicine	\$13,374,743	76	19
Medicine	\$189,324,263	805	159
Microbiology	\$189,324,263	76	29
	\$20,926,374 \$7,875,989	40	19
Neurological Surgery	\$7,875,989 \$12,561,830	63	19
Neurology	\$12,561,830 \$7,507,838	42	19
Obstetrics and Gynecology			19

Schedule 4 21

College/Department	Amount	Award Count	% of Tota
Orthopaedics and Sports Medicine	\$2,151,532	36	0%
Otolaryngology	\$3,860,341	38	0%
Pathology	\$28,324,194	107	2%
Pediatrics	\$18,377,035	84	1%
Pharmacology	\$11,800,209	48	1%
Physiology and Biophysics	\$14,547,840	61	1%
Psychiatry and Behavioral Sciences	\$24,708,922	119	2%
Radiation Oncology	\$553,399	14	0%
Radiology	\$18,027,801	85	1%
Rehabilitation Medicine	\$12,397,749	46	1%
Surgery	\$8,540,314	59	1%
Urology	\$5,082,631	44	0%
Total	\$634,866,288	2,349	49%
SCHOOL OF NURSING			
Biobehavioral Nursing and Health Systems	\$7,726,800	42	1%
Family and Child Nursing	\$3,590,620	22	0%
Psychosocial and Community Health	\$2,516,777	11	0%
Total	\$13,834,197	75	19
SCHOOL OF PHARMACY			
Department of Pharmacy	\$3,513,258	28	0%
Medicinal Chemistry	\$4,448,185	12	0%
Pharmaceutics	\$11,305,893	34	1%
Total	\$19,267,336	74	1%
SCHOOL OF PUBLIC HEALTH			
Biostatistics	\$25,882,913	76	2%
Environmental and Occupational Health Sciences	\$19,218,005	60	1%
Epidemiology	\$14,811,789	58	19
Global Health (B)	\$33,878,961	64	3%
Health Services Main	\$9,491,542	56	19
Total	\$103,283,210	314	8%
SCHOOL OF SOCIAL WORK	\$14,301,679	76	1%
THE INFORMATION SCHOOL	\$4,712,104	22	0%
UNDERGRADUATE ACADEMIC AFFAIRS	\$261,219	3	0%
UW BOTHELL			
Capital and Space Planning	\$553,811	1	0%
UW Bothell	\$3,573,612	29	0%
Total	\$4,127,423	30	0%
UW FINANCE AND FACILITIES	\$1,470,500	1	0%
UW INFORMATION TECHNOLOGY	\$383,411	1	0%
UW STUDENT LIFE	\$24,531	2	0%
UW TACOMA	· ,		
Division of Sciences and Mathematics	\$33,447	1	0%
UW Tacoma	\$4,571,098	42	09
Total	\$4,604,545	43	0%

VICE PRESIDENT FOR DEVELOPMENT	\$25,000	1	0%

\$1,302,011,639

100%

4,981

- (A) These totals are adjusted to reflect agreements between the Deans of the School of Medicine and the College of Engineering for Bioengineering awards.
- (B) These totals are adjusted to reflect agreements between the Deans of the School of Medicine and the School of Public Health for Global Health awards.
- (C) The School of Medicine's Dean's Office awards include \$15 million for the Institute for Health Metrics Evaluation, and \$13 million for the Institute of Translational Health Sciences.

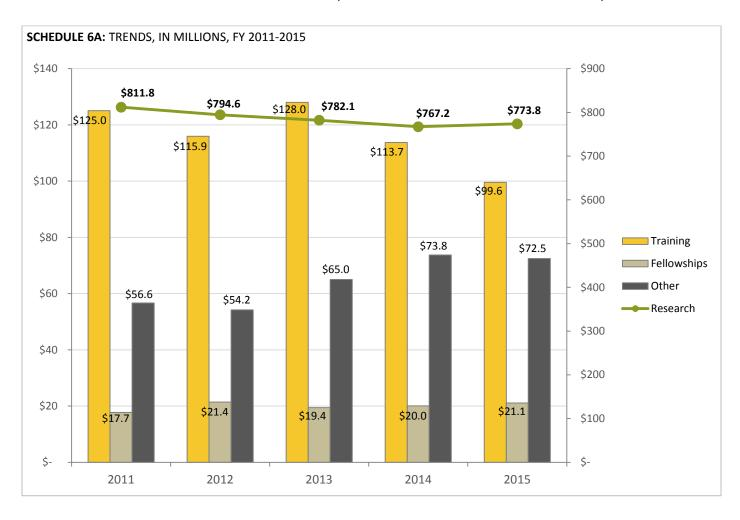
GRAND TOTAL

Schedule 4 23

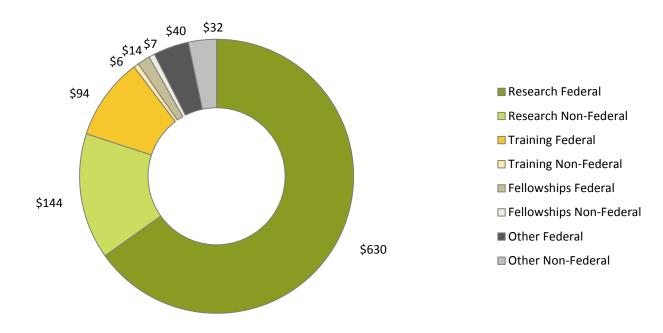
SCHEDULE 5DIRECT EXPENDITURES FROM SPONSORED PROJECTS, INCLUDING RESEARCH, TRAINING, FELLOWSHIPS AND OTHER SPONSORED PROGRAMS, BY SOURCE OF FUNDS, FY 2011-2015

SOURCE OF FUNDS	2011	2012	2013	2014	2015
Federal					
Department of Agriculture	\$5,515,178	\$6,675,501	\$9,574,523	\$ 9,959,957	\$13,200,328
Department of Commerce	\$20,755,219	\$21,275,677	\$19,955,982	\$19,392,176	\$20,262,319
Department of Defense	\$54,445,459	\$54,645,269	\$63,602,103	\$68,705,325	\$62,272,449
Department of Education	\$23,149,935	\$24,326,137	\$26,030,286	\$25,023,578	\$23,823,101
Department of Energy	\$23,249,294	\$23,299,875	\$23,545,931	\$22,071,709	\$22,648,915
Department of Health and Human Services	\$561,930,347	\$549,961,381	\$539,899,390	\$505,290,610	\$488,173,552
Department of the Interior	\$4,578,097	\$4,431,493	\$4,728,273	\$3,945,615	\$3,534,397
Department of Transportation	\$2,390,894	\$1,824,550	\$2,967,953	\$3,522,886	\$3,011,352
Department of Veterans Affairs	\$5,620,681	\$5,657,648	\$5,242,953	\$5,049,050	\$5,280,025
Environmental Protection Agency	\$4,396,626	\$8,347,593	\$6,396,094	\$6,696,481	\$5,799,748
National Aeronautics And Space Administration	\$11,640,035	\$12,199,969	\$11,698,543	\$12,728,415	\$12,486,776
National Science Foundation	\$125,688,759	\$116,139,409	\$110,408,385	\$108,165,439	\$109,031,775
Other Federal	\$6,174,621	\$6,209,965	\$7,411,132	\$9,436,596	\$9,078,777
Federal Total	\$849,535,145	\$834,994,468	\$831,461,548	\$799,987,837	\$778,603,514
Non-Federal					
Associations and Non-Profits	\$9,414,717	\$10,681,747	\$12,163,212	\$17,147,892	\$21,183,113
Foundations	\$69,949,535	\$65,316,316	\$68,777,593	\$68,745,677	\$75,302,280
Individuals	\$284,703	\$21,462	\$11,811	\$613,469	\$324,571
Industry	\$28,415,134	\$30,983,879	\$35,560,051	\$42,447,116	\$47,417,002
Local Government	\$1,956,290	\$1,686,217	\$1,736,434	\$2,071,553	\$2,165,073
Other Government	\$3,822,335	\$5,187,003	\$3,517,222	\$5,965,811	\$4,993,497
Other Non-Federal	\$11,566,648	\$11,314,265	\$10,738,713	\$17,063,242	\$17,386,553
State of Washington	\$19,123,073	\$14,704,817	\$19,655,413	\$15,278,213	\$13,881,485
U.S. Institutes of Higher Learning	\$17,166,180	\$11,267,757	\$10,944,892	\$5,426,552	\$5,713,602
Non-Federal Total	\$161,698,616	\$151,163,463	\$163,105,342	\$174,759,524	\$188,367,175
GRAND TOTAL	\$1,011,233,762	\$986,157,931	\$994,566,890	\$974,747,361	\$966,970,690

SCHEDULE 6DIRECT EXPENDITURES FROM SPONSORED PROJECTS, BY TYPE OF PROGRAM AND SUPPORT TYPE, FY 2015



SCHEDULE 6B: BY TYPE OF PROGRAM AND SUPPORT TYPE, IN MILLIONS, FY 2015



Schedule 6 25

SCHEDULE 6DIRECT EXPENDITURES FROM SPONSORED PROJECTS, BY TYPE OF PROGRAM AND SUPPORT TYPE, FY 2015

Source of Funds	Research	Training	Fellowships (A)	Other (B)	Total	% o [.] Tota
FEDERAL						
Department of Agriculture	\$12,901,477	\$102,306	\$107,085	\$89,461	\$13,200,328	1.37%
Department of Commerce	\$19,984,955	\$65,972	\$183,411	\$27,981	\$20,262,319	2.10%
Department of Defense	\$60,152,678	\$856,158		\$1,263,613	\$62,272,449	6.44%
Department of Education	\$6,693,169	\$11,234,096	\$2,420,742	\$3,475,093	\$23,823,101	2.46%
Department of Energy	\$22,005,703		\$185,441	\$457,772	\$22,648,915	2.34%
Department of Health and Human Services	\$384,463,362	\$78,599,589	\$1,666,973	\$23,443,628	\$488,173,552	50.48%
Department of the Interior	\$2,539,410		\$129,579	\$865,407	\$3,534,397	0.37%
Department of Transportation	\$2,823,855		\$3,781	\$183,717	\$3,011,352	0.31%
Department of Veterans Affairs	\$498,152	\$128,645		\$4,653,227	\$5,280,025	0.55%
Environmental Protection Agency National Aeronautics And Space	\$5,551,412	\$1,693	\$76,472	\$170,171	\$5,799,748	0.60%
Administration	\$11,377,470	\$489,175	\$475,090	\$145,041	\$12,486,776	1.29%
National Science Foundation	\$95,744,005	\$1,335,148	\$8,970,374	\$2,982,248	\$109,031,775	11.28%
Other Federal	\$5,266,837	\$883,005	\$219,631	\$2,709,304	\$9,078,777	0.94%
Federal Total	\$630,002,485	\$93,695,789	\$14,438,578	\$40,466,662	\$778,603,514	80.52%
NON-FEDERAL						
Associations and Non-Profits	\$17,004,526	\$164,547	\$1,912,580	\$2,101,459	\$21,183,113	2.19%
Foundations	\$66,819,039	\$1,914,912	\$2,953,851	\$3,614,478	\$75,302,280	7.79%
Individuals	\$24,602			\$299,969	\$324,571	0.03%
Industry	\$38,860,781	\$198,130	\$1,027,647	\$7,330,445	\$47,417,002	4.90%
Local Government	\$1,419,916	\$407,322	\$146,537	\$191,298	\$2,165,073	0.22%
Other Government	\$4,048,536	\$195,123	\$121,120	\$628,717	\$4,993,497	0.52%
Other Non-Federal	\$2,920,756	\$1,920,809	\$317,718	\$12,227,270	\$17,386,553	1.80%
State of Washington	\$7,854,652	\$821,835	\$63,344	\$5,141,654	\$13,881,485	1.44%
U.S. Institutes of Higher Learning	\$4,822,689	\$272,010	\$137,906	\$480,996	\$5,713,602	0.59%
Non-Federal Total	\$143,775,497	\$5,894,688	\$6,680,703	\$32,016,287	\$188,367,175	19.48%
GRAND TOTAL	\$773,777,982	\$99,590,477	\$21,119,282	\$72,482,949	\$966,970,690	100.00%

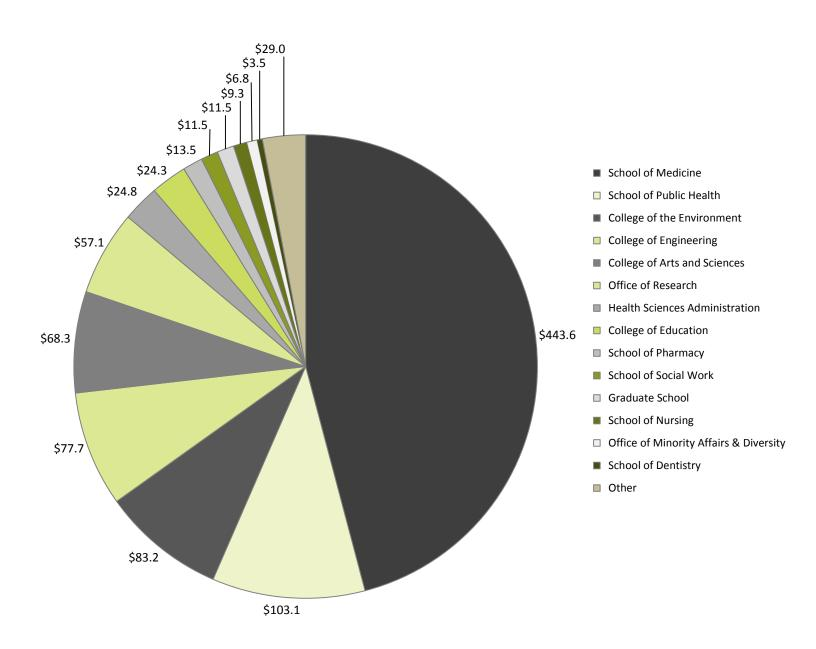
⁽A) Does not include fellowships awarded directly to students by sponsoring agencies.

⁽B) Includes program types 07 (sponsored equipment), 08 (misc sponsored programs), 09 (other sponsored activities), 33 (capital projects), and 99 (unspecified)

SCHEDUL Schedules 7, 8, and 9 have been eliminated	E ADJUSTMENTS ted. See "Enhancement details.	s to the Annual Report" for

SCHEDULE 10

DIRECT EXPENDITURES FROM SPONSORED PROJECTS, BY COLLEGE/DEPARTMENT, IN MILLIONS, FY 2015



SCHEDULE 10

DIRECT EXPENDITURES FROM SPONSORED PROJECTS, BY SOURCE OF SUPPORT AND BY COLLEGE/DEPARTMENT, IN MILLIONS, FY 2015

College and Department	Department of Education	Department of Defense	Department of Energy	Department of Health and Human Services	National Science Foundation	Other Federal	Non-Federal	To
OMOTION			11,068		1,112		76,549	88,72
COLLEGE OF ARTS AND SCIENCES								
Anthropology					52,212		141,477	193,68
Applied Mathematics		130,090	(53)	4,091	652,806	116,480	196,467	1,099,88
Art		,	. ,	71,238	,	,	,	71,23
Asian Languages and Literature						21,384		21,38
Astronomy			17,016		1,279,378	2,676,717	1,886,799	5,859,91
Biology		515,659		1,606,910	1,616,954	294,982	1,847,535	5,882,03
Burke Museum					55,335	186,174	254,467	495,97
Center for Statistics and the Social Sciences		47,832		681,014	21,203	20,832	49,141	820,02
Center for Studies in Demography and		47,032						
Ecology		4 4 4 2 2 7 2	044.400	1,975,924	68,087	12,546	21,664	2,078,22
Chemistry		1,142,372	811,190	7,177,668	5,088,631	7,895	1,298,640	15,526,39
Communication					113,995			113,99
Economics	47.040				31,793			31,79
English	17,812				226 400			17,81
Geography					236,488	12.454	2.000	236,48
History						43,161	3,609	46,77
Institute for Learning and Brain Sciences			4 005 740	100,334	2,246,374		161,034	2,507,74
Institute for Nuclear Theory	2 446 640		1,895,719		203,727	405.207	000 272	2,099,44
International Studies	3,416,610	70.520			541	405,397	900,273	4,722,82
Language Learning Center		70,539			F26		17,469	88,00
Law, Societies, and Justice Program Linguistics				22 540	536		15,000	15,53
		71 240		32,548	103,924		7,364	143,83
Mathematics		71,348			1,388,517		94,748	1,554,61
Philosophy	11 642	F10 703	7 260 451	702 549	75,009	274.740	(147.527)	75,00
Physics	11,642	519,792	7,369,451	793,548	3,608,624	374,740	(147,527)	12,530,27
Political Science		112.004		4.667.764	177,602	62,895	44,876	285,37
Psychology		113,084		4,667,761	356,418	424,765	982,170	6,544,19
Public Performing Arts					10 402	13,261	13,500	26,76
Sociology		154.264		2 057 127	19,482	44,252	322,463	386,19
Speech and Hearing Sciences		154,264 360,657		3,057,137 724,110	428,228	38,508	(62,438)	3,187,47
Statistics Women's Center		300,037		/24,110	440,448	4,682	59,107 15,569	1,576,78
	2 446 064	2 125 625	10 002 224	20 902 294	17 925 962	4 749 660		15,56
Total	3,446,064	3,125,635	10,093,324	20,892,284	17,825,862	4,748,669	8,123,410	68,255,24
COLLEGE OF BUILT ENVIRONMENTS								
Dean's Office							354,109	354,10
Architecture					97,132		311,029	408,16
Construction Management					120,015			120,01
Landscape Architecture						4,821		4,82

College and Department	Department of Education	Department of Defense	Department of Energy	Department of Health and Human Services	National Science Foundation	Other Federal	Non-Federal	Tota
Urban Design and Planning					23,671	133,900	45,844	203,415
Total					240,817	138,721	710,983	1,090,521
COLLEGE OF EDUCATION								
Coeducational Research	109,946	2,509			1,497,576		1,061,401	2,671,433
Department of Education	5,737,116			805,487	536,507	36,534	4,412,349	11,527,994
Experimental Education Unit	1,911,654			7,993,757		102,306	57,882	10,065,600
Total	7,758,717	2,509		8,799,244	2,034,084	138,840	5,531,633	24,265,026
COLLEGE OF ENGINEERING								
Dean's Office	36,750		204,588	275,723	988,872		903,385	2,409,317
Aeronautics and Astronautics		1,647,955	2,236,352		214,646	511,716	237,742	4,848,411
Bioengineering (A)		2,601,399		4,773,513	251,014	10,425	926,905	8,563,257
Chemical Engineering	133,885	815,471	1,833,796	730,821	1,246,391	247,282	497,613	5,505,259
Civil and Environmental Engineering	,	410,393	1,070,089	10,034	1,471,553	3,551,695	1,586,789	8,100,553
Computer Science and Engineering		5,729,574	244,889	499,808	8,856,527	212,121	5,290,907	20,833,826
Electrical Engineering		2,379,409	867,564	755,883	5,866,604	823,148	1,863,029	12,555,638
Human Centered Design and Engineering		306,209	52,804	436,157	890,308		175,257	1,860,734
Industrial Engineering Program		76,524			344,742	174,297	611,225	1,206,788
Materials Science and Engineering		943,028	435,400	759,746	842,249	180,922	413,769	3,575,114
Mechanical Engineering Washington State Transportation	240,348	467,409	685,288	866,317	1,290,481	714,357	3,167,563	7,431,764
Center				261,804		74,109	490,373	826,287
Total	410,983	15,377,372	7,630,771	9,369,806	22,263,387	6,500,073	16,164,556	77,716,947
COLLEGE OF THE ENVIRONMENT								
Dean's Office							2,877	2,877
Aquatic and Fishery Sciences		333,033	1,441,438		846,622	3,446,751	3,087,466	9,155,310
Atmospheric Sciences		236,932	688,053		2,686,179	1,643,383	363,310	5,617,858
College of the Environment Initiatives						667,595	183,755	851,350
Dean of Environment Initiatives						300,610	497,818	798,428
Earth and Space Sciences		90,043	265,817		1,705,287	2,569,845	792,546	5,423,537
Environmental and Forest Sciences	18,361	364,873	142,285	5,942	218,891	11,920,933	1,146,853	13,818,139
Friday Harbor Laboratories			17,584		213,801	86,178	130,824	448,387
Joint Institute for the Study of the Atmosphere and Ocean		2,513	28,366		337,936	13,061,601	584,062	14,014,479
Marine and Environmental Affairs					826,817	88,552	195,027	1,110,396
Marine Programs Office					2,373	2,134,722	478,308	2,615,403
Oceanography		1,539,966	312,722		23,082,243	806,995	3,594,520	29,336,446
Total	18,361	2,567,360	2,896,264	5,942	29,920,149	36,727,167	11,057,366	83,192,610
DEAN OF LIBRARIES	135,359			1,419,878		50,463	3,367,316	4,973,016
	,			, , , -				
EDUCATIONAL OUTREACH							258,508	258,508
EVANS SCHOOL OF PUBLIC AFFAIRS		185,606		86,334	497,921	558,893	1,805,931	3,134,684

College and Department	Department of Education	Department of Defense	Department of Energy	Department of Health and Human Services	National Science Foundation	Other Federal	Non-Federal	Tot
FOSTER BUSINESS SCHOOL								
Accounting Center for Innovation and							68,050	68,050
Entrepreneurship							15,705	15,705
Finance and Business Economics							0	(
Global Business Center	192,448						338,672	531,120
Leadership Center		50,473				103,818	87,265	241,55
Management and Organization							5,692	5,692
Total	192,448	50,473				103,818	515,385	862,124
GRADUATE SCHOOL								
Dean's Office				271,951				271,95
Fellowships	85,433		176,880		8,962,341		227,760	9,452,41
Graduate Opportunities and Minority Achievement Program							750	75
Graduate School Fund for Excellence and Innovation Operations							7,707	7,70
Molecular and Cellular Biology				976,816			308,731	1,285,546
Museology					42,672	26,050		68,72
Neurobiology and Behavior							370,732	370,73
Total	85,433		176,880	1,248,767	9,005,013	26,050	915,680	11,457,822
HEALTH SCIENCES ADMINISTRATION								
Alcohol and Drug Abuse Institute Center on Human Development and				4,078,088		49,986	989,390	5,117,46
Disability Administration	1,121,520			2,436,512			40,567	3,598,598
Environmental Health and Safety							26,157	26,15
Regional Primate Center				15,840,732			188,052	16,028,78
Total	1,121,520			22,355,332		49,986	1,244,166	24,771,00
OFFICE OF MINORITY AFFAIRS & DIVERSITY								
Office of Minority Affairs & Diversity					457,967			457,967
Vice President for Minority Affairs	5,710,358	10,000		176,549	285,391		182,933	6,365,23
Total	5,710,358	10,000		176,549	743,358		182,933	6,823,19
OFFICE OF DESCAPELL								
OFFICE OF RESEARCH Applied Physics Laboratory		23,329,873	421,475	2,151,304	20,478,374	7,557,252	3,128,353	57,066,63
Office Of Research		23,323,673	3,805	2,131,304	20,476,374	7,337,232	3,128,333	3,80
Total		23,329,873	425,280	2,151,304	20,478,374	7,557,252	3,128,353	57,070,436
			,		20,000,000	1,001,100	2,220,000	01,010,10
OFFICE OF THE PROVOST								
Office of Global Affairs							55,508	55,50
Office of the Provost							33,236	33,23
Total							88,744	88,74
SCHOOL OF DENTISTRY								
Dean's Office				1,169,367				1,169,36
Dental Clinic				12,966				12,96
Endodontics							29,424	29,424

Schedule 10 31

College and Department	Department of Education	Department of Defense	Department of Energy	Department of Health and Human Services	National Science Foundation	Other Federal	Non-Federal	Total
Oral and Maxillofacial Surgery/ Oral Pathology				6,662				6,662
Oral Health Sciences				449,487			180,725	630,212
Oral Medicine				3,133				3,133
Orthodontics				301,888				301,888
Pediatric Dentistry				395,199			87,402	482,601
Periodontics				710,456			30,991	741,447
Restorative Dentistry				87,416			20,300	107,716
Total				3,136,573			348,842	3,485,415
				, , ,			,	• •
SCHOOL OF LAW				236,271		2,741,484	94,340	3,072,095
SCHOOL OF MEDICINE								
Dean's Office (C)				11,047,420			31,029,690	42,077,109
Anesthesiology and Pain Medicine		(3,205)		4,605,414		72,340	1,114,020	5,788,569
Biochemistry		2,657,738	424	6,747,518	684,773	10,803	2,731,074	12,832,330
Bioengineering (A)		2,601,399		4,773,513	251,014	10,425	926,905	8,563,257
Bioethics and Humanities				999,001			12,756	1,011,757
Biological Structure		41,678		4,478,297	168,063		588,995	5,277,033
Biomedical Informatics and Medical Education				1,839,838		31,139	275,100	2,146,076
Comparative Medicine			47,612	2,103,585		62,647	34,219	2,248,064
Family Medicine		30,000		1,813,939			584,315	2,428,254
Genome Sciences		465,071	194,367	31,902,745	510,771	48,970	4,352,427	37,474,350
Global Health (B)		681,738		37,617,842		675,618	4,698,389	43,673,587
Immunology				10,658,657			881,070	11,539,727
Laboratory Medicine		109,586		8,088,556			2,743,959	10,942,102
Medicine		3,650,304		77,098,465	215,092	1,014,776	27,907,510	109,886,148
Microbiology		227,244	596,442	13,986,434	196,219		1,413,819	16,420,159
Neurological Surgery		1,330,245		2,286,087	159,430		2,400,794	6,176,556
Neurology		82,584		5,407,696		458,023	685,149	6,633,452
Obstetrics and Gynecology		289,748		2,711,190		118,827	2,058,609	5,178,374
Ophthalmology				3,092,903	24,661	187,100	211,649	3,516,315
Orthopaedics and Sports Medicine		206,565		1,133,514		4,371	400,038	1,744,489
Otolaryngology		20,545		2,344,084		72,763	602,453	3,039,845
Pathology		243,453		14,290,247	57,766	84,096	2,695,513	17,371,076
Pediatrics		77,689		8,851,933	- /	12,909	7,706,353	16,648,883
Pharmacology		- ,		6,081,324	153,193	-,	669,898	6,904,414
Physiology and Biophysics		265,746		7,910,580	234,467	141,764	712,152	9,264,710
Psychiatry and Behavioral Sciences	292,398	865,061		13,799,031	23.,707	582,394	3,377,984	18,916,868
Radiation Oncology	_5_,550	235,002	190,986	752,571		,	142,713	1,086,270
Radiology		5,405	127,157	9,717,376	176,277	449,497	2,064,356	12,540,069
Rehabilitation Medicine	2,822,628	588,746	127,137	3,602,184	82,222	14,285	3,707,600	10,817,665
Surgery	180,026	1,293,894		2,612,473		1,518,341	1,904,062	7,508,796
Urology		344,962		2,055,257		876	1,514,196	3,915,292

Calling and December 1	Department of	Department of	Department of	Department of Health and	National Science	Other Federal	Non Fodous	T -4-1
College and Department	Education	Defense	Energy	Human Services	Foundation	Other Federal	Non-Federal	Total
SCHOOL OF NURSING								
Dean's Office	10,939			(12,996)				(2,058)
Biobehavioral Nursing and Health Systems		20,989		5,061,628	6,240	77,353	659,654	5,825,863
Family and Child Nursing				1,176,671			546,980	1,723,651
Psychosocial and Community Health				1,101,775		18,651	624,475	1,744,901
Total	10,939	20,989		7,327,078	6,240	96,004	1,831,109	9,292,357
SCHOOL OF PHARMACY								
Department of Pharmacy		26,415		2,151,622	4,696		991,839	3,174,571
Medicinal Chemistry				2,011,033	83,251		453,255	2,547,539
Pharmaceutics				5,358,990		35,318	2,343,382	7,737,690
Total		26,415		9,521,645	87,947	35,318	3,788,475	13,459,800
SCHOOL OF PUBLIC HEALTH								
Dean's Office							540	540
Biostatistics		281,602		23,589,049	169,070	330,066	1,488,350	25,858,137
Environmental and Occupational Health Sciences				10,916,049	331,337	3,931,034	1,263,678	16,442,098
Epidemiology				11,647,981	331,337	183,758	863,177	12,694,915
Global Health (B)		681,738		34,186,764		675,618	4,679,856	40,223,976
Health Services Main		,		6,906,434	675	248,650	683,008	7,838,767
Total		963,340		87,246,276	501,082	5,369,125	8,978,609	103,058,434
		300,010		07/2:10/270	001,001	5,555,115	0,570,005	100,000,101
SCHOOL OF SOCIAL WORK	121,430	286,661		8,402,895	13,040	359,415	2,352,678	11,536,119
THE INFORMATION SCHOOL		11,380	9,301	197,147	948,575	618,547	1,061,033	2,845,983
UNDERGRADUATE ACADEMIC AFFAIRS						188,213	417,064	605,277
UW BOTHELL								
Capital and Space Planning							561,707	561,707
UW Bothell	657,036	184,460	13,678	56,387	855,494	12,464	3,850,730	5,630,249
Total	657,036	184,460	13,678	56,387	855,494	12,464	4,412,437	6,191,956
LINA FINIANCE AND FACILITIES								
UW FINANCE AND FACILITIES Capital Projects			197,860	000 003		653	260 449	1 567 043
, ,				999,082			369,448	1,567,042
Total			197,860	999,082		653	369,448	1,567,042
UW INFORMATION TECHNOLOGY								
Accessible Technology					72,276			72,276
Network Planning Deployment and Operations					20,177			20,177
Student Program							548,618	548,618
Total					92,452		548,618	641,070

College and Department	Department of Education	Department of Defense	Department of Energy	Department of Health and Human Services	National Science Foundation	Other Federal	Non-Federal	Total
UW STUDENT LIFE								
Counseling Center				25,098		11,375		36,474
No Department (Student Financial Aid)	1,744							1,744
Total	1,744			25,098		11,375		38,218
UW TACOMA								
Division of Sciences and Mathematics						183	19,125	19,308
UW Tacoma	857,658	54,178	37,502	109,988	602,919	1,049,041	798,734	3,510,021
Total	857,658	54,178	37,502	109,988	602,919	1,049,225	817,859	3,529,328
VICE PRESIDENT FOR DEVELOPMENT							27,382	27,382
GRAND TOTAL	23,823,101	62,272,449	22,648,915	488,173,552	109,031,775	72,653,723	188,367,175	966,970,690

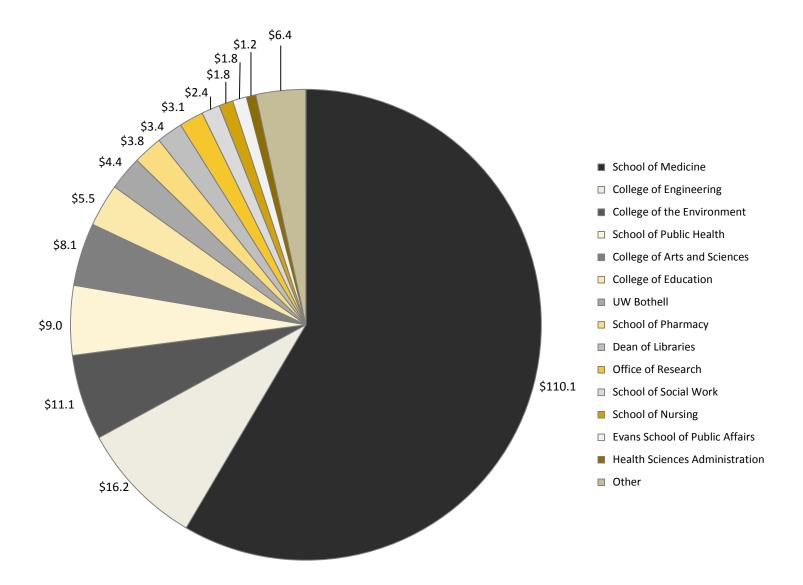
⁽A) Expenditures for Bioengineering are shared equally between the College of Engineering and the School of Medicine.

⁽B) Some of the expenditures for Global Health are shared equally between the School of Medicine and the School of Public Health.

⁽C) The School of Medicine's Dean's Office expenditures include \$31M for the Institute for Health Metrics Evaluation, and \$9M for the Institute of Translational Health Services.

SCHEDULE 11

DIRECT EXPENDITURES FROM NON-FEDERAL SUPPORT, BY SOURCE OF SUPPORT AND BY COLLEGE/DEPARTMENT, IN MILLIONS, FY 2015



Schedule 11 35

SCHEDULE 11

DIRECT EXPENDITURES FROM NON-FEDERAL SUPPORT, BY SOURCE OF SUPPORT AND BY COLLEGE/DEPARTMENT, IN MILLIONS, FY 2015

College and Department	Associations and Non-Profits	Foundations	Individuals	Industry	Local Government	Other Government	Other Non- Federal	State of Washington	U.S. Institutes of Higher Learning	Total
COMOTION								76,549		76,549
COLLEGE OF ARTS AND SCIENCES										
Anthropology	28,781	112,696								141,477
Applied Mathematics	58,823	55,237					39,207		43,200	196,467
Astronomy	1,604,812	129,718		152,268						1,886,799
Biology	158,798	607,413		336,502	9,158	503,516	1	192,489	39,658	1,847,535
Burke Museum		198,174						56,293		254,467
Center for Statistics and the Social Sciences		49,368					(227)			49,141
Center for Studies in Demography and Ecology	21,664									21,664
Chemistry	308,680	554,549		357,696			68,324	9,392		1,298,640
History						3,609				3,609
Institute for Learning and Brain Sciences	(1,600)	162,635								161,034
International Studies		575,082		47,478		268,713			9,000	900,273
Language Learning Center				17,469						17,469
Law, Societies, and Justice Program		15,000								15,000
Linguistics				7,364						7,364
Mathematics		94,748								94,748
Philosophy		1								1
Physics	10,999	23,675		150,571			(332,771)			(147,527)
Political Science		44,876								44,876
Psychology	4,438	600,414		47,413		12,699		194,374	122,832	982,170
Public Performing Arts					13,500					13,500
Sociology	36,116	84,575				201,772				322,463
Speech and Hearing Sciences	5,000	(98,373)		8,150		22,786				(62,438)
Statistics		3,699		11,102			44,306			59,107
Women's Center					15,569					15,569
Total	2,236,510	3,213,487		1,136,013	38,227	1,013,095	(181,160)	452,548	214,690	8,123,410
COLLEGE OF BUILT ENVIRONMENTS										
Dean's Office		4,852						349,258		354,109
Architecture	67,563	,					224,671	.,	18,795	311,029
Urban Design and Planning	(2,879)	30,670		5	49		·		18,000	45,844
Total	64,683	35,521		5	49		224,671	349,258	36,795	710,983

College and Department	Associations and Non-Profits	Foundations	Individuals	Industry	Local Government	Other Government	Other Non- Federal	State of Washington	U.S. Institutes of Higher Learning	Total
COLLEGE OF EDUCATION										
Coeducational Research	13,678	1,012,025		14,288				21,410		1,061,401
Department of Education	1,038,587	2,672,094		15,151	33,504			541,660	111,352	4,412,349
Experimental Education Unit		57,882								57,882
Total	1,052,266	3,742,002		29,440	33,504			563,070	111,352	5,531,633
COLLEGE OF ENGINEERING										
Dean's Office		845,618		57,767						903,385
Aeronautics and Astronautics		0.0,010		234,982					2,760	237,742
Bioengineering (A)	135,329	346,777		262,238		61,869	15,241	105,452	,	926,905
Chemical Engineering	8,902	201,709		287,001						497,613
Civil and Environmental Engineering	110,549	28,955		437,363	212,677	122,889	16,380	595,687	62,289	1,586,789
Computer Science and Engineering	45,737	3,035,964		1,793,733			76,518	40,711	298,245	5,290,907
Electrical Engineering	2,816	121,704		512,339	25,478	482,076			718,617	1,863,029
Human Centered Design and Engineering	10,086	156,249		7,922					1,000	175,257
Industrial Engineering Program		32,771		524,737			36,022		17,695	611,225
Materials Science and Engineering	17,590	8,180		146,097		9,550	91,901	140,451	-	413,769
Mechanical Engineering	157,249	573,091		2,062,500		(13,511)	70,802	317,431		3,167,563
Washington State Transportation Center				59,168			-	428,944	2,261	490,373
Total	488,258	5,351,018		6,385,846	238,155	662,873	306,864	1,628,676	1,102,867	16,164,556
COLLEGE OF THE ENVIRONMENT										
Dean's Office	2,877									2,877
Aquatic and Fishery Sciences	913,710	949,560		92,854	187,309	495,229	33,430	263,478	151,897	3,087,466
Atmospheric Sciences	48,000			183,127	51,751	18,886	1,598	59,948		363,310
College of the Environment Initiatives	32,762	90,951		8,919	27,574		11,550	12,000		183,755
Dean of Environment Initiatives		497,818								497,818
Earth and Space Sciences	38,639	687,585		56,833	8,407	1,082				792,546
Environmental and Forest Sciences	131,471	137,872		398,476	139,611	137,254		202,169		1,146,853
Friday Harbor Laboratories	19,551	74,898					4,038	32,338		130,824
Joint Institute for the Study of the Atmosphere and Ocean	430,218	139,608						14,236		584,062
Marine and Environmental Affairs		127,773		46,154					21,099	195,027
Marine Programs Office	46,706	37,974		5,270		24,245		364,112		478,308
Oceanography	86,914	1,036,982		1,867,020	31,111	164,691			407,801	3,594,520
Total	1,750,849	3,781,020		2,658,652	445,764	841,387	50,616	948,281	580,798	11,057,366
DEAN OF LIBRARIES	48,208	85,002				1,500		3,232,605		3,367,316
EDUCATIONAL OUTREACH	258,508									258,508

Schedule 11 37

College and Department	Associations and Non-Profits	Foundations	Individuals	Industry	Local Government	Other Government	Other Non- Federal	State of Washington	J.S. Institutes of Higher Learning	Total
EVANS SCHOOL OF PUBLIC AFFAIRS	105,381	1,254,120		201,015	21,043	1,116		8,904	214,351	1,805,931
FOSTER BUSINESS SCHOOL										
Accounting	36,378	31,672								68,050
Center for Innovation and Entrepreneurship		15,705								15,705
Finance and Business Economics		0								0
Global Business Center		319,211						19,461		338,672
Leadership Center	87,265									87,265
Management and Organization									5,692	5,692
Total	123,643	366,588						19,461	5,692	515,385
GRADUATE SCHOOL										
Fellowships	189,465	38,295								227,760
Graduate Opportunities and Minority Achievement Program	,	,					750			750
Graduate School Fund for Excellence and Innovation Operations							7,707			7,707
Molecular and Cellular Biology	18,315						288,938		1,478	308,731
Neurobiology and Behavior							370,732			370,732
Total	207,780	38,295					668,128		1,478	915,680
HEALTH SCIENCES ADMINISTRATION										
Alcohol and Drug Abuse Institute		99,074		7,135				883,181		989,390
Center on Human Development and Disability Administration	4,602	26,758		(519)					9,726	40,567
Environmental Health and Safety								26,157		26,157
Regional Primate Center							188,052			188,052
Total	4,602	125,832		6,616			188,052	909,338	9,726	1,244,166
OFFICE OF MINORITY AFFAIRS & DIVERSITY										
Vice President for Minority Affairs	56,423	67,103						59,406		182,933
Total	56,423	67,103						59,406		182,933
OFFICE OF RESEARCH										
Applied Physics Laboratory	248,105	175,205		1,751,094	256,341	128,550	3,544	395,022	170,493	3,128,353
Total	248,105	175,205		1,751,094	256,341	128,550	3,544	395,022	170,493	3,128,353
OFFICE OF THE PROVOST										
Office of Global Affairs						55,508				55,508
Office of the Provost		33,236				•				33,236
Total		33,236				55,508				88,744

College and Department	Associations and Non-Profits	Foundations	Individuals	Industry	Local Government	Other Government	Other Non- Federal	State of Washington	U.S. Institutes of Higher Learning	Total
SCHOOL OF DENTISTRY										
Endodontics	29,424									29,424
Oral Health Sciences	60,746	119,979								180,725
Pediatric Dentistry	25,195	11,173		51,033						87,402
Periodontics				30,991						30,991
Restorative Dentistry	4,000			16,300						20,300
Total	119,365	131,153		98,324						348,842
SCHOOL OF LAW	78,701	0						15,639		94,340
SCHOOL OF MEDICINE										
Dean's Office (C)		22,977,252		6,527,154		1,496,890	7,487	17,930	2,978	31,029,690
Anesthesiology and Pain Medicine	532,329	218,125		8,858		. ,	331,231	23,476	, -	1,114,020
Biochemistry	57,267	1,641,277		247,454			141,450	619,419	24,207	2,731,074
Bioengineering (A)	135,329	346,777		262,238		61,869	15,241	105,452		926,905
Bioethics and Humanities	12,756									12,756
Biological Structure	13,543	195,374		380,078						588,995
Biomedical Informatics and Medical Education				152,249			29,577	93,273		275,100
Comparative Medicine				5,466				28,753		34,219
Family Medicine	268,978	96,938		158,311		8,956		39,818	11,315	584,315
Genome Sciences	169,621	1,582,869		2,396,399		84,340	28,227		90,971	4,352,427
Global Health (B)	312,366	3,142,230		172,520		54,743	993,085		23,445	4,698,389
Immunology	217,642	301,152		113,605		(958)	243,181	6,449		881,070
Laboratory Medicine	86,996	528,759		1,825,490			302,714			2,743,959
Medicine	4,054,943	4,345,813		14,929,682	22,771	118,194	2,085,025	1,079,990	1,271,092	27,907,510
Microbiology	348,195	811,797		101,100		99,285	5,660	47,884	(102)	1,413,819
Neurological Surgery	172,415	987,436		10,488			1,202,299	28,157		2,400,794
Neurology	28,333	158,406		375,789				30,186	92,435	685,149
Obstetrics and Gynecology	140,866	823,592		348,941		10,121	636,198	80,257	18,634	2,058,609
Ophthalmology	111,775	48,236		51,638						211,649
Orthopaedics and Sports Medicine	275,924	41,287		82,827						400,038
Otolaryngology	35,749	201,513		97,184			159,760	100,712	7,534	602,453
Pathology	217,870	1,068,992		928,918		16,086	254,837	103,272	105,539	2,695,513
Pediatrics	262,668	637,403		425,381	35,868		6,094,057	134,814	116,162	7,706,353
Pharmacology	318,733	190,012		153,830			7,323			669,898
Physiology and Biophysics	447,936	208,505		44,550		11,162				712,152
Psychiatry and Behavioral Sciences	392,421	1,242,781		53,792	38,658		790,665	568,827	290,840	3,377,984
Radiation Oncology	32,383	77,973		5,450					26,908	142,713
Radiology	229,761	235,865		1,338,989			141,006	90,213	28,523	2,064,356

Schedule 11 39

College and Department	Associations and Non-Profits	Foundations	Individuals	Industry	Local Government	Other Government	Other Non- Federal	State of Washington	U.S. Institutes of Higher Learning	Total
Rehabilitation Medicine	2,140,953	543,116		586,483	375,174	40,497		11,879	9,498	3,707,600
Surgery	268,148	309,572		639,881		35,881	129,152	384,275	137,153	1,904,062
Urology	87,281	483,568	24,602	798,219			92,834		27,691	1,514,196
Total	11,373,181	43,446,621	24,602	33,222,961	472,472	2,037,064	13,691,009	3,595,036	2,284,823	110,147,769
SCHOOL OF NURSING										
Biobehavioral Nursing and Health Systems	122,438	320,437					16,434		200,344	659,654
Family and Child Nursing		328,885		6,457	60,753		109,915	40,969		546,980
Psychosocial and Community Health	59,000	442,443			7,065			115,530	438	624,475
Total	181,438	1,091,765		6,457	67,818		126,350	156,499	200,782	1,831,109
SCHOOL OF PHARMACY										
Department of Pharmacy	12,194	64,533		745,329			142,279		27,503	991,839
Medicinal Chemistry		453,255								453,255
Pharmaceutics		1,912,038		417,485				13,858		2,343,382
Total	12,194	2,429,826		1,162,815			142,279	13,858	27,503	3,788,475
SCHOOL OF PUBLIC HEALTH										
Dean's Office	540									540
Biostatistics	588,279	4,696					698,831		196,544	1,488,350
Environmental and Occupational Health	722,618	67,460		58,888		1,349		322,334	91,029	1,263,678
Epidemiology	2,878	70,835		3,098			440,539	345,827		863,177
Global Health (B)	312,366	3,112,978		183,239		54,743	993,085		23,445	4,679,856
Health Services Main	134,025	317,851		100,295	116,201		10,512	4,125		683,008
Total	1,760,706	3,573,820		345,520	116,201	56,092	2,142,967	672,286	311,018	8,978,609
SCHOOL OF SOCIAL WORK	407,789	1,206,983		166,312	175,993	178,183		70,994	146,423	2,352,678
THE INFORMATION SCHOOL	173,794	805,351		42,482					39,407	1,061,033
UNDERGRADUATE ACADEMIC AFFAIRS		352,983					22,982		41,099	417,064
UW BOTHELL										
Capital and Space Planning								561,707		561,707
UW Bothell	259,248	3,263,988		165,129	26,620	18,129	251	35,634	81,731	3,850,730
Total	259,248	3,263,988		165,129	26,620	18,129	251	597,341	81,731	4,412,437
UW FINANCE AND FACILITIES										
Capital Projects			299,969	36,998				32,480		369,448
Total			299,969	36,998				32,480		369,448

College and Department	Associations and Non-Profits	Foundations	Individuals	Industry	Local Government	Other Government	Other Non- Federal		of Higher	Total
UW INFORMATION TECHNOLOGY										
Student Program		548,618								548,618
Total		548,618								548,618
UW TACOMA										
Division of Sciences and Mathematics								19,125		19,125
UW Tacoma	144,098	182,744		1,324	272,887			65,110	132,572	798,734
Total	144,098	182,744		1,324	272,887			84,235	132,572	817,859
VICE PRESIDENT FOR DEVELOPMENT	27,382									27,382
GRAND TOTAL	21,183,113	75,302,280	324,571	47,417,002	2,165,073	4,993,497	17,386,553	13,881,485	5,713,602	188,367,175

⁽A) Expenditures for Bioengineering are shared equally between the College of Engineering and the School of Medicine.

⁽B) Some of the expenditures for Global Health are shared equally between the School of Medicine and the School of Public Health.

⁽C) The School of Medicine's Dean's Office expenditures include \$31 million for the Institute for Health Metrics and Evaluation.

SCHEDULE 12DIRECT EXPENDITURES FROM SPONSORED PROJECTS, BY COLLEGE/DEPARTMENT, FY 2014-2015

School/College	2014	% of Total	2015	% of Total
CoMotion	23,451	0.00%	88,729	0.01%
College of Arts and Sciences	68,645,619	7.04%	68,255,248	7.06%
College of Built Environments	1,044,473	0.11%	1,090,521	0.11%
College of Education	23,750,747	2.44%	24,265,026	2.51%
College of Engineering	77,032,481	7.90%	77,716,947	8.04%
College of the Environment	75,840,777	7.78%	83,192,610	8.60%
Dean of Libraries	4,804,867	0.49%	4,973,016	0.51%
Educational Outreach	501,356	0.05%	258,508	0.03%
Evans School of Public Affairs	2,311,052	0.24%	3,134,684	0.32%
Foster Business School	878,916	0.09%	862,124	0.09%
Graduate School	10,132,426	1.04%	11,457,822	1.18%
Health Sciences Administration	26,813,480	2.75%	24,771,003	2.56%
Office of Minority Affairs & Diversity	8,195,631	0.84%	6,823,198	0.71%
Office of Research	60,564,886	6.21%	57,070,436	5.90%
Office of the Provost	101,486	0.01%	88,744	0.01%
School of Dentistry	3,805,382	0.39%	3,485,415	0.36%
School of Law	3,311,736	0.34%	3,072,095	0.32%
School of Medicine	439,861,337	45.13%	443,571,595	45.87%
School of Nursing	10,969,027	1.13%	9,292,357	0.96%
School of Pharmacy	13,230,099	1.36%	13,459,800	1.39%
School of Public Health	111,403,400	11.43%	103,058,434	10.66%
School of Social Work	14,581,639	1.50%	11,536,119	1.19%
The Information School	4,117,470	0.42%	2,845,983	0.29%
Undergraduate Academic Affairs	610,643	0.06%	605,277	0.06%
UW Bothell	6,034,596	0.62%	6,191,956	0.64%
UW Finance and Facilities	2,694,560	0.28%	1,567,042	0.16%
UW Information Technology	366,182	0.04%	641,070	0.07%
UW Student Life	25,078	0.00%	38,218	0.00%
UW Tacoma	3,083,445	0.32%	3,529,328	0.36%
Vice President for Development	11,119	0.00%	27,382	0.00%
GRAND TOTAL	974,747,361	100.00%	966,970,690	100.00%

SCHEDULE ADJUSTMENTS Selective 13 has been eliminated. See "Fulcane we note to the Annual Beneath for details."
Schedule 13 has been eliminated. See "Enhancements to the Annual Report" for details.

SCHEDULE 14DIRECT EXPENDITURES FROM SPONSORED PROJECTS, BY TYPE OF PROGRAM AND BY COLLEGE/DEPARTMENT, FY 2015

College and Department	Research	Training	Fellowships	Other	Grand Tota
COMOTION	87,616			1,112	88,729
COLLEGE OF ARTS AND SCIENCES					
Anthropology	110,344	30,950	52,395		193,689
Applied Mathematics	1,095,079	(3,700)		8,503	1,099,882
Art	71,238				71,238
Asian Languages and Literature	21,384				21,384
Astronomy	5,483,051	8,499	168,350	200,010	5,859,910
Biology	5,321,409	12,065	54,741	493,825	5,882,039
Burke Museum	125,580			370,396	495,976
Center for Statistics and the Social Sciences	799,417			20,605	820,022
Center for Studies in Demography and Ecology	1,822,280	170,045		85,896	2,078,221
Chemistry	14,604,682	251,284	448,311	222,120	15,526,397
Communication	81,143	32,852			113,995
Economics	31,793				31,793
English		18,312		(500)	17,812
Geography	236,488				236,488
History	46,770				46,770
Institute for Learning and Brain Sciences	2,444,613	6,452	21,691	34,987	2,507,742
Institute for Nuclear Theory	2,099,446				2,099,446
International Studies	96,260	2,422,498	2,053,695	150,370	4,722,822
Language Learning Center		70,539		17,469	88,007
Law, Societies, and Justice Program	15,536				15,536
Linguistics	141,292			2,544	143,836
Mathematics	1,411,779		92,629	50,204	1,554,612
Philosophy	75,009		1		75,009
Physics	12,780,752		15,878	(266,360)	12,530,270
Political Science	265,501		19,871		285,372
Psychology	6,061,276	19,401	151,294	312,228	6,544,198
Public Performing Arts				26,761	26,761
Sociology	371,449		14,748		386,197
Speech and Hearing Sciences	2,911,461	226,004	31,375	18,631	3,187,471
Statistics	1,536,943			39,841	1,576,784
Women's Center				15,569	15,569
Total	60,061,973	3,265,199	3,124,977	1,803,099	68,255,248
COLLEGE OF BUILT ENVIRONMENTS					
Dean's Office	354,109				354,109
Architecture	389,366			18,795	408,161
Construction Management	120,015				120,015
Landscape Architecture	4,821				4,821
Urban Design and Planning	203,415				203,415
Total	1,071,726			18,795	1,090,521

College and Department	Research	Training	Fellowships	Other	Grand Tota
COLLEGE OF EDUCATION					
Coeducational Research	2,625,213			46,220	2,671,433
Department of Education	9,508,599	389,320	24,005	1,606,070	11,527,994
Experimental Education Unit	8,963,021	1,102,578			10,065,600
Total	21,096,834	1,491,898	24,005	1,652,290	24,265,026
COLLEGE OF ENGINEERING					
Dean's Office	1,803,529	166,484	57,767	381,537	2,409,317
Aeronautics and Astronautics	4,846,754		. , .	1,657	4,848,411
Bioengineering (A)	8,389,460	69,864	84,487	19,446	8,563,257
Chemical Engineering	5,316,391		157,460	31,408	5,505,259
Civil and Environmental Engineering	7,758,428		237,382	104,743	8,100,553
Computer Science and Engineering	20,542,912	76,402	22,604	191,908	20,833,826
Electrical Engineering	9,809,611		107,925	2,638,101	12,555,638
Human Centered Design and Engineering	1,856,844	3,890	•		1,860,734
Industrial Engineering Program	1,191,501	,		15,287	1,206,788
Materials Science and Engineering	3,341,683	147,757	85,674		3,575,114
Mechanical Engineering	6,504,225	79,069	375,104	473,366	7,431,764
Washington State Transportation Center	824,587	,,,,,,		1,700	826,287
Total	72,185,924	543,466	1,128,403	3,859,154	77,716,947
COLLEGE OF THE ENVIRONMENT				2.077	2.077
Dean's Office	0.000.403	110 401	100.456	2,877	2,877
Aquatic and Fishery Sciences	8,898,402	119,481	100,456	36,970	9,155,310
Atmospheric Sciences	5,557,501	1,598	54,133	4,626	5,617,858
College of the Environment Initiatives	831,850		455 430	19,500	851,350
Dean of Environment Initiatives	162,296	400 475	466,128	170,004	798,428
Earth and Space Sciences	4,197,251	489,175	87,134	649,977	5,423,537
Environmental and Forest Sciences	13,239,209	21,961	116,423	440,546	13,818,139
Friday Harbor Laboratories	448,387			40.572	448,387
Joint Institute for the Study of the Atmosphere and Ocean	13,994,908			19,572	14,014,479
Marine and Environmental Affairs	342,950	714,849	52,191	406	1,110,396
Marine Programs Office	2,301,815		301,580	12,008	2,615,403
Oceanography	28,870,593	6,156	26,729	432,968	29,336,446
Total	78,845,163	1,353,220	1,204,774	1,789,454	83,192,610
DEAN OF LIBRARIES	36,481	131,459		4,805,076	4,973,016
EDUCATIONAL OUTREACH				258,508	258,508
EVANS SCHOOL OF PUBLIC AFFAIRS	1,980,181	8,250	219,631	926,622	3,134,684
FOSTER BUSINESS SCHOOL					
Accounting			68,050		68,050
Center for Innovation and Entrepreneurship				15,705	15,705
Finance and Business Economics	0			,	0
Global Business Center	224,586	192,448		114,086	531,120
Leadership Center	241,557	, -		,	241,557
Management and Organization	5,692				5,692
Total	471,836	192,448	68,050	129,791	862,124

Schedule 14 45

ollege and Department	Research	Training	Fellowships	Other	Grand Tota
GRADUATE SCHOOL					
Dean's Office		271,951			271,951
Fellowships			9,452,413		9,452,413
Graduate Opportunities and Minority Achievement Program		750			750
Graduate School Fund for Excellence and Innovation Operations		7,707			7,707
Molecular and Cellular Biology		976,816		308,731	1,285,546
Museology	68,723				68,723
Neurobiology and Behavior				370,732	370,732
Total	68,723	1,257,224	9,452,413	679,463	11,457,822
HEALTH SCIENCES ADMINISTRATION					
HEALTH SCIENCES ADMINISTRATION	2 256 720	1 400 012	40.042	225 200	F 117 4C4
Alcohol and Drug Abuse Institute	3,356,739	1,406,613	18,813	335,299	5,117,464
Center on Human Development and Disability Administration	657,291	2,073,445		867,862	3,598,598
Environmental Health and Safety	45.000.00			26,157	26,157
Regional Primate Center	16,207,721			(178,937)	16,028,784
Total	20,221,750	3,480,059	18,813	1,050,381	24,771,003
OFFICE OF MINORITY AFFAIRS & DIVERSITY					
Office of Minority Affairs & Diversity	126,786	331,181			457,967
Vice President for Minority Affairs	544,003	5,746,148		75,081	6,365,231
Total	670,789	6,077,329		75,081	6,823,198
OFFICE OF RESEARCH					
Applied Physics Laboratory	56,935,803	(977)		131,805	57,066,631
Office Of Research	3,805	(377)		131,003	3,805
Total	56,939,608	(977)		131,805	57,070,436
	,,	(211)			21/212/122
OFFICE OF THE PROVOST					
Office of Global Affairs				55,508	55,508
Office of the Provost				33,236	33,236
Total				88,744	88,744
SCHOOL OF DENTISTRY					
Dean's Office	488,688	680,679			1,169,367
Dental Clinic	12,966				12,966
Endodontics	29,424				29,424
Oral and Maxillofacial Surgery/ Oral Pathology	6,662				6,662
Oral Health Sciences	466,582	7,238	65,112	91,280	630,212
Oral Medicine				3,133	3,133
Orthodontics	301,888				301,888
Pediatric Dentistry	80,855	284,088		117,658	482,601
Periodontics	746,140			(4,693)	741,447
Restorative Dentistry	107,716			•	107,716
Total	2,240,921	972,004	65,112	207,377	3,485,415
SCHOOL OF LAW	366,038	406,425		2,299,632	3,072,095
SCHOOL OF MEDICINE					-
Dean's Office (C)	38,302,130	3,379,036		395,944	42,077,109

College and Department	Research	Training	Fellowships	Other	Grand Total
Biochemistry	11,575,592	808,441	378,325	69,972	12,832,330
Bioengineering (A)	8,389,460	69,864	84,487	19,446	8,563,257
Bioethics and Humanities	1,005,379			6,378	1,011,757
Biological Structure	4,224,831	724,392	89,127	238,682	5,277,033
Biomedical Informatics and Medical Education	1,437,899	706,528		1,649	2,146,076
Comparative Medicine	2,248,064				2,248,064
Family Medicine	1,285,713	1,058,339		84,202	2,428,254
Genome Sciences	35,848,759	1,244,543	372,215	8,833	37,474,350
Global Health (B)	13,940,059	20,907,611	35,535	8,790,382	43,673,587
Immunology	10,920,119	166,443	252,739	200,426	11,539,727
Laboratory Medicine	9,526,455	81,181	130,803	1,203,663	10,942,102
Medicine	91,604,995	8,662,789	1,142,437	8,475,926	109,886,148
Microbiology	15,966,529	230,564	220,130	2,937	16,420,159
Neurological Surgery	4,945,143	15,796	52,026	1,163,592	6,176,556
Neurology	5,801,164	199,673		632,615	6,633,452
Obstetrics and Gynecology	4,446,747	80,257	419,072	232,298	5,178,374
Ophthalmology	3,252,106	11,333	65,775	187,100	3,516,315
Orthopaedics and Sports Medicine	1,438,581	2,718	285,298	17,892	1,744,489
Otolaryngology	2,312,525	419,476	76,955	230,889	3,039,845
Pathology	13,611,305	2,912,884	502,355	344,533	17,371,076
Pediatrics	8,678,722	1,643,396	90,256	6,236,509	16,648,883
Pharmacology	5,702,270	464,482	180,713	556,949	6,904,414
Physiology and Biophysics	8,062,258	805,150	315,970	81,332	9,264,710
Psychiatry and Behavioral Sciences	15,363,883	1,142,752	119,020	2,291,213	18,916,868
Radiation Oncology	1,059,362			26,908	1,086,270
Radiology	11,389,781		27,202	1,123,086	12,540,069
Rehabilitation Medicine	6,099,461	2,109,469	59,814	2,548,920	10,817,665
Surgery	5,161,927	462,266	159,111	1,725,493	7,508,796
Urology	3,772,497	54,232	57,862	30,701	3,915,292
Total	352,465,331	48,565,274	5,224,303	37,316,687	443,571,595
SCHOOL OF NURSING					
Dean's Office		(12,996)	10,939		-2,058
Biobehavioral Nursing and Health Systems	3,648,192	1,930,348	4,842	242,481	5,825,863
Family and Child Nursing	1,445,758	25,894		252,000	1,723,651
Psychosocial and Community Health	1,147,919	467,079	843	129,060	1,744,901
Total	6,241,869	2,410,324	16,624	623,540	9,292,357
SCHOOL OF PHARMACY					
Department of Pharmacy	2,255,178	593,464	313,735	12,194	3,174,571
Medicinal Chemistry	2,098,763	448,776	•	, -	2,547,539
Pharmaceutics	7,411,314	53,239		273,137	7,737,690
Total	11,765,255	1,095,480	313,735	285,331	13,459,800
	. ,		·		. ,
SCHOOL OF PUBLIC HEALTH					
Dean's Office				540	540
Biostatistics	24,786,543	269,050	4,696	797,847	25,858,137
Environmental and Occupational Health Sciences	13,839,047	2,391,499		211,553	16,442,098
Epidemiology	10,738,351	1,353,862	58,593	544,108	12,694,915

Schedule 14 47

College and Department	Research	Training	Fellowships	Other	Grand Tot
Global Health (B)	10,499,328	20,907,611	35,535	8,781,502	40,223,976
Health Services Main	6,063,797	1,443,435	35,047	296,487	7,838,767
Total	65,927,066	26,365,458	133,871	10,632,038	103,058,434
SCHOOL OF SOCIAL WORK	10,445,913	696,385		393,821	11,536,119
THE INFORMATION SCHOOL	2,718,877	43,250		83,856	2,845,983
UNDERGRADUATE ACADEMIC AFFAIRS	94,350	211,195		299,732	605,277
UW BOTHELL					
Capital and Space Planning				561,707	561,707
UW Bothell	4,966,131	385,842	95,365	182,912	5,630,249
Total	4,966,131	385,842	95,365	744,619	6,191,956
UW FINANCE AND FACILITIES					
Capital Projects				1,567,042	1,567,042
Total				1,567,042	1,567,042
UW INFORMATION TECHNOLOGY					
Accessible Technology	72,276				72,276
Network Planning Deployment and Operations				20,177	20,17
Student Program	548,618				548,618
Total	620,894			20,177	641,070
UW STUDENT LIFE					
Counseling Center				36,474	36,474
No Department (Student Financial Aid)				1,744	1,744
Total				38,218	38,218
UW TACOMA					
Division of Sciences and Mathematics	19,308				19,308
UW Tacoma	2,167,425	639,266	1,824	701,505	3,510,021
Total	2,186,733	639,266	1,824	701,505	3,529,328
VICE PRESIDENT FOR DEVELOPMENT			27,382		27,382

⁽A) Expenditures for Bioengineering are shared equally between the College of Engineering and the School of Medicine.
(B) Some of the expenditures for Global Health are shared equally between the School of Medicine and the School of Public Health

⁽C) The School of Medicine's Dean's Office expenditures include \$31million for the Institute for Health Metrics and Evaluation, and \$9 million for the Institute of Translational Health Sciences.

DIRECT EXPENDITURES AND INDIRECT COSTS FROM SPONSORED PROJECTS, BY COLLEGE/DEPARTMENT, INCLUDING RESEARCH, TRAINING, FELLOWSHIPS AND OTHER PROGRAMS, FY 2015

ollege and Department	Equipment	Salaries & Wages	Supplies & Services (D)	Tuition & Stipends	Indirect Costs (E
COMOTION		66,669	22,060		6,408
COLLEGE OF ARTS AND SCIENCES					
Anthropology		88,804	96,395	8,490	19,942
Applied Mathematics	3,881	737,710	199,912	158,379	444,526
Art		35,644	7,522	28,071	23,518
Asian Languages and Literature		13,471	7,914		11,654
Astronomy	495,235	2,805,966	2,273,652	285,057	1,540,489
Biology	245,828	2,518,503	2,888,408	229,300	1,758,107
Burke Museum		196,342	299,633		112,665
Center for Statistics and the Social Sciences	2,897	527,416	160,286	129,422	347,298
Center for Studies in Demography and Ecology	46,535	1,120,514	804,778	106,395	788,504
Chemistry	1,326,614	5,610,472	7,705,166	884,145	4,643,500
Communication		48,186	41,142	24,667	48,469
Economics		25,911	5,882		17,327
English		3,564	12,491	1,756	2,553
Geography		134,839	62,271	39,377	95,057
History			46,770		4,722
Institute for Learning and Brain Sciences	44,623	964,736	1,463,238	35,145	579,176
Institute for Nuclear Theory	37,704	1,123,193	853,466	85,084	1,029,000
International Studies		1,604,167	1,480,418	1,638,237	352,702
Language Learning Center		45,184	36,523	6,300	38,588
Law, Societies, and Justice Program		12,458	3,078		1,792
Linguistics		85,507	31,323	27,006	58,323
Mathematics	2,843	886,719	559,611	105,440	683,669
Philosophy		18,839	9,853	46,318	15,493
Physics	5,354,275	5,374,219	1,033,060	768,716	2,789,492
Political Science		111,212	137,826	36,335	77,027
Psychology	225,866	3,646,723	2,373,478	298,131	2,164,201
Public Performing Arts			26,761		2,989
Sociology	17,344	241,246	96,655	30,952	52,213
Speech and Hearing Sciences	44,439	2,054,344	907,062	181,626	1,151,966
Statistics		886,738	523,343	166,703	604,739
Women's Center			15,569		0
Total	7,848,084	30,922,626	24,163,487	5,321,051	19,459,700

College and Department	Equipment	Salaries & Wages	Supplies & Services (D)	Tuition & Stipends	Indirect Costs (E)
COLLEGE OF BUILT ENVIRONMENTS					
Dean's Office		278,277	75,832		19,201
Architecture	(984)	253,065	127,549	28,531	103,437
Construction Management	2,550	79,795	22,919	14,751	55,543
Landscape Architecture		3,929	892		1,253
Urban Design and Planning		150,617	54,501	(1,704)	59,432
Total	1,566	765,684	281,693	41,578	238,866
COLLEGE OF EDUCATION					
Coeducational Research	2,189	1,540,399	929,523	199,322	754,718
Department of Education	8,948	6,506,031	4,631,269	381,746	2,401,772
Experimental Education Unit		4,195,455	5,305,639	564,505	1,888,255
Total	11,137	12,241,885	10,866,431	1,145,573	5,044,745
COLLEGE OF ENGINEERING					
Dean's Office		1,072,648	1,209,022	127,647	468,318
Aeronautics and Astronautics	1,086,154	2,158,966	1,301,838	301,453	1,287,815
Bioengineering (A)	344,061	4,031,392	3,886,960	300,844	3,109,543
Chemical Engineering	538,973	2,512,773	1,935,860	517,653	2,021,244
Civil and Environmental Engineering	65,564	3,503,908	3,707,302	823,779	2,543,105
Computer Science and Engineering	269,653	11,210,020	6,941,224	2,412,929	7,021,751
Electrical Engineering	1,495,012	5,795,618	4,013,454	1,251,553	3,663,812
Human Centered Design and Engineering		1,051,251	520,592	288,892	690,849
Industrial Engineering Program	2,079	703,036	339,025	162,648	505,212
Materials Science and Engineering	118,737	1,792,879	1,266,519	396,979	1,369,964
Mechanical Engineering	591,234	3,346,332	2,346,065	1,148,133	1,999,301
Washington State Transportation Center		362,409	441,294	22,584	367,226
Total	4,511,467	37,541,231	27,909,156	7,755,094	25,048,139

COLLEGE OF THE ENVIRONMENT					
Dean's Office		2,198	679		
Aquatic and Fishery Sciences	59,064	4,891,888	3,754,564	449,793	1,826,11
Atmospheric Sciences	151,028	3,240,403	1,508,861	717,567	2,471,09
College of the Environment Initiatives		550,602	256,204	44,545	260,89
Dean of Environment Initiatives		344,433	268,786	185,209	73,96
Earth and Space Sciences	265,516	2,818,420	1,836,283	503,318	1,775,02
Environmental and Forest Sciences	20,375	5,034,338	8,424,670	338,756	1,338,14
Friday Harbor Laboratories	28,743	209,200	177,678	32,767	113,17
Joint Institute for the Study of the Atmosphere and Ocean	2,801,507	7,933,455	3,061,022	218,495	3,114,60
Marine and Environmental Affairs	3,449	756,787	275,666	74,493	104,39
Marine Programs Office		1,335,642	963,038	316,723	475,63
Oceanography	8,425,820	5,180,436	15,351,049	379,141	3,196,09
Total	11,755,502	32,297,802	35,878,499	3,260,807	14,749,13
DEAN OF LIBRARIES	22,671	995,882	3,954,463		488,81
EDUCATIONAL OUTREACH		98,330	160,178		25,85
EVANS SCHOOL OF PUBLIC AFFAIRS	2,525	1,478,895	1,319,030	334,234	555,33
FOSTER BUSINESS SCHOOL					
Accounting		40,347	26,152	1,551	
Center for Innovation and Entrepreneurship			15,705		
Finance and Business Economics			0		
Global Business Center		279,550	102,089	149,481	62,26
Leadership Center		181,467	60,090		56,17
. Management and Organization		,	5,692		85
		504.364		454.022	
Total		501,364	209,728	151,032	119,28
GRADUATE SCHOOL					
Dean's Office		134,130	27,976	109,845	17,11
Fellowships		2,057,634	466,559	6,928,219	
Graduate Opportunities and Minority Achievement Program				750	
Graduate School Fund for Excellence and Innovation Operations		6,282	1,426		
Molecular and Cellular Biology		400,234	126,922	758,390	53,68
Museology		26,936	19,571	22,216	25,34
Neurobiology and Behavior		207,089	65,719	97,924	13,67
Total		2,832,305	708,173	7,917,345	109,82
HEALTH SCIENCES ADMINISTRATION					
Alcohol and Drug Abuse Institute		2,738,350	2,361,613	17,500	699,85
Center on Human Development and Disability Administration	13,136	2,038,886	1,447,572	99,005	495,95

562,560

575,696

Regional Primate Center

Total

9,613,413

14,410,785

Schedule 15 51

116,505

5,433,200

6,631,621

5,852,811

9,668,017

OFFICE OF MINORITY AFFAIRS & DIVERSITY					
Office of Minority Affairs & Diversity		45,139	379,320	33,509	102,71
Vice President for Minority Affairs	8,050	2,073,962	4,160,776	122,443	298,30
Total	8,050	2,119,100	4,540,096	155,951	401,02
OFFICE OF RESEARCH					
Applied Physics Laboratory	11,318,395	21,995,810	23,256,765	495,662	6,344,81
Office Of Research			3,805		
Total	11,318,395	21,995,810	23,260,569	495,662	6,344,81
OFFICE OF THE PROVOST					
Office of Global Affairs		(2,000)	57,508		4,44
Office of the Provost		10,863	22,373		
Total		8,863	79,882		4,44
SCHOOL OF DENTISTRY					
Dean's Office		752,878	256,905	159,583	189,97
Dental Clinic			12,966		
Endodontics		19,854	9,570		
Oral and Maxillofacial Surgery/ Oral Pathology		5,327	1,335		53
Oral Health Sciences		395,572	214,480	20,160	133,42
Oral Medicine			3,133		1,71
Orthodontics	1,865	210,906	89,117		164,72
Pediatric Dentistry		219,524	263,078		42,01
Periodontics	9,217	320,344	397,991	13,895	286,78
Restorative Dentistry	4,303	62,894	40,519		54,18
Total	15,385	1,987,299	1,289,093	193,638	873,34
SCHOOL OF LAW		981,963	1,695,031	395,102	901,98
SCHOOL OF MEDICINE					
Dean's Office (C)	1,966,857	19,820,271	20,098,486	191,496	4,893,19
Anesthesiology and Pain Medicine	111,574	3,364,301	2,283,037	29,657	2,296,39
Biochemistry	756,217	5,928,036	5,580,674	567,404	4,641,34
Bioengineering (A)	344,061	4,031,392	3,886,960	300,844	3,109,54
Bioethics and Humanities		652,031	323,629	36,098	296,95
Biological Structure	72,357	2,991,568	1,917,527	295,581	2,268,04
Biomedical Informatics and Medical Education	19,180	1,335,797	504,414	286,686	636,93
Comparative Medicine	2,350	1,231,538	997,189	16,987	1,131,81
Family Medicine	5,916	1,279,668	662,784	479,887	320,62
Genome Sciences	763,518	12,298,631	23,591,702	820,499	13,596,06
Global Health (B)	502,797	9,128,143	33,437,139	605,508	6,580,72
Immunology	109,555	3,242,748	8,015,725	171,699	4,486,16
Laboratory Medicine	128,653	5,661,163	5,078,614	73,672	4,190,99

of NURSING s Office havioral Nursing and Health Systems y and Child Nursing osocial and Community Health OF PHARMACY thment of Pharmacy cinal Chemistry naceutics OF PUBLIC HEALTH s Office stistics onmental and Occupational Health Sciences miology Il Health h Services Main OF SOCIAL WORK ORMATION SCHOOL	8,628,265 775 13,999 14,774 4,091 220,349 17,305 241,745 110,281 209,010 14,623 435,168 151 769,234 4,272 4,608	3,712,615 1,039,227 1,116,878 5,868,720 1,827,493 1,188,873 2,466,549 5,482,915 8,003,018 7,731,549 6,353,210 8,076,035 4,722,350 34,886,162 6,258,338 1,453,537	(9,923) 1,914,597 683,649 541,054 3,129,376 1,215,038 937,950 5,062,297 7,215,284 540 16,827,525 7,751,401 5,921,444 31,107,265 2,721,984 64,330,158 4,869,862 1,097,244	7,532,625 7,865 198,651 72,970 279,486 127,949 200,368 191,539 519,857 917,313 750,139 405,638 605,508 394,281 3,072,879 403,646 290,594	132,774,198 -1,040 1,647,403 467,002 346,886 2,460,252 1,076,143 773,216 3,221,402 5,070,761 0 4,859,217 5,048,766 2,296,456 5,496,091 1,584,315 19,284,845 2,978,170 624,110
s Office havioral Nursing and Health Systems y and Child Nursing osocial and Community Health OF PHARMACY thment of Pharmacy cinal Chemistry naceutics OF PUBLIC HEALTH s Office stistics onmental and Occupational Health Sciences miology Il Health h Services Main	775 13,999 14,774 4,091 220,349 17,305 241,745 110,281 209,010 14,623 435,168 151 769,234	3,712,615 1,039,227 1,116,878 5,868,720 1,827,493 1,188,873 2,466,549 5,482,915 8,003,018 7,731,549 6,353,210 8,076,035 4,722,350 34,886,162	(9,923) 1,914,597 683,649 541,054 3,129,376 1,215,038 937,950 5,062,297 7,215,284 540 16,827,525 7,751,401 5,921,444 31,107,265 2,721,984 64,330,158	7,865 198,651 72,970 279,486 127,949 200,368 191,539 519,857 917,313 750,139 405,638 605,508 394,281 3,072,879	-1,040 1,647,403 467,002 346,886 2,460,252 1,076,143 773,216 3,221,402 5,070,761 0 4,859,217 5,048,766 2,296,456 5,496,091 1,584,315
s Office havioral Nursing and Health Systems y and Child Nursing osocial and Community Health OF PHARMACY Thement of Pharmacy cinal Chemistry naceutics OF PUBLIC HEALTH s Office atistics commental and Occupational Health Sciences miology I Health	775 13,999 14,774 4,091 220,349 17,305 241,745 110,281 209,010 14,623 435,168 151	3,712,615 1,039,227 1,116,878 5,868,720 1,827,493 1,188,873 2,466,549 5,482,915 8,003,018 7,731,549 6,353,210 8,076,035 4,722,350	(9,923) 1,914,597 683,649 541,054 3,129,376 1,215,038 937,950 5,062,297 7,215,284 540 16,827,525 7,751,401 5,921,444 31,107,265 2,721,984	7,865 198,651 72,970 279,486 127,949 200,368 191,539 519,857 917,313 750,139 405,638 605,508 394,281	-1,040 1,647,403 467,002 346,886 2,460,252 1,076,143 773,216 3,221,402 5,070,761 0 4,859,217 5,048,766 2,296,456 5,496,091 1,584,315
s Office havioral Nursing and Health Systems y and Child Nursing osocial and Community Health OF PHARMACY Thement of Pharmacy cinal Chemistry naceutics OF PUBLIC HEALTH s Office atistics commental and Occupational Health Sciences miology I Health	775 13,999 14,774 4,091 220,349 17,305 241,745 110,281 209,010 14,623 435,168	3,712,615 1,039,227 1,116,878 5,868,720 1,827,493 1,188,873 2,466,549 5,482,915 8,003,018 7,731,549 6,353,210 8,076,035	(9,923) 1,914,597 683,649 541,054 3,129,376 1,215,038 937,950 5,062,297 7,215,284 540 16,827,525 7,751,401 5,921,444 31,107,265	7,865 198,651 72,970 279,486 127,949 200,368 191,539 519,857 917,313 750,139 405,638 605,508	-1,040 1,647,403 467,002 346,886 2,460,252 1,076,143 773,216 3,221,402 5,070,761 0 4,859,217 5,048,766 2,296,456 5,496,091
s Office havioral Nursing and Health Systems y and Child Nursing osocial and Community Health OF PHARMACY thment of Pharmacy cinal Chemistry naceutics OF PUBLIC HEALTH s Office stistics onmental and Occupational Health Sciences miology	775 13,999 14,774 4,091 220,349 17,305 241,745 110,281 209,010 14,623	3,712,615 1,039,227 1,116,878 5,868,720 1,827,493 1,188,873 2,466,549 5,482,915 8,003,018 7,731,549 6,353,210	(9,923) 1,914,597 683,649 541,054 3,129,376 1,215,038 937,950 5,062,297 7,215,284 540 16,827,525 7,751,401 5,921,444	7,865 198,651 72,970 279,486 127,949 200,368 191,539 519,857 917,313 750,139 405,638	-1,040 1,647,403 467,002 346,886 2,460,252 1,076,143 773,216 3,221,402 5,070,761
s Office havioral Nursing and Health Systems y and Child Nursing osocial and Community Health OF PHARMACY Itment of Pharmacy Sinal Chemistry Inaccutics OF PUBLIC HEALTH s Office attistics Dimental and Occupational Health Sciences	775 13,999 14,774 4,091 220,349 17,305 241,745	3,712,615 1,039,227 1,116,878 5,868,720 1,827,493 1,188,873 2,466,549 5,482,915 8,003,018 7,731,549	(9,923) 1,914,597 683,649 541,054 3,129,376 1,215,038 937,950 5,062,297 7,215,284 540 16,827,525 7,751,401	7,865 198,651 72,970 279,486 127,949 200,368 191,539 519,857	-1,040 1,647,403 467,002 346,886 2,460,252 1,076,143 773,216 3,221,402 5,070,761
s Office havioral Nursing and Health Systems y and Child Nursing osocial and Community Health OF PHARMACY rement of Pharmacy cinal Chemistry naceutics OF PUBLIC HEALTH s Office	775 13,999 14,774 4,091 220,349 17,305 241,745	3,712,615 1,039,227 1,116,878 5,868,720 1,827,493 1,188,873 2,466,549 5,482,915	(9,923) 1,914,597 683,649 541,054 3,129,376 1,215,038 937,950 5,062,297 7,215,284 540 16,827,525	7,865 198,651 72,970 279,486 127,949 200,368 191,539 519,857	-1,040 1,647,403 467,002 346,886 2,460,252 1,076,143 773,216 3,221,402 5,070,761
s Office havioral Nursing and Health Systems y and Child Nursing osocial and Community Health OF PHARMACY thment of Pharmacy cinal Chemistry naceutics OF PUBLIC HEALTH s Office	775 13,999 14,774 4,091 220,349 17,305 241,745	3,712,615 1,039,227 1,116,878 5,868,720 1,827,493 1,188,873 2,466,549 5,482,915	(9,923) 1,914,597 683,649 541,054 3,129,376 1,215,038 937,950 5,062,297 7,215,284	7,865 198,651 72,970 279,486 127,949 200,368 191,539 519,857	-1,040 1,647,403 467,002 346,886 2,460,252 1,076,143 773,216 3,221,402 5,070,761
s Office havioral Nursing and Health Systems y and Child Nursing osocial and Community Health OF PHARMACY rement of Pharmacy cinal Chemistry naceutics	775 13,999 14,774 4,091 220,349 17,305	3,712,615 1,039,227 1,116,878 5,868,720 1,827,493 1,188,873 2,466,549	(9,923) 1,914,597 683,649 541,054 3,129,376 1,215,038 937,950 5,062,297 7,215,284	7,865 198,651 72,970 279,486 127,949 200,368 191,539	-1,040 1,647,403 467,002 346,886 2,460,252 1,076,143 773,216 3,221,402 5,070,76 3
s Office havioral Nursing and Health Systems y and Child Nursing osocial and Community Health OF PHARMACY rtment of Pharmacy cinal Chemistry	775 13,999 14,774 4,091 220,349 17,305	3,712,615 1,039,227 1,116,878 5,868,720 1,827,493 1,188,873 2,466,549	(9,923) 1,914,597 683,649 541,054 3,129,376 1,215,038 937,950 5,062,297	7,865 198,651 72,970 279,486 127,949 200,368 191,539	-1,040 1,647,403 467,002 346,886 2,460,25 2 1,076,143 773,216 3,221,402
s Office havioral Nursing and Health Systems y and Child Nursing osocial and Community Health OF PHARMACY thent of Pharmacy cinal Chemistry	775 13,999 14,774 4,091 220,349 17,305	3,712,615 1,039,227 1,116,878 5,868,720 1,827,493 1,188,873 2,466,549	(9,923) 1,914,597 683,649 541,054 3,129,376 1,215,038 937,950 5,062,297	7,865 198,651 72,970 279,486 127,949 200,368 191,539	-1,040 1,647,403 467,002 346,886 2,460,25 2 1,076,143 773,216 3,221,402
s Office havioral Nursing and Health Systems y and Child Nursing osocial and Community Health OF PHARMACY thent of Pharmacy cinal Chemistry	775 13,999 14,774 4,091 220,349	3,712,615 1,039,227 1,116,878 5,868,720 1,827,493 1,188,873	(9,923) 1,914,597 683,649 541,054 3,129,376 1,215,038 937,950	7,865 198,651 72,970 279,486 127,949 200,368	-1,040 1,647,403 467,003 346,886 2,460,25 3 1,076,143
s Office havioral Nursing and Health Systems y and Child Nursing osocial and Community Health OF PHARMACY thment of Pharmacy	775 13,999 14,774 4,091	3,712,615 1,039,227 1,116,878 5,868,720 1,827,493	(9,923) 1,914,597 683,649 541,054 3,129,376 1,215,038	7,865 198,651 72,970 279,486	-1,040 1,647,403 467,002 346,886 2,460,252 1,076,143
s Office havioral Nursing and Health Systems y and Child Nursing osocial and Community Health OF PHARMACY	775 13,999 14,774	3,712,615 1,039,227 1,116,878 5,868,720	(9,923) 1,914,597 683,649 541,054 3,129,376	7,865 198,651 72,970 279,486	-1,040 1,647,403 467,002 346,886 2,460,25 2
s Office havioral Nursing and Health Systems y and Child Nursing osocial and Community Health	775 13,999	3,712,615 1,039,227 1,116,878	(9,923) 1,914,597 683,649 541,054	7,865 198,651 72,970	-1,040 1,647,403 467,002 346,886
s Office havioral Nursing and Health Systems y and Child Nursing	775 13,999	3,712,615 1,039,227 1,116,878	(9,923) 1,914,597 683,649 541,054	7,865 198,651 72,970	-1,040 1,647,400 467,000 346,880
s Office havioral Nursing and Health Systems y and Child Nursing	775	3,712,615 1,039,227	(9,923) 1,914,597 683,649	7,865 198,651	-1,040 1,647,40 467,00
s Office havioral Nursing and Health Systems		3,712,615	(9,923) 1,914,597	7,865	-1,040 1,647,403
s Office	8,628,265		(9,923)	7,865	-1,040
	8,628,265	204,667,720			
OF NURSING	8,628,265	204,667,720	222,742,984	7,532,625	132,774,198
	8.628.265	204.667.720	222.742.984	7.532.625	132,774.19
01	14,443	1,320,343	1,370,234		1,323,024
gy	12,449	1,926,549	1,976,294	05,254	1,523,02
					1,829,789
					4,091,53 2,904,23
-					459,553
					4,519,164
	361,112	5,053,210	3,456,971	393,417	4,103,103
	656,742	3,476,722	2,465,085	305,865	2,804,89
	161,009	10,124,317	6,118,365	245,193	3,695,79
logy	282,002	8,190,031	7,508,440	1,390,604	6,254,76
ryngology	52,755	1,998,303	973,517	15,269	1,018,857
paedics and Sports Medicine	2,978	1,111,059	630,451		706,939
nalmology	107,652	1,696,204	1,701,576	10,882	1,299,817
trics and Gynecology	61,525	2,424,170	2,687,688	4,992	2,033,287
ology	33,151	3,752,603	2,828,351	19,346	2,335,109
ological Surgery	16,673	3,321,368	2,776,212	62,303	1,648,223
biology	106,146				
t t	plogical Surgery plogy strics and Gynecology malmology paedics and Sports Medicine ryngology trics macology plogy and Biophysics iatry and Behavioral Sciences tion Oncology logy politation Medicine	blogy 33,151 ctrics and Gynecology 61,525 malmology 107,652 malmology 107,652 malmology 52,775 malmology 52,755 malmology 52,755 malmology 52,755 malmology 656,742 macology 656,742 macology 656,742 macology 656,742 macology 656,742 macology 18,633 macology 36,127 macology 1,040,493	blogy 33,151 3,752,603 ctrics and Gynecology 61,525 2,424,170 halmology 107,652 1,696,204 spaedics and Sports Medicine 2,978 1,111,059 ryngology 52,755 1,998,303 slogy 282,002 8,190,031 ctrics 161,009 10,124,317 hacology 656,742 3,476,722 blogy and Biophysics 361,112 5,053,210 iatry and Behavioral Sciences 18,633 10,821,218 ction Oncology 36,127 667,777 slogy 1,040,493 6,317,192 bilitation Medicine 27,482 6,126,500	blogy 33,151 3,752,603 2,828,351 etrics and Gynecology 61,525 2,424,170 2,687,688 nalmology 107,652 1,696,204 1,701,576 spaedics and Sports Medicine 2,978 1,111,059 630,451 ryngology 52,755 1,998,303 973,517 logy 282,002 8,190,031 7,508,440 trics 161,009 10,124,317 6,118,365 nacology 656,742 3,476,722 2,465,085 pology and Biophysics 361,112 5,053,210 3,456,971 siatry and Behavioral Sciences 18,633 10,821,218 7,920,349 tion Oncology 36,127 667,777 367,615 logy 1,040,493 6,317,192 5,028,545 politation Medicine 27,482 6,126,500 4,608,507	Sology 33,151 3,752,603 2,828,351 19,346 strics and Gynecology 61,525 2,424,170 2,687,688 4,992 strics and Gynecology 107,652 1,696,204 1,701,576 10,882 spaedics and Sports Medicine 2,978 1,111,059 630,451 strics 1,998,303 973,517 15,269 slogy 282,002 8,190,031 7,508,440 1,390,604 strics 161,009 10,124,317 6,118,365 245,193 snacology 656,742 3,476,722 2,465,085 305,865 slogy and Biophysics 361,112 5,053,210 3,456,971 393,417 slatry and Behavioral Sciences 18,633 10,821,218 7,920,349 156,669 strion Oncology 36,127 667,777 367,615 14,751 slogy 1,040,493 6,317,192 5,028,545 153,840 slittation Medicine 27,482 6,126,500 4,608,507 55,175

Schedule 15 53

UW BOTHELL					
Capital and Space Planning			561,707		
UW Bothell	52,050	3,203,404	2,122,953	251,842	946,77
Total	52,050	3,203,404	2,684,660	251,842	946,77
UW FINANCE AND FACILITIES					
Capital Projects	76,754		1,490,288		
Total	76,754		1,490,288		
UW INFORMATION TECHNOLOGY					
Accessible Technology		56,598	15,678		39,02
Network Planning Deployment and Operations		16,557	4,619	(1,000)	11,54
Student Program		272,850	275,768		82,29
Total		346,005	296,065	(1,000)	132,86
UW STUDENT LIFE					
Counseling Center		14,203	22,271		6,35
No Department (Student Financial Aid)		1,165	579		
Total		15,368	22,850		6,35
UW TACOMA					
Division of Sciences and Mathematics		12,833	6,475		10,47
UW Tacoma	8,037	1,814,739	1,370,586	316,659	690,09
Total	8,037	1,827,572	1,377,061	316,659	700,56
VICE PRESIDENT FOR DEVELOPMENT		23,403	3,979		
GRAND TOTAL	45,870,218	425,475,822	455,673,594	39,951,056	246,002,53

⁽A) Expenditures for Bioengineering are shared equally between the College of Engineering and the School of Medicine.

⁽B) Some of the expenditures for Global Health are shared equally between the School of Medicine and the School of Public Health

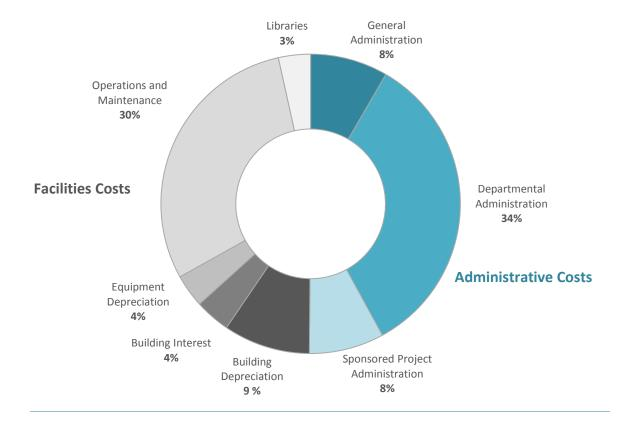
⁽C) The School of Medicine Dean's Office expenditures include expenditures for the Institute for Health Metrics and Evaluation and the Institute of Translational Health Sciences.

⁽D) Does not include expenditures under fellowship or training awards made directly to individuals by sponsoring agencies.

⁽E) Represents recovered facilities and administrative costs associated with total direct expenditures. A portion of the administrative component is returned to units as research cost recovery.

SCHEDULE 15A

BREAKDOWN OF FACILITIES AND ADMINISTRATIVE (F&A) COSTS BY MAJOR CATEGORY, FY 2013 (REFLECTS NUMBERS FROM LAST BASE YEAR, FY 2013)



In a typical year, roughly half of the University's overhead for sponsored research maintains UW facilities supporting sponsored activity, and the other half supports central and departmental sponsored activity administration. About one third of the total F&A represents administration of sponsored activity managed within Departments, Schools, and Colleges. These funds are used by Deans and Chairs to support fiscal specialists, administrators, and other staff who assist faculty with sponsored activity—including grant proposal preparation and budget management, as well as other research-related activities.

The UW received approximately \$246 million in F&A cost reimbursements in FY 2015. The pie chart represents the proportion of actual overhead costs during the University's last F&A base year (FY 2013). 16.5% percent of the F&A funds represented central administrative costs used to help defray the costs of centralized research administration and compliance services, such as Research Accounting and Analysis, Human Resources, Payroll, Purchasing, Office of Research, Office of Sponsored Programs and the Human Subjects Division. Of the 50% spent on Facilities, a little more than half was spent on

operations and maintenance of existing sponsored activity space, including paying for such costs as utilities, hazardous materials disposal, and janitorial services. The remainder paid for repairs and renovation of buildings, 'debt service' (interest) on new buildings, major equipment repair and replacement, and support for the libraries.

The PI's School or College generally receives about one third of F&A costs through the Research Cost Recovery (RCR) allocation. These funds are used at the discretion of the Dean and Chairs to support research in their units, as noted to the left.

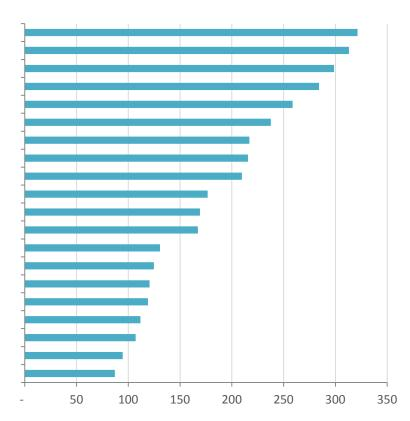
F&A cost reimbursements are related to University expenditures. When the UW develops its budget for a biennium, it starts with an estimate of the total revenues available for that biennium, including State funding, tuition, F&A cost reimbursement, and interest and investment income. All these funding sources are combined to pay the UW's operating expenses, including F&A costs related to research and other sponsored agreements.

For more information about F&A costs, see: www.uw.edu/research/osp/gim/gim13.html

Schedule 15a 55

UNIVERSITY FULL-TIME EQUIVALENTS (FTE) PAID FROM GRANT AND CONTRACT FUNDS, FY 2015

SENIOR FELLOW RESEARCH COORDINATOR **RESEARCH SCIENTIST/ENGINEER 3** RESEARCH ASSOCIATE PREDOCTORAL RESEARCH ASSOCIATE 2 RESEARCH SCIENTIST/ENGINEER 2 SENIOR FELLOW--TRAINEE PREDOCTORAL RESEARCH ASSOCIATE 1 RESEARCH SCIENTIST/ENGINEER 4 RESEARCH SCIENTIST/ENGINEER 1 RESEARCH ASSISTANT PROFESSOR STUDENT ASSISTANT PROFESSOR WITHOUT TENURE RESEARCH SCIENTIST/ENGINEER-SENIOR PROGRAM OPERATIONS SPECIALIST RESEARCH CONSULTANT ASST PROFESSOR WITHOUT TENURE ASSOC PROFESSOR WITHOUT TENURE SENIOR COMPUTER SPECIALIST



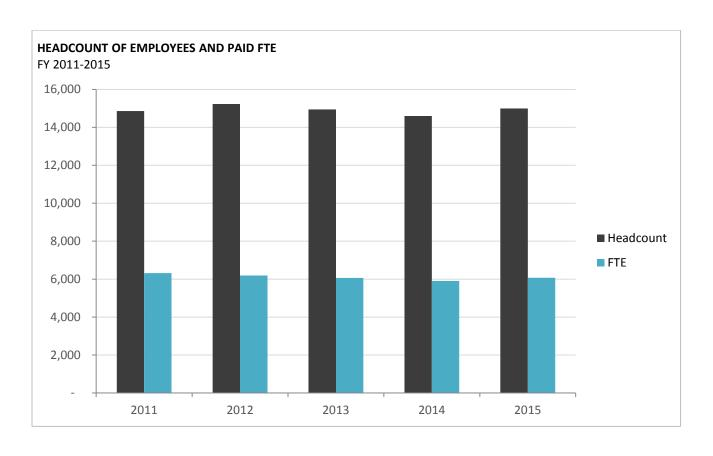
TOP 20 BY TITLE

Title	Sum of FTE
SENIOR FELLOW	321
RESEARCH COORDINATOR	313
RESEARCH SCIENTIST/ENGINEER 3	299
RESEARCH ASSOCIATE	284
PREDOCTORAL RESEARCH ASSOCIATE 2	259
RESEARCH SCIENTIST/ENGINEER 2	238
SENIOR FELLOWTRAINEE	217
PREDOCTORAL RESEARCH ASSOCIATE 1	216
RESEARCH SCIENTIST/ENGINEER 4	210
RESEARCH SCIENTIST/ENGINEER 1	177
RESEARCH ASSISTANT	169
PROFESSOR	167
STUDENT ASSISTANT	131
PROFESSOR WITHOUT TENURE	125
RESEARCH SCIENTIST/ENGINEER-SENIOR	121
PROGRAM OPERATIONS SPECIALIST	119
RESEARCH CONSULTANT	112
ASST PROFESSOR WITHOUT TENURE	107
ASSOC PROFESSOR WITHOUT TENURE	95
SENIOR COMPUTER SPECIALIST	87

CONTINUED

SALARY TYPES	2011	2012	2013	2014	2015
Staff Salaries	\$187,521,203	\$186,928,761	\$185,796,220	\$187,795,561	\$194,423,903
Graduate Student Salaries	\$35,606,362	\$34,157,765	\$33,211,711	\$34,014,995	\$35,608,005
Faculty Salaries	\$154,099,887	\$151,794,921	\$152,026,138	\$152,668,751	\$155,685,158
Hourly Salaries	\$17,767,306	\$18,585,035	\$18,271,810	\$18,272,395	\$17,658,369
Other Wages and Salaries	\$25,774,769	\$24,341,224	\$23,970,852	\$22,744,291	\$22,100,386
GRAND TOTAL	\$420,769,527	\$415,807,706	\$413,276,730	\$415,495,993	\$425,475,822

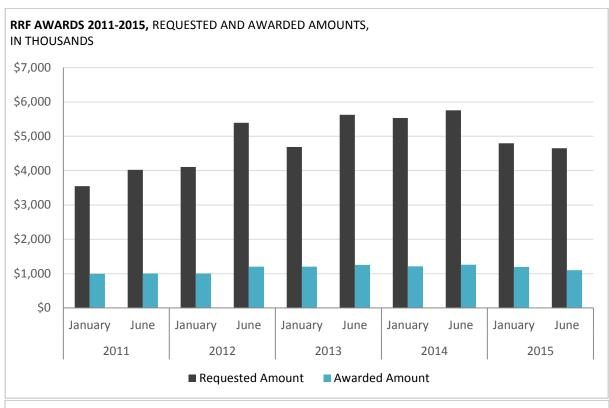
FISCAL YEAR	SUM OF PAID FTE	HEADCOUNT
2011	6,318	14,865
2012	6,191	15,236
2013	6,062	14,944
2014	5,900	14,596
2015	6,068	14,996

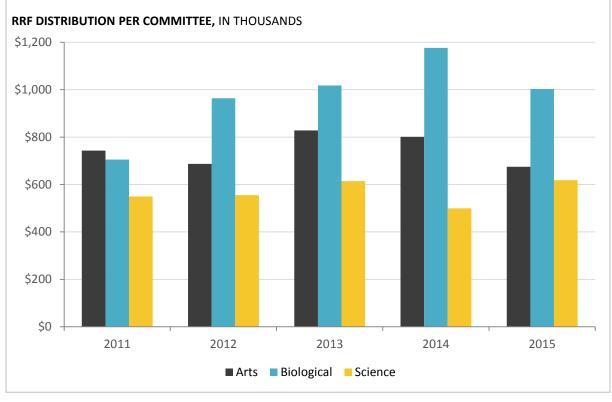


Schedule 16 57

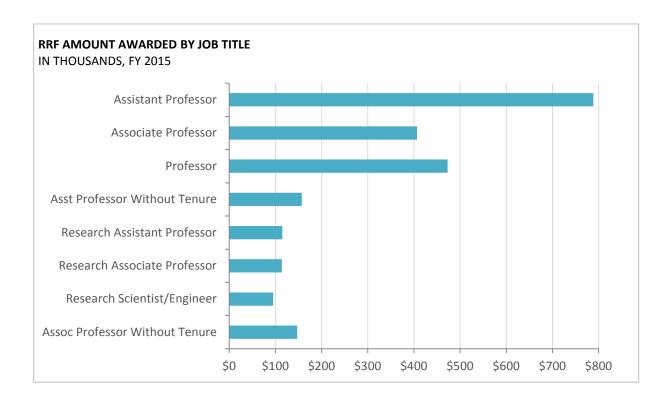
ROYALTY RESEARCH FUND AWARDS, JANUARY 2011 – SEPTEMBER 2015

The Royalty Research Fund (RRF) program is funded from royalty and licensing fee income generated by the University's technology transfer program. The RRF has made awards twice yearly since Spring 1992. The RRF welcomes proposals with budgets up to \$40,000.





CONTINUED



SCHEDULE 18DIRECT EXPENDITURES FROM SPECIAL STATE PROVISOS, CLASSIFIED AS ROF 19S

College and Department	2013	2014	2015
COLLEGE OF ENGINEERING			
Aeronautics and Astronautics	887,780	1,057,918	1,314,864
Bioengineering	73,285	-	-
Civil and Environmental Engineering	73,815	-	-
Electrical Engineering	105,868	89,474	82,537
Materials Science and Engineering	-	-	99,456
Mechanical Engineering	293,433	249,353	51,446
Total	1,434,181	1,396,745	1,548,303
COLLEGE OF THE ENVIRONMENT			
College of the Environment Initiatives	-	261,839	1,220,354
Earth and Space Sciences	49,850	-	-
Environmental and Forest Sciences	203,355	171,629	218,371
Joint Institute for the Study of the Atmosphere and Ocean	-	-	-
Marine Programs Office	-	93,010	206,990
Total	253,205	526,478	1,645,716
OFFICE OF RESEARCH			
Applied Physics Laboratory	-	44,146	293,661
Total		44,146	293,661

GRAND TOTAL	1,687,386	1,967,368	3,487,679

[•] These provisos are technically not sponsored projects. However, these funds are restricted funds from Washington State that are designated for research.

APPENDIX 1: Notes and Definitions

- 1. Proposals: Proposals for research projects are submitted by UW on behalf of principal investigators or program directors in response to sponsors' requests for proposals. They are the official requests for support, are generally competitive and do not guarantee funding. Proposals may be submitted to federal, state and other governmental agencies, not-for-profit foundations, private industry and business, and other academic institutions. The number of awards requested will significantly exceed the number of awards received in a given year.
- 2. Awards: Awards are received by the University in response to submitted proposals. Rarely are projects funded without a formal request in the form of a proposal. Generally, awards are received either as grants or contracts and represent financial resources that have become available for covering the cost of research, service, or education and training. The award numbers do not include student loans, gifts to the UW or to the UW Foundation, or student financial aid data. Note: Award amounts for previous fiscal years may be adjusted to reflect data changes in the UW's System to Administer Grants Electronically (SAGE).
- **3. Expenditures:** These represent completed financial transactions against the award funds. Generally, the total grant and contract expenditures for a given fiscal year will be reasonably related to the total grant and contract awards in the preceding year or two. The term direct expenditures as used in this report covers only those costs incurred in direct support of the specific project. Indirect Costs or Facilities and Administrative (F&A) costs are those incurred centrally by the University as reimbursement for centrally expended funds in support of the externally sponsored project. F&A costs in no way include any profit or revenue over expenses but are the real costs of supporting the research effort that are not specifically identified for each project (for example, heat, electricity and water). Our standard rates are negotiated with DHHS.
- **4. International Support:** A significant proportion of the awards and expenditures include support for research, training programs, fellowships, conferences, capacity building and other special purposes in the global arena. Of particular significance is the growth in the University's awards for international research and training. With the development of the Global Support Project, the UW has become a national leader in establishing the infrastructure necessary to carry out global projects. The UW, under the auspices of the Global Support Project, established *UWorld*, the foundation that enables UW to carry out significant programs in countries around the globe and has attained international recognition for its

- administrative support of global research and service. The UW also receives awards and sub-awards from international sponsors in countries around the world.
- **5. Centers or Institutes:** The University has many departmental, interdepartmental, interschool and centrally administered research centers and institutes. These entities assist the University in carrying out its teaching, research, and public service missions; they are especially valuable in facilitating and supporting interdisciplinary research. The award and expenditure schedules in this report include sponsored programs at centers and institutes throughout the University but their activities are not specifically identified by unit in this report. In some cases, direct funding to a center or institute is shown under the heading *Special Programs*. But in many instances, awards and expenditures reported under the regular academic departments are related to one or more of the University's centers or institutes.
- **6. Proposal and Award Data:** This data is extracted from the Research Administration Data cube.
- 7. Clinical Trial Data: In support of the UW mission to carry out research and service to enhance quality of life, UW participates in national and international clinical trials. These trials are carried out under Institutional Review Board (IRB) approval and are closely monitored by UW compliance offices to ensure protection of human participants in the trials.
- **8. Direct vs. Originating Sponsor:** A direct sponsor can refer to a sponsor who is subcontracting funds to the UW from an originating sponsor. The originating sponsor is the original source of funds.

Graphs and Schedules

The Schedules in this report include data on 1) Proposals submitted, 2) Awards received, and 3) Expenditures made against the awards. The Office of Research and the Grant and Contract Accounting Office track and report on the data relating to proposal submission and awards.

It is important to note that schedules reporting the award data represent only funds received by the UW through the sponsored projects office. Unless otherwise noted, Sponsored Project awards are independent of funds received by the University through legislative appropriations for its core educational mission and independent of philanthropic gifts received from donors.

Appendix 1 63

APPENDIX 2: Sources of Funds (Agencies and Organizations) in Schedules 1 and 3

FEDERAL

DEPARTMENT OF AGRICULTURE

Cooperative State Research, Education, and Extension Service

(CSREES)

US Department of Agriculture (USDA)

US Forest Service

DEPARTMENT OF COMMERCE

National Institute of Standards and Technology (NIST)

National Marine Fisheries Service (NMFS)

National Oceanic and Atmospheric Administration (NOAA)

US Department of Commerce

DEPARTMENT OF DEFENSE

Air Force Office of Scientific Research (AFOSR)

Air Force Research Laboratory (AFRL)

DARPA Advanced Technology Office (ATO)

DARPA Defense Sciences Office

DARPA Microsystems Technology Office (MTO)

Defense Advanced Research Projects Agency (DARPA)

Defense Threat Reduction Agency (DTRA)

National Reconnaissance Office (NRO)

National Security Agency (NSA)

Naval Research Laboratory

Naval Surface Warfare Center

NSA Mathematical Sciences Program (MSP)

Office of Naval Research (ONR)

Strategic Environmental Research and Development Program (SERDP)

US Air Force

US Army

US Army Corps of Engineers (USACE)

US Army Engineer Research and Development Center (ERDC)

US Army Medical Research and Materiel Command (USAMRMC)

US Army Research Office (ARO)

US Department of Defense (DOD)

US Navy

DEPARTMENT OF EDUCATION

Institute of Education Sciences (IES)

Office of Special Education and Rehabilitative Services (OSERS)

US Department of Education (DOEd)

DEPARTMENT OF ENERGY

Bonneville Power Administration (BPA)

Los Alamos National Laboratory

National Nuclear Security Administration (NNSA)

Pacific Northwest National Laboratory (PNNL)

US Department of Energy (DOE)

DEPARTMENT OF HEALTH AND HUMAN SERVICES

Administration for Children and Families (ACF)

Agency for Healthcare Research and Quality (AHRQ)

Agency for Toxic Substances and Disease Registry (ATSDR)

Centers for Disease Control and Prevention (CDC)

Centers for Medicare and Medicaid Services (CMS)

Food and Drug Administration (FDA)

Health Resources and Services Administration (HRSA)

Indian Health Service (IHS)

John E Fogarty International Center (FIC)

National Cancer Institute (NCI)

National Center for Advancing Translational Sciences (NCATS)

National Center for Complementary and Alternative Medicine

(NCCAM)

National Eye Institute (NEI)

National Heart, Lung, and Blood Institute (NHLBI)

National Human Genome Research Institute (NHGRI)

National Institute for Occupational Safety and Health (NIOSH) National Institute of Allergy and Infectious Diseases (NIAID)

National Institute of Arthritis and Musculoskeletal and Skin Diseases

(NIAMS

National Institute of Biomedical Imaging and Bioengineering (NIBIB) National Institute of Child Health and Human Development (NICHD)

National Institute of Dental and Craniofacial Research (NIDCR)

National Institute of Diabetes and Digestive and Kidney Diseases (NIDDK)

National Institute of Environmental Health and Science (NIEHS)

National Institute of General Medical Sciences (NIGMS)

National Institute of Mental Health (NIMH)

National Institute of Neurological Disorders and Stroke (NINDS)

National Institute of Nursing Research (NINR)

National Institute on Aging (NIA)

National Institute on Alcohol Abuse and Alcoholism (NIAAA)

National Institute on Deafness and Other Communication Disorders

(NIDCD)

National Institute on Drug Abuse (NIDA)

National Institute on Minority Health and Health Disparities (NIMHD)

National Institutes of Health (NIH)
National Library of Medicine (NLM)

Office of the Director (OD)

Substance Abuse and Mental Health Services Administration

(SAMHSA)

US Administration on Aging (AoA)

US Department of Health and Human Services (DHHS)

DEPARTMENT OF THE INTERIOR

Bureau of Land Management (BLM)

Bureau of Reclamation

National Park Service (NPS)

The Intelligence Advanced Research Projects Activity (IARPA)

US Fish and Wildlife Service (FWS)

US Geological Survey (USGS)

DEPARTMENT OF TRANSPORTATION

Federal Aviation Administration (FAA) Federal Highway Administration (FHWA)

National Highway Traffic Safety Administration (NHTSA)

US Department of Transportation

DEPARTMENT OF VETERANS AFFAIRS

US Department of Veterans Affairs (VA)

VA Puget Sound Health Care System (VAPSHCS)

VA Veterans Health Administration (VHA)

Environmental Protection Agency

ENVIRONMENTAL PROTECTION AGENCY (EPA)

EPA Office of Research and Development (ORD)

NATIONAL AERONAUTICS AND SPACE ADMINISTRATION

Jet Propulsion Laboratory

NASA Institute for Advanced Concepts (NIAC)

National Aeronautics and Space Administration (NASA)

NATIONAL SCIENCE FOUNDATION

National Science Foundation (NSF)

OTHER FEDERAL

Administration for Community Living (ACL)

AmeriCorps

Bureau of Justice Assistance (BJA)

Congressionally Directed Medical Research Programs (CDMRP)

DARPA Strategic Technical Office

Federal Emergency Management Agency (FEMA)

Institute of Museum and Library Services (IMLS)

Internal Revenue Service (IRS)

National Endowment for the Arts (NEA)

National Endowment for the Humanities (NEH)

National Institute of Justice (NIJ)

Naval Facilities Engineering Command (NAVFAC)

Naval Medical Logistics Command Naval Sea Systems Command Office of Adolescent Health

Office of National Drug Control Policies (ONDCP)

Peace Corps

Smithsonian Institution

State and Federal Contractors Water Agency (SFCWA)

TriService Nursing Research Program

US Army Medical Research Acquisition Activity
US District Court, District of Massachusetts
US Agency for International Development (USAID)

US Coast Guard

US Department of Homeland Security (DHS)

US Department of Housing and Urban Development (HUD)

US Department of State

Western Pacific Regional Fishery Management Council

NON-FEDERAL

ASSOCIATIONS AND NON-PROFITS

Academy of Applied Science Academy of Prosthodontics

Acerta Pharma

Agency for Defense Development, Ministry of National Defense

Alaska Ocean Observing System (AOOS) Allen Institute for Brain Research

Alliance for Education

Alliance for Lupus Research (ALR), Inc.

ALS Association (ALSA) ALS Therapy Alliance Alzheimer's Association America for Bulgaria Foundation American Academy of Audiology

American Academy of Audiology

American Academy of Fixed Prosthodontics

American Academy of Otolaryngology-Head and Neck Surgery (AAO-

HNS)

American Academy of Pediatric Dentistry (AAPD)

American Academy of Pediatrics (AAP)

American Association for the Advancement of Science (AAAS)

American Association of Endodontists (AAE)

American Bar Association

American Board of Family Medicine (ABFM)

American Cancer Society (ACS)
American Chemical Society (ACS)

American Chemical Society (ACS) Petroleum Research Fund

American College of Gastroenterology (ACG) American College of Radiology (ACR) American College of Sports Medicine (ACSM) American Council of Learned Societies (ACLS) American Diabetes Association (ADA)

American Educational Research Association (AERA) American Federation for Aging Research, Inc. (AFAR)

American Heart Association (AHA)

American Heart Association (AHA) Washington Affiliate

American Library Association (ALA) American Lung Association (ALA)

American Orthopaedic Society for Sports Medicine (AOSSM)

American Otological Society, Inc. (AOS)

American Pain Society (APS)

American Psychological Association (APA)

American Sexually Transmitted Disease Association (ASTDA)

American Society for Engineering Education (ASEE)
American Society of Anesthesiologists (ASA)
American Society of Civil Engineers (ASCE)
American Society of Clinical Oncology (ASCO)
American Society of Hematology (ASH)
American Sociological Association

AO Foundation

AOSpine North America

Anesthesia Quality Institute (AQI)

Arbor Research

Arctic Research Consortium of the US (ARCUS) Astrophysical Research Consortium (ARC)

Baxter Pharmaceuticals

Benaroya Research Institute at Virginia Mason Boys & Girls Clubs of South Puget Sound

Bristol Bay Regional Seafood Development Association Bristol Bay Science and Research Institute (BBSRI)

Buffalo River Watershed Alliance

Canadian Institute for Advanced Research (CIFAR)

Cancer Research Institute Catholic Health Initiatives

Center for Strategic and International Studies (CSIS)

Cerebral Palsy Foundation (Institute)

Chemring Group

Citizens United for Research in Epilepsy (CURE)

Climate Central

Coins for Alzheimer's Research Trust (CART) College of American Pathologists (CAP) Colorado Center on Law and Policy Combined Jewish Philanthropies of Boston

Committee for Children

Council on Social Work Education (CSWE)

Curetis AG

Dana-Farber Cancer Institute

DentaQuest Institute

Encore.org

Evergreen Building Products Association (EBPA)

Fenway Health
Fondation Leduca

Fred Hutchinson Cancer Research Center (FHCRC)

F-Star Alpha Limited GAVI Alliance Secretariat

Georgia Family Connection Partnership Gerontological Society of America (GSA) Gillette Children's Specialty Healthcare Global Association of Risk Professionals (GARP) Greenland Institute of Natural Resources

Group Health Research Institute
Gulf of Mexico Research Initiative (GRI)

Hannah's Hope Fund Harvard Pilgrim Health Care History of Education Society Hoosier Oncology Group

Howard Hughes Medical Institute (HHMI)

Huntington's Disease Society of America, Inc. (HDSA) Incorporated Research Institutions for Seismology (IRIS)

Institute for Sustainable Communities

Institute for Systems Biology

Institute for Working Families Indiana Community Action Association

(IN-CAA)

Institute of International Education (IIE)
Institute of Turkish Studies (ITS)

International Association of Oil Gas Producers International Association for Dental Research (IADR)

Appendix 2 63

International Health Terminology Standards Development

Organization

International Human Frontier Science Program Organization (HFSPO)

International Pacific Halibut Commission (IPHC)

International Tanker Owners Pollution Federation (ITOPF

International Whaling Commission (IWC)

Israel Institute

Jaeb Center for Health Research, Inc. (JCHR)

Kaiser Permanente Kindering Center Korea Maritime Institute

Krell Institute Kuzey Doga

Leukemia and Lymphoma Society

Lower Columbia River Estuary Partnership (LCREP)

Margaret A Cargill Philanthropies Marie Institute of Behavioral Technology Melanoma Research Alliance

Memorial Sloan Kettering Cancer Center

Movember

MultiCare Health System

Muscular Dystrophy Association (MDA) National Academy of Education National Academy of Sciences

National Alliance for Research on Schizophrenia and Depression

(NARSAD)

National Association of Student Personnel Administrators (NASPA)

National Comprehensive Cancer Network (NCCN)

National Council for Air and Stream Improvement, Inc. (NCASI)

National Council for Community Behavioral Healthcare

National Geographic Society (NGS) National Multiple Sclerosis Society (NMSS) National Physical Science Consortium (NPSC)

National Research Council

National Space Biomedical Research Institute (NSBRI)

National Writing Project (NWP)

Nikkei Concerns

Northwest Biosolids Management Association (NBMA)

Northwest Energy Efficiency Alliance

Obliteride

Online Computer Library Center, Inc. (OCLC)

Oregon Community Dental Care
Orthopaedic Trauma Association (OTA)
Parent Project Muscular Dystrophy

Patient-Centered Outcomes Research Institute (PCORI)

Peacemaker Resources

Physician Assistant Education Association (PAEA)

Prince William Sound Science Center

Prism Skylabs

Puget Sound Blood Center (PSBC)

Pulmonary Hypertension Association (PHA)

Radio Free Asia

Research to Prevent Blindness (RPB) Rural Development Institute Russkiy Mir Foundation Satellite Healthcare

Seattle Biomedical Research Institute (SBRI)

Seattle Children's Hospital (CH)

Seattle Children's Hospital Research Institute

Seattle Children's Research Institute

Seattle Institute for Biomedical and Clinical Research (SIBCR)

Seaver Institute

SEIU Healthcare NW Training Partnership

Silicon Wafer Engineering and Defect Science (SIWEDS)

Skagit Climate Science Consortium Society for Conservation Biology (SCB) Society for Psychophysiological Research (SPR) Society of Cardiovascular Anesthesiologists (SCA)

Society of Family Planning (SFP) Southwest Oncology Group (SWOG) Surgical Infection Society (SIS) Swiss National Science Foundation

The Company of Biologists

The Leona M. and Harry B. Helmsley Charitable Trust

The Nature Conservancy

The Partnership for Quality Medical Donations

TIAA-CREF Institute
Tufts Medical Center
United Nations

United Way Association of South Carolina Universities Research Association, Inc. (URA)

Veritox, Inc. / GT Engineering

Wellcome Trust

Western Forestry and Conservation Association Western Group on Educational Affairs (WGEA)

World Health Organization (WHO)

World Wildlife Fund FOUNDATIONS

AAA Foundation for Traffic Safety

AAO-HNS Foundation

AGC of Washington Education Foundation

Alfred P. Sloan Foundation

Alpha Foundation for the Improvement of Mine Safety and Health

Alpha-1 Foundation

American Association of Immunologists

American Foundation for AIDS Research (AmFAR)
American Foundation for Suicide Prevention (AFSP)
American Hearing Research Foundation (AHRF)
American Surgical Association Foundation
American Urological Association Foundation
American Veterinary Medical Foundation (AVMF)

America's ToothFairy

Andrew W. Mellon Foundation Anesthesia Patient Safety Foundation

Arnold P. Gold Foundation
Arthritis Foundation

Association of Community Heath Nursing Educators

AUR Research and Education Foundation

Autism Science Foundation (ASF)

Autism Speaks

Barth Syndrome Foundation (BSF)

Bezos Family Foundation

Bill and Melinda Gates Foundation

Bloomberg Philanthropies Branta Foundation Inc.

Breast Cancer Research Foundation

BrightFocus Foundation
Bullitt Foundation
Burroughs Wellcome Fund
Cambia Health Foundation
Carnegie Corporation of New York

Casey Family Programs

Charles and Helen Schwab Foundation

Charles and Lynn Schusterman Family Foundation

Charles Koch Foundation

Children's Trust for of Oregon Foundation

Conquer Cancer Foundation Cooley's Anemia Foundation COPIC Medical Foundation Craig H. Neilsen Foundation Crown Family Foundation Cystic Fibrosis Foundation

Damon Runyon Cancer Research Foundation Daniel E. Stuntz Memorial Foundation David and Lucile Packard Foundation

Dermatology Foundation Dolores Zohrab Liebmann Fund Dr. Anthony Volpe Research Center

Dr. Theo and Friedl Schoeller Research Center for Business and

Society Elaine Alego

Emergency Medicine Foundation

Fetzer Institute Firland Foundation

Firland Sheltered Workshop Foundation Focused Ultrasound Surgery Foundation (FUSF)

Foundation Fighting Blindness Foundation for Surgical Fellowships

Foundation for the National Institutes of Health (FNIH)

Freeman Foundation

Fundacion San Carlos de Maipo

Genentech Foundation for Growth and Development

George Lucas Educational Foundation Gordon and Betty Moore Foundation **Greenwall Foundation**

Hearing Health Foundation Heart & Stroke Foundation of Canada Henry M. Jackson Foundation Idera Pharmaceuticals James McKeen Cattell Fund

James S. McDonnell Foundation

Jane Coffin Childs Memorial Fund for Medical Research

Jim Casey Youth Opportunities Initiative, Inc.

John A. Hartford Foundation

John D. and Catherine T. MacArthur Foundation

John Templeton Foundation Josiah Macy Jr. Foundation

Juvenile Diabetes Research Foundation International

Kenilworth Fund

Kenneth Rainin Foundation **Knights Templar Eye Foundation**

LAM (Lymphangioleiomyomatosis) Foundation

Laura and John Arnold Foundation

Leakey Foundation LGMD2i Research Fund

Life Sciences Research Foundation

Living Heart Foundation

Loeb Classical Library Foundation

Long Live the Kings

Lucile Packard Foundation for Children's Health

Lymphoma Research Foundation (LRF) M.J. Murdock Charitable Trust

MAC AIDS Fund

Marguerite Casey Foundation Medic One Foundation Medtronic Foundation Mend a Heart Foundation MetLife Foundation

Michael J. Fox Foundation for Parkinson's Research

Missouri Health Connection Mule Deer Foundation

National Geographic Education Foundation

Nellie Mae Education Foundation

North Star Foundation

OMeGA Medical Grants Association LLC

Oral Health Nursing Education and Practice (OHNEP) Orthopaedic Research and Education Foundation

Paul G. Allen Family Foundations

Pew Charitable Trusts PhRMA Foundation

Plastic Surgery Educational Foundation

Prostate Cancer Foundation

Qiagen

Rally Foundation For Childhood Cancer Research

Rare Disease Foundation

Research Corporation for Science Advancement (RCSA)

Rheumatology Research Foundation Robert Wood Johnson Foundation RSNA Research and Education Foundation

Russell Family Foundation Russell Sage Foundation

Safari Club International Foundation

Safeway Foundation

Sarcoma Foundation of America

Satterberg Foundation Seattle Foundation

Simons Foundation Autism Research Initiative

Smith Richardson Foundation

Society for Vascular Surgery Foundation (SVS) Society of Infectious Diseases Pharmacists

Software AG Foundation Spencer Foundation Stuart Foundations

Susan G. Komen Breast Cancer Foundation

Swim Across America Taub Family Foundation Inc The Archstone Foundation The AVI CHAI Foundation

The Collins Fund

The Doctors Company Foundation

The Emily Davie and Joseph S. Kornfeld Foundation

The Heinz Endowments The Heising-Simons Foundation The Livestrong Foundation

The Paul G. Allen Family Foundation

The Simons Foundation

The Susan Thompson Buffett Foundation The V Foundation for Cancer Research

Thrasher Research Fund **Tides Foundation** Tula Foundation

United Nations Foundation

United Way of Metropolitan Chicago US-Israel Binational Science Foundation (BSF) W. Clement & Jessie V. Stone Foundation

W.K. Kellogg Foundation W.M. Keck Foundation Walton Family Foundation

Washington Research Foundation (WRF)

Wilburforce Foundation

William and Flora Hewlett Foundation

William Penn Foundation William T. Grant Foundation

Woodrow Wilson National Fellowship Foundation

X Prize Foundation **INDUSTRY**

Abbott Fund **Abbott Laboratories** Abbott Molecular Inc.

ABBVIE INC.

Actelion Pharmaceuticals US, Inc.

Acucela, Inc. Acumed

Adaptive Biotechnologies Corporation

Alere, Inc.

Alexion Pharmaceuticals, Inc. Align Technology, Inc.

Allen Institute for Artificial Intelligence

Allergan, Inc. Amazon.com, Inc.

American Medical Systems, Inc.

Amgen, Inc. Angiochem Ansun Biopharma

Applied Pavement Technology (AP Tech)

Ardea Biosciences, Inc.

Arthrex, Inc.

Arup North America Ltd ASTA Medica GmbH AstaMed, Inc.

Astellas Pharma US, Inc.
Astellas Pharma, Inc.
AstraZeneca International
AstraZeneca Pharmaceuticals, LP
Audentes Therapeutics, Inc.
Axio Research Corporation

Axogen Inc.

Baxter Healthcare Corporation

Daxter He

Bayer Health Care Pharmaceuticals USA Bayer HealthCare Pharmaceuticals

Bayer, Inc. Biogen Idec, Inc.

BioMarin Pharmaceutical, Inc.

Biomerieux, Inc. BlackRock

Boehringer Ingelheim Corporation Boehringer Ingelheim International GmbH Boehringer Ingelheim RCV GmbH & Co KG

Boeing Company

Boston Scientific Corporation BP Exploration & Production Inc.

Bracco, SpA

Bristol-Myers Squibb Company

BTG International Inc

CableLabs

California Ridge Wind Energy LLC Cambridge Systematics, Inc. Canadian Light Source Inc

Capricor Inc CardioKinetix, Inc. Carl Zeiss, Inc.

Cascade Timber Consulting, Inc.

Castle Biosciences, Inc. Celgene Corporation

Cepheid

Cetacean Research Technology

CH2M HILL

Chevron Corporation CIRTEC Medical Systems Claret Medical, Inc. Clearfork Bioscience, Inc. Clovis Oncology

Cortana Corporation Covance, Inc. Covidien, Inc. cSterling Technologies Cyberonics, Inc.

Cystic Fibrosis Foundation Therapeutics, Inc

Cytori Therapeutics, Inc.

Dendreon Corporation

DePuy Synthes Orthopaedics, Inc

DePuy, Inc.

DMG Dental Material Gesellschaft mbH

Dual Therapeutics, LLC
Edwards Lifesciences
Ekso Bionics, Inc
Electrical Geodesics, Inc.
Eli Lilly and Company
EMD Serono, Inc.
Emergent Biosolutions
EnergeticX.net LLC

Epoch Medical Innovations Inc.

Facebook

Faraday Pharmaceuticals, Inc.

Floyd Snider Gaussian, Inc. GE Healthcare Genentech, Inc.

General Electric Company General Motors Corporation Genocea Biosciences Genomic Health

Gen-Probe, Inc.
Genzyme Corporation

 ${\sf GGLO\ Architecture,\ Interior\ Design,\ Landscape\ Architecture\ \&\ Urban}$

Design, LLC Gilead Sciences, Inc.

GlaxoSmithKline Biologicals SA

GlaxoSmithKline, Inc. GlycoMimetics Inc Google Research Awards Gravity Consulting LLC

Guerbet Halozyme, Inc. HeartWare, Inc.

Hewlett-Packard Development Company, LP High Performance Technologies, Inc. (HPTi)

Hitachi Medical Corporation Hoffmann-La Roche, Inc. Hologic, Inc. Honda North America

Igenica, Inc IGM Biosciences, Inc Immune Design Corp

InBios

Incyte Corporation
Intel Corporation

International Forestry Consultants, Inc.

InterValve

Intuitive Surgical, Inc. Inventiv Health Clinical, LLC Isis Pharmaceuticals, Inc. Janssen R&D Ireland

Janssen Research & Development, LLC

Janssen, LP

Johnson and Johnson Corporation

Juno Therapeutics

JW Pharmaceutical Corporation
Karyopharm Therapeutics
King Broadcasting Company
Kowa Pharmaceuticals America, Inc.

KPFF Consulting Engineers

Kymab Ltd

Lilly Research Laboratories Lumena Pharmaceuticals

Lung Biotechnology Inc.

Macopharma

Madrona Venture Group MagForce USA, Inc. Magic Leap Inc. Mallinckrodt, Inc. Masimo Corporation Medartis AG

Medimmune, Inc. Medivation, Inc. Medtronic, Inc. MEI Pharma

Mercator MedSystems, Inc Merck and Company, Inc. Merck Sharp & Dohme Ltd. Meridian Environmental

MethylGene, Inc Microelectronics Advanced Research Corporation (MARCO)

MicroGREEN Polymers, Inc. Microsoft Corporation

Millennium Pharmaceuticals, Inc.

Morphotek Inc.

Myriad Genetic Laboratories, Inc

Nabtesco Corporation Nanosphere, Inc Naturafrac, Inc

Nestle Healthcare Nutrition, Inc. Neurovista Holdings Inc.

New Frontier Science Division of Takeda

NovaBay Pharmaceuticals, Inc.

Novartis AG

Novartis Pharmaceuticals Corporation

Novo Nordisk A/S
Novo Nordisk US
NuSmile Pediatric Crowns
Ocean Spray Cranberries, Inc.
Ocera Therapeutics, Inc.
ONCLAVE THERAPEUTICS
OncoSec Medical Inc

Ono Pharmaceutical Company, Ltd.

Onyx Pharmaceuticals, Inc.

Orthoaccel

Ortho-McNeil Janssen Scientific Affairs, LLC

Parker Hannifin Corporation PC Trask & Associates

Pfizer US Pharmaceuticals Group

Pfizer, Inc. Pharmaxis Ltd.

Philips Healthcare (United States)
Philips Oral Healthcare, Inc.
Physio-Control Corporation
Polaris Pharmaceuticals, Inc
PRISM Pharma Co.,Ltd.
Prometheus Laboratories, Inc.

Prosoft Clinical

Revalesio, Inc.

Quark Pharmaceuticals, Inc.

Quintiles, Inc RareCyte, Inc. ResMed Corporation Retrophin

Ricoh Americas Holdings Roche Diagnostics Operations, Inc Roche Molecular Systems, Inc.

Samsung Advanced Institute of Technology Samsung Electronics Company, Inc.

Sanofi Pharmaceuticals, Inc.

Sanofi-Aventis U.S.

SC Liver Research Consortium, LLC Seafloor Investigations LLC Seattle Genetics, Inc.

Semiconductor Research Corporation (SRC)

Seragon Pharmaceuticals, Inc

Shell Oil Company

Shin Nippon Biomedical Laboratories, Ltd. (SNBL)

Siemens Corporate Research, Inc.

Solid Ventures Soligenix

Sound Metrics Corp

Spectrum Pharmaceuticals Research Corporation

SPIRATION, Inc. St. Jude Medical, Inc. Stasys Medical Corporation Stealth Peptides Incorporated

Stryker

Synology America Corp.

Synthes USA Taiho Oncology, Inc.

Takeda Global Research & Development Center, Inc. (TGRD)

Talon Innovations

Teknologic Engineering Services Tenax Therapeutics, Inc. Terumo Medical Corporation TEVA Pharmaceutical Industries, Ltd.

Theravance

Threshold Pharmaceuticals, Inc

Toray Composites, Inc.

Tornier, Inc

Trireme Medical, LLC. True North Therapeutics, Inc

UCB Pharma, Inc.

Ventana Medical Systems, Inc VentiRx Pharmaceuticals, Inc. Vertex Pharmaceuticals Incorporated

ViaCyte, Inc Waters Corporation Westat, Inc.

Weyerhaeuser Company

Willow Wood Winbond America XVIVO Perfusion, Inc

Yokogawa Electric Corporation

LOCAL GOVERNMENT

City of Seattle

City of Seattle Department of Information Technology

City of Tacoma

Confederated Tribes and Bands of the Yakama Nation Cultural Development Authority of King County (4Culture)

Federal Way School District No. 210 Hood Canal Coordinating Council

King County Department of Community and Human Services
King County Department of Natural Resources and Parks

King County Executive

King County Mental Health, Chemical Abuse and Dependency

Services Division (MHCADS) King County Superior Court

King County Wastewater Treatment Division
King County Water and Land Resources Division

Kitsap County Health District Nooksack Indian Tribe Port Gamble S'Klallam Tribe Puget Sound Regional Council

Appendix 2 67

Samish Indian Nation Seattle City Light

Seattle Office of Sustainability & Environment

Seattle Public Schools Seattle Public Utilities

Seattle-King County Department of Public Health Snohomish County Public Utility District (SNOPUD)

Sonoma County Water Agency Stillaguamish Tribe of Indians Tacoma Public Schools Tacoma Public Utilities Tukwila School District No. 406

OTHER GOVERNMENT

Administration of Basic Research Agency for Defense Development

Boise Veterans Affairs Medical Center (Boise VA) California Department of Transportation California Department of Water Resources Canadian Institutes of Health Research (CIHR)

Commonwealth Scientific and Industrial Research Organization

(CSIRO)

Department for International Development (DFID)

Department of Citrus

Engineering and Physical Sciences Research Council

European Commission

Florida Office of Insurance Regulation

Government of Manitoba Japan Foundation

Korean Meteorological Administration

Korean Research Institute of Bioscience & Biotechnology

Makah Tribal Center

Missouri Conservation Commission North Atlantic Treaty Organization (NATO)

OR OSHA, Oregon State Department of Consumer and Business

Services

Oregon Department of Forestry

 $\label{permanent} \mbox{ Permanent Commission on the Status of Women}$

Province of British Columbia

Rural Development Administration (RDA)

Social Sciences and Humanities Research Council of Canada (SSHRC)

State of Alaska State of California State of Louisiana State of Oregon

The Korean Institute for Advancement of Technology (KIAT)

STATE OF WASHINGTON

City of Forks

Office of Civil Legal Aid Puget Sound Partnership Verdant Health Commission

Washington State Board for Community and Technical Colleges

Washington State Department of Commerce Washington State Department of Ecology Washington State Department of Fish and Wildlife

Washington State Department of Health

Washington State Department of Labor and Industries Washington State Department of Natural Resources

Washington State Department of Social and Health Services (DSHS)

Washington State Department of Transportation

Washington State Division of Behavioral Health and Recovery

Washington State Health Care Authority
Washington State House of Representatives

Washington State Life Sciences Discovery Fund Authority (LSDFA)

Washington State Liquor Control Board

Washington State Office of Superintendent of Public Instruction

(OSPI)

Washington State Parks and Recreation Commission Washington State Recreation and Conservation Office (RCO) Washington Student Achievement Council (WSAC)

INSTITUTES OF HIGHER LEARNING

Auburn University California Sea Grant

Central Manchester University Hospitals NHS Foundation Trust

Columbia University Dartmouth College Duke University

Florida Atlantic University (FAU)

Georgetown University
Glasgow Caledonian University

Harvard University

Institute of Molecular and Cell Biology

Iowa State University (ISU) Johns Hopkins University (JHU)

Korea Institute of Industrial Technology (KITECH)

McGill University

Michigan Technological University

National Center for Women & Information Technology

National Sun Yat-sen University Northwestern University Ohio State University Oregon State University (OSU)

Oxfordshire Clinical Commissioning Group

Pacific Earthquake Engineering Research Center (PEER)

Rzeszow School of Business Shoreline Community College The Academy of Korean Studies

The Korean Institute for Advancement of Technology (KIST)

UC Davis Medical Center and Children's Hospital Uniformed Services University of the Health Sciences

University of Alberta

University of Arkansas for Medical Sciences

University of British Columbia University of California, Davis University of California, Santa Barbara

University of Florida University of Manchester University of Michigan, Ann Arbor University of North Carolina, Chapel Hill University of Texas Medical Branch

University of Toronto Utah State University Wake Forest University

Washington State University (WSU)

APPENDIX 3: Recreating Annual Report Information Using University of Washington Data Cubes

GENERAL NOTES ABOUT DATA IN UW'S SYSTEMS

Proposal and award data (amounts and counts) can change over time. Funding actions (for awards) can be modified and/or deleted, which could lead to an increase or decrease of awards in a previous fiscal year. Changes to proposal data are typically due to the way proposals are timestamped in SPAERC.

Expenditure data can also change over time. This is typically due to budgets being moved to different organization codes and/or budgets being reclassified into different budget type/classes.

DATA METHODOLOGIES

PROPOSAL DATA

The pool of proposal data is determined by the following filters in the Research Administration Data Cube:

- Proposal Amount and/or Count
- Originating Sponsor
- Fiscal Year
- Proposal Status include only:
 - o Approved
 - o Awarded
 - Denied by Sponsor
- Proposal Type exclude all "Non-Competing" proposals

ΔWARDS DATA

The pool of awards data is determined by the following filters in the Research Administration Data Cube:

- Award Amount and/or Count
- Originating Sponsor
- Fiscal Year

EXPENDITURE DATA

The pool of expenditure data is determined by the following filters in the Financial Activity Cube:

- Actual Expenditure Amount
- Super Class include these:
 - o ROF 31
 - o 00F 81
 - o OOF 33
- Budget Class exclude these:
 - o Affiliated Programs
 - o Clinical Medicine
 - Consulting Research Funds
 - o Fed Col Work Study
 - o Fixed Price Surplus
 - o Loans
 - Royalty Income
 - Scholarships
 - State College Work Study
- **Sub-function** exclude these:
 - o 11 (Research Services)
 - o 05 (Scholarships)
- Fund Group exclude "62"
- Fund Code exclude "836"
- Split Rules: The School of Medicine has agreements with the
 College of Engineering (for Bioengineering) and the School of
 Public Health (for Global Health) to split expenditures in certain
 organization codes. Those split rules are incorporated into the
 Annual Report, but are not reflected in the Financial Activity
 Cube. This means that the total expenditures for those units will
 be different on the Financial Activity Cube.

Appendix 3 69