VII. STANDING COMMITTEES

B. Finance, Audit and Facilities Committee

Grant and Contract Awards Summary – December 2011

RECOMMENDED ACTION:

It is the recommendation of the administration and the Finance, Audit and Facilities Committee that the Board of Regents accept the Grant and Contract Awards of \$1,000,000 or more as presented in the attached report.

Attachment
Grant and Contract Awards Summary for December 2011

Grant and Contract Awards Summary

to

The Board of Regents

of the

University of Washington

for

December 2011

Office of Research

Office of Sponsored Programs

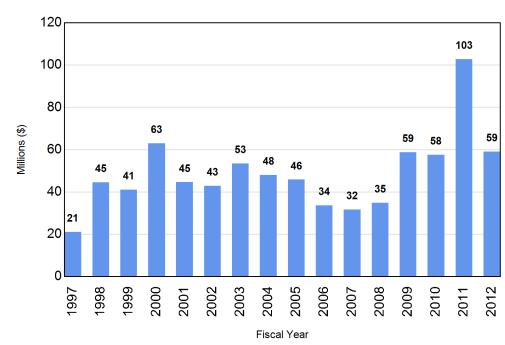
The numbers provided in this report are subject to adjustment at the time that the Annual Report of Sponsored Activity is published.

The changes would reflect modifications and additions to existing awards.

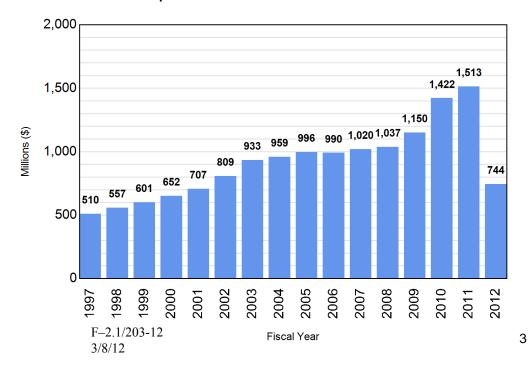
Table of Contents

Graphical Summary of Award Activity	3
Summary of Grant and Contract Awards	4
Comparison of Grants and Contract Awards by Agency	5
Comparison of Grants and Contract Awards by School/College	6
Summary of Grant Awards – Excluding Private Awards	7
Summary of Grant Awards - Private Awards	8
Summary of Contract Awards	9
Report of Grant & Contract Awards over \$1,000,000	10

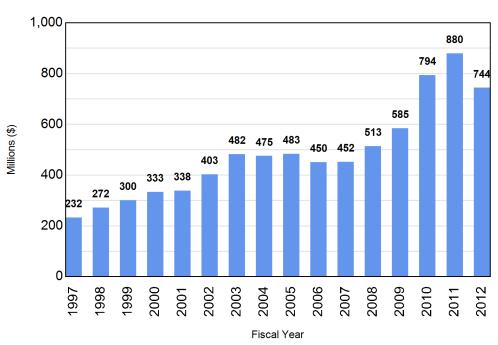
December Only Comparison of Grant & Contract Awards



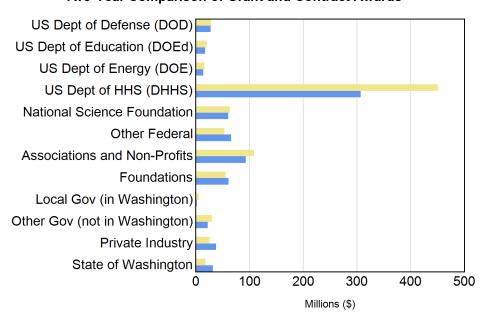
Complete Fiscal Year Comparison of Grant & Contract Awards



Fiscal Year to Date Comparison of Grant & Contract Awards



Fiscal Year to Date
Two-Year Comparison of Grant and Contract Awards



Jul-Dec FY12

Jul-Dec FY11

Summary of Grant and Contract Awards

Fiscal Year 2011-2012

	RESEARCH AND OTHER		RESEARCH AND OTHER TRAINING		TRAINING		TRAINING Total Grants and		
Month	Federal	Non-Federal	Federal	Non-Federal	Contracts				
July	\$ 72,776,120	\$ 30,196,740	\$ 7,642,882	\$ 2,388,481	\$ 113,004,200				
August	\$ 127,093,600	\$ 38,276,540	\$ 11,366,250	\$ 954,419	\$ 177,690,800				
September	\$ 141,972,200	\$ 57,712,860	\$ 8,141,800	\$ 1,267,491	\$ 209,094,400				
October	\$ 64,749,740	\$ 28,930,740	\$ 4,470,465	\$ 802,690	\$ 98,953,630				
November	\$ 30,235,620	\$ 49,313,150	\$ 772,264	\$ 5,337,309	\$ 85,658,350				
December	\$ 24,013,200	\$ 33,028,320	\$ 392,235	\$ 1,630,620	\$ 59,064,380				
FY12 to Date	\$460,840,560	\$237,458,367	\$32,785,891	\$12,381,009	\$743,465,82 7				
FY11 to Date				. , ,					
	\$555,623,911 	\$232,658,274	\$78,660,499 	\$12,554,165 	\$879,496,850 				
Over (Under) Previous Year	(\$94,783,351)	\$4,800,092	(\$45,874,608)	(\$173,156)	(\$136,031,022)				

Comparison of Grant and Contract Awards by Agency Fiscal Years 2010-2011 and 2011-2012

Agency	Jul-Dec FY11	Jul-Dec FY12
US Department of Defense (DOD)	\$ 28,806,285	\$ 27,969,610
US Department of Education (DOEd)	\$ 20,879,614	\$ 17,578,060
US Department of Energy (DOE)	\$ 16,663,087	\$ 14,100,357
US Department of Health and Human Services (DHHS)	\$ 450,993,034	\$ 307,548,944
National Science Foundation (NSF)	\$ 63,628,628	\$ 60,481,280
Other Federal	\$ 53,313,763	\$ 65,948,201
Subtotal for Federal :	\$ 634,284,410	\$ 493,626,451
Associations and Non-Profits	\$ 108,571,949	\$ 93,619,437
Foundations	\$ 55,751,396	\$ 61,421,475
Local Government (in Washington)	\$ 5,839,561	\$ 2,145,998
Other Government (not in Washington)	\$ 30,730,141	\$ 22,552,753
Private Industry	\$ 25,910,214	\$ 37,978,721
State of Washington	\$ 18,409,179	\$ 32,120,992
Subtotal for Non-Federal :	\$ 245,212,439	\$ 249,839,376
Grand Total :	\$ 879,496,850	\$ 743,465,827

(\$ 136,031,022) Amount of Increase (Decrease):

(15.5 %) Percent of Increase (Decrease):

Comparison of Grant and Contract Awards by School/College Fiscal Years 2010-2011 and 2011-2012

School/Colle	ge		Jul-Dec FY11	Jul-Dec FY12
Upper				
Campus	Architecture and Urban Planning		\$ 1,737,338	\$ 462,764
	Arts and Sciences		\$ 53,567,662	\$ 46,192,779
	College of the Environment		\$ 83,092,151	\$ 93,859,909
	Director of Libraries		\$ 282,381	\$ 5,336,571
	Education		\$ 16,604,642	\$ 12,122,944
	Educational Outreach		\$ 175,000	\$ 50,000
	Engineering		\$ 63,304,439	\$ 57,538,189
	Evans School of Public Affairs		\$ 1,490,069	\$ 1,201,725
	Executive Vice President		\$ 236,340	\$ 19,981
	Foster School of Business		\$ 1,103,215	\$ 282,543
	Graduate School		\$ 929,500	\$ 3,130,591
	Information School		\$ 1,414,374	\$ 3,291,236
	Law		\$ 1,943,206	\$ 3,422,803
	Office of Research		\$ 36,499,057	\$ 24,073,711
	Provost			\$ 29,468
	Social Work		\$ 14,696,941	\$ 11,389,457
	Undergraduate Education		\$ 1,573,269	\$ 934,534
	VP Minority Affairs		\$ 6,597,431	\$ 9,028,976
	VP Student Life		\$ 20,715	\$ 46,000
		Subtotal :	\$ 285,267,730	\$ 272,414,180
Health				
Sciences	Dentistry		\$ 2,050,145	\$ 1,972,715
	Medicine		\$ 435,772,820	\$ 354,484,866
	Nursing		\$ 11,525,545	\$ 7,622,913
	Pharmacy		\$ 10,754,851	\$ 15,662,147
	Public Health		\$ 113,273,327	\$ 60,872,352
		Subtotal :	\$ 573,376,688	\$ 440,614,993
Special				
Programs	Alcohol and Drug Abuse Institute	;	\$ 2,973,845	\$ 2,228,613
	CHDD Administration		\$ 4,320,852	\$ 5,951,078
	Hall Health Primary Care Center		\$ 283,155	
	Regional Primate Center		\$ 6,553,080	\$ 18,217,518
		Subtotal :	\$ 14,130,932	\$ 26,397,209
Other UW				
Campuses	Bothell		\$ 1,522,464	\$ 2,944,489
	Tacoma		\$ 5,199,036	\$ 1,094,956
		Subtotal :	\$ 6,721,500	\$ 4,039,445

School/College Jul-Dec FY11 Jul-Dec FY12

Grand Total: \$

\$ 879,496,850

\$ 743,465,827

Summary of Grant Awards

Fiscal Year 2011-2012

Excluding private awards from Foundations, Industry, Associations and Others

	RESEARCH	RESEARCH AND OTHER		ER TRAINING	
Month	Federal	Non-Federal	Federal	Non-Federal	Total Grants
July	\$ 71,450,980	\$ 5,019,858	\$ 7,510,674	\$ 126,824	\$ 84,108,340
August	\$ 120,682,900	\$ 2,948,988	\$ 11,366,250	\$ 314,640	\$ 135,312,800
September	\$ 138,011,500	\$ 9,825,795	\$ 8,121,800	\$ 172,830	\$ 156,131,900
October	\$ 55,634,390	\$ 8,875,251	\$ 4,470,465	\$ 255,199	\$ 69,235,300
November	\$ 21,802,560	\$ 2,942,820	\$ 772,264	\$ 4,077,087	\$ 29,594,730
December	\$ 21,360,280	\$ 2,630,255	\$ 392,235	\$ 300,964	\$ 24,683,730
Year to Date	\$ 428,942,600	\$ 32,242,970	\$ 32,633,680	\$ 5,247,544	\$ 499,066,800

Summary of Grant Awards

Fiscal Year 2011-2012

Private awards from Foundations, Industry, Associations and Others

Month	RESEARCH AND OTHER	TRAINING	Total Grants
July	\$ 21,192,800	\$ 165,382	\$ 21,358,180
August	\$ 20,388,870	\$ 425,819	\$ 20,814,690
September	\$ 37,401,440	\$ 1,061,446	\$ 38,462,890
October	\$ 15,415,300	\$ 515,275	\$ 15,930,570
November	\$ 39,275,490	\$ 901,444	\$ 40,176,930
December	\$ 21,148,490	\$ 758,289	\$ 21,906,780
Year to Date	\$ 154,822,400	\$ 3,827,655	\$ 158,650,000

Summary of Contract Awards

Fiscal Year 2011-2012

	RESEARCH	AND OTHER	TRAII	Total	
Month	Federal	Non-Federal	Federal	Non-Federal	Contracts
July	\$ 1,325,143	\$ 3,984,090	\$ 132,208	\$ 2,096,275	\$ 7,537,716
August	\$ 6,410,709	\$ 14,938,690	\$ 0	\$ 213,960	\$ 21,563,360
September	\$ 3,960,724	\$ 10,485,630	\$ 20,000	\$ 33,215	\$ 14,499,570
October	\$ 9,115,353	\$ 4,640,188	\$ 0	\$ 32,216	\$ 13,787,760
November	\$ 8,433,068	\$ 7,094,843	\$ 0	\$ 358,778	\$ 15,886,690
December	\$ 2,652,925	\$ 9,249,576	\$0	\$ 571,367	\$ 12,473,870
Year to Date	\$ 31,897,920	\$ 50,393,010	\$ 152,208	\$ 3,305,811	\$ 85,748,950

Report of Grant and Contract Awards of \$1,000,000 or More

December 2011

Requiring action of

The Board of Regents

of the

University of Washington

Office of Research

Office of Sponsored Programs

US Departme	ent of Defense (DOD)		
US Army	Research Office (ARO)		
То:	Pedro Morais Domingos, Associate Profess Computer Science & Eng	or	\$ 1,250,000
For:	A Unified Approach to Abductive Inference		
Eff:	6/2/2008	Classified: No	
Total	for US Army Research Office (ARO):		\$ 1,250,000
Total for	US Department of Defense (DOD):		\$ 1,250,000
US Departme	ent of Health and Human Services (DHHS)		
National	Institutes of Health (NIH)		
To:	Ann Collier, Professor Department Of Medicine		\$ 1,051,534
For:	University of Washington Clinical HIV Integr	ated Research Program	
Eff:	12/1/2011	Classified: No	
To:	Bruce M. Psaty, Professor Department Of Medicine		\$ 1,141,810
For:	CHS Events Follow-Up Study		
Eff:	12/1/2011	Classified: No	
Natio	nal Human Genome Research Institute (NHGF	RI)	
To:	Deborah Nickerson, Professor Genome Sciences		\$ 1,950,000
For:	UW Center for Mendelian Genomics		
Eff:	12/5/2011	Classified: No	
	Total for National Human Genome Researc	h Institute (NHGRI):	\$ 1,950,000
Natio	nal Institute of Diabetes and Digestive and Kid	ney Diseases (NIDDK)	
To:	Steven Kahn, Professor Department Of Medicine		\$ 1,172,760
For:	Diabetes Endocrinology Research Center		
Eff:	12/1/2011	Classified: No	
	Total for National Institute of Diabetes and I Diseases (NIDDK):	Digestive and Kidney	\$ 1,172,760
Total	for National Institutes of Health (NIH):		\$ 5,316,104
Total for	US Department of Health and Human Service	ces (DHHS):	\$ 5,316,104
Total for Fed	eral:		\$ 6,566,104
al Public Grar	nts:		\$ 6,566,104

Detail of Private Grant Awards

Associations and Non-Profits

Associations and	u 14011-F10111.5		
Fred Hut	chinson Cancer Research Center (FHCRC)		
То:	John Slattery, Associate Dean Principal Accts		\$ 1,050,973
For:	Cancer Consortium Biospecimen Program		
Eff:	9/2/2011	Classified: No	
Total	for Fred Hutchinson Cancer Research Center	(FHCRC):	\$ 1,050,973
Group He	ealth Research Institute		
To:	Paul K Crane, Asst Professor Department Of Medicine		\$ 1,017,524
For:	Alzheimer's Disease Patient Registry		
Eff:	9/1/2011	Classified: No	
Total	for Group Health Research Institute:		\$ 1,017,524
Total for Ass	ociations and Non-Profits:		\$ 2,068,497
Foundations			
Bill and I	Melinda Gates Foundation		
То:	Patricia Kuhl, Professor Speech & Hear Sci		\$ 1,500,000
For:	Bill & Melinda Gates Foundation Grant		
Eff:	4/1/2011	Classified: No	
Total	for Bill and Melinda Gates Foundation:		\$ 1,500,000
George L	ucas Educational Foundation		
То:	John Bransford, Professor Dept Of Education		\$ 1,041,000
For:	Knowledge in Action "AP+" project (KNAC)		
Eff:	11/1/2010	Classified: No	
Total	for George Lucas Educational Foundation:		\$ 1,041,000
Total for Fou	Total for Foundations:		
Total Private Gra	ints:		\$ 4,609,497

Detail of Contract Awards

Associations and Non-Profits

Consortium for Ocean Leadership, Inc.

To: John R. Delaney, Professor \$1,472,906

School Of Oceanography

For: Ocean Observatories Initiative: Regional Scale Nodes

Eff: 9/1/2009 Classified: No

Total for Consortium for Ocean Leadership, Inc.: \$1,472,906

Total for Associations and Non-Profits: \$ 1,472,906

Foundations

Bill and Melinda Gates Foundation

To: Emmanuela Gakidou, Assoc Professor \$1,561,310

Global Health

For: Assessing the determinants of cost-effectiveness of ART and HIV

prevention programs in Kenya, Uganda and select states in India

Eff: 11/14/2011 Classified: No

Total for Bill and Melinda Gates Foundation: \$ 1,561,310

Total for Foundations: \$ 1,561,310

Total Contracts: \$3,034,216

Grand Total for all Awards \$14,209,817