VII. STANDING COMMITTEES

B. Finance, Audit and Facilities Committee

Grant and Contract Awards Summary – March 2012

RECOMMENDED ACTION

It is the recommendation of the administration and the Finance, Audit and Facilities Committee that the Board of Regents accept the Grant and Contract Awards of \$1,000,000 or more as presented in the attached report.

Attachment
Grant and Contract Awards Summary for March 2012

Grant and Contract Awards Summary

to

The Board of Regents

of the

University of Washington

for

March 2012

Office of Research

Office of Sponsored Programs

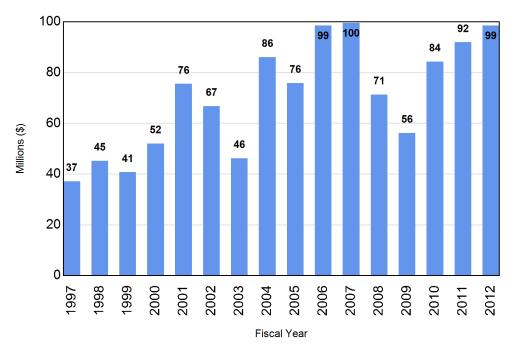
The numbers provided in this report are subject to adjustment at the time that the Annual Report of Sponsored Activity is published.

The changes would reflect modifications and additions to existing awards.

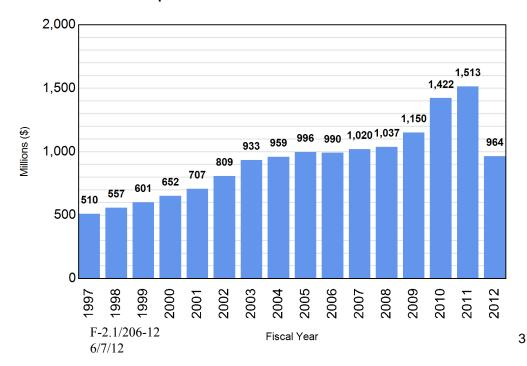
Table of Contents

Graphical Summary of Award Activity	3
Summary of Grant and Contract Awards	4
Comparison of Grants and Contract Awards by Agency	5
Comparison of Grants and Contract Awards by School/College	6
Summary of Grant Awards – Excluding Private Awards	8
Summary of Grant Awards - Private Awards	9
Summary of Contract Awards	10
Report of Grant & Contract Awards over \$1,000,000	11

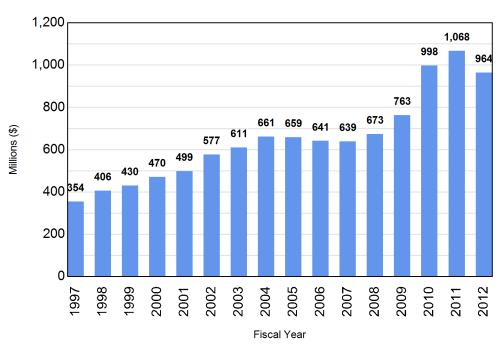
March Only Comparison of Grant & Contract Awards



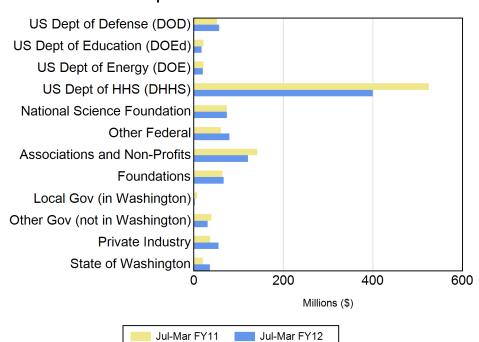
Complete Fiscal Year Comparison of Grant & Contract Awards



Fiscal Year to Date Comparison of Grant & Contract Awards



Fiscal Year to Date Two-Year Comparison of Grant and Contract Awards



Jul-Mar FY12

Summary of Grant and Contract Awards

Fiscal Year 2011-2012

	RESEARCH AND OTHER		TRAINING		Total
Month	Federal	Non-Federal	Federal	Non-Federal	Grants and Contracts
July	\$ 72,776,120	\$ 30,196,740	\$ 7,642,882	\$ 2,388,481	\$ 113,004,200
August	\$ 127,093,600	\$ 38,276,540	\$ 11,366,250	\$ 954,419	\$ 177,690,800
September	\$ 142,014,000	\$ 58,009,470	\$ 8,100,000	\$ 1,267,491	\$ 209,391,000
October	\$ 64,749,740	\$ 28,930,740	\$ 4,470,465	\$ 802,690	\$ 98,953,630
November	\$ 30,235,620	\$ 49,313,530	\$ 772,264	\$ 5,337,309	\$ 85,658,730
December	\$ 24,013,190	\$ 33,553,300	\$ 392,235	\$ 1,164,378	\$ 59,123,100
January	\$ 30,260,410	\$ 25,582,030	\$ 464,989	\$ 254,364	\$ 56,561,790
February	\$ 46,858,480	\$ 15,543,470	\$ 1,520,722	\$ 1,157,557	\$ 65,080,230
March	\$ 74,856,560	\$ 21,942,520	\$ 1,499,153	\$ 183,674	\$ 98,481,900
FY12 to Date	\$612,857,795	\$301,348,343	\$36,228,955	\$13,510,362	\$963,945,455
FY11 to Date	\$671,911,818	\$297,318,402	\$83,908,524	\$14,747,857	\$1,067,886,600
Over (Under) Previous Year	(\$59,054,023)	\$4,029,941	(\$47,679,569)	(\$1,237,495)	(\$103,941,145)

Comparison of Grant and Contract Awards by Agency Fiscal Years 2010-2011 and 2011-2012

Agency	Jul-Mar FY11	Jul-Mar FY12
US Department of Defense (DOD)	\$ 51,820,529	\$ 56,790,210
US Department of Education (DOEd)	\$ 22,208,884	\$ 18,043,049
US Department of Energy (DOE)	\$ 21,774,683	\$ 20,400,422
US Department of Health and Human Services (DHHS)	\$ 525,004,995	\$ 400,138,084
National Science Foundation (NSF)	\$ 74,357,609	\$ 74,012,070
Other Federal	\$ 60,653,642	\$ 79,702,915
Subtotal for Federal :	\$ 755,820,341	\$ 649,086,750
Associations and Non-Profits	\$ 142,455,414	\$ 121,650,159
Foundations	\$ 64,606,922	\$ 66,870,247
Local Government (in Washington)	\$ 7,475,053	\$ 2,956,686
Other Government (not in Washington)	\$ 39,699,382	\$ 31,139,061
Private Industry	\$ 37,061,944	\$ 55,680,498
State of Washington	\$ 20,767,543	\$ 36,562,055
Subtotal for Non-Federal :	\$ 312,066,259	\$ 314,858,705
Grand Total :	\$ 1,067,886,600	\$ 963,945,455

(\$ 103,941,145) Amount of Increase (Decrease):

(9.7 %) Percent of Increase (Decrease):

Comparison of Grant and Contract Awards by School/College Fiscal Years 2010-2011 and 2011-2012

School/Colle	ge		Jul-Mar FY11	Jul-Mar FY12
Upper				
Campus	Architecture and Urban Planning		\$ 3,243,165	\$ 875,504
	Arts and Sciences		\$ 67,871,147	\$ 61,005,584
	Center for Commercialization		\$ 291,264	
	College of the Environment		\$ 96,741,481	\$ 108,505,302
	Computing & Communications			\$ 15,260
	Director of Libraries		\$ 282,381	\$ 5,336,571
	Education		\$ 18,931,493	\$ 16,875,524
	Educational Outreach		\$ 175,000	\$ 50,000
	Engineering		\$ 81,787,799	\$ 83,097,893
	Evans School of Public Affairs		\$ 1,637,417	\$ 1,665,846
	Executive Vice President		\$ 236,340	\$ 19,981
	Foster School of Business		\$ 1,150,823	\$ 282,543
	Graduate School		\$ 2,029,500	\$ 6,810,927
	Information School		\$ 1,788,111	\$ 3,952,729
	Law		\$ 1,962,988	\$ 3,602,575
	Office of Research		\$ 49,768,469	\$ 40,958,450
	Provost			\$ 29,468
	Social Work		\$ 18,026,207	\$ 15,155,212
	Undergraduate Education		\$ 1,578,269	\$ 939,534
	VP Minority Affairs		\$ 7,810,926	\$ 9,150,947
	VP Student Life		\$ 20,715	\$ 46,000
		Subtotal :	\$ 355,333,494	\$ 358,375,849
Health				
Sciences	Dentistry		\$ 2,950,951	\$ 2,605,788
	Health Sciences Admin			\$ 1,690
	Medicine		\$ 537,824,778	\$ 455,811,026
	Nursing		\$ 13,393,070	\$ 10,725,309
	Pharmacy		\$ 12,812,878	\$ 19,227,820
	Public Health		\$ 122,335,735	\$ 83,508,240
		Subtotal :	\$ 689,317,412	\$ 571,879,872
Special				
Programs	Alcohol and Drug Abuse Institute)	\$ 3,684,597	\$ 2,952,660
	CHDD Administration		\$ 4,536,089	\$ 6,416,067
	Hall Health Primary Care Center		\$ 283,155	
	Regional Primate Center		\$ 7,075,612	\$ 18,763,020
		Subtotal :	\$ 15,579,453	\$ 28,131,747

School/Colle	ge		Jul-Mar FY11	Jul-Mar FY12
Other UW Campuses				•
Campacco	Bothell		\$ 2,244,980	\$ 4,280,997
	Tacoma		\$ 5,411,261	\$ 1,276,990
		Subtotal :	\$ 7,656,241	\$ 5,557,987
		Grand Total :	\$ 1,067,886,600	\$ 963,945,455

Summary of Grant Awards

Fiscal Year 2011-2012

 ${\it Excluding \ private \ awards \ from \ Foundations, \ Industry, \ Associations \ and \ Others}$

	RESEARCH	AND OTHER	TRAII	NING	
Month	Federal	Non-Federal	Federal	Non-Federal	Total Grants
July	\$ 71,450,980	\$ 5,019,858	\$ 7,510,674	\$ 126,824	\$ 84,108,340
August	\$ 120,682,900	\$ 2,948,988	\$ 11,366,250	\$ 314,640	\$ 135,312,800
September	\$ 138,053,300	\$ 9,825,795	\$ 8,080,000	\$ 172,830	\$ 156,131,900
October	\$ 55,634,390	\$ 8,875,251	\$ 4,470,465	\$ 255,199	\$ 69,235,300
November	\$ 21,802,560	\$ 2,942,820	\$ 772,264	\$ 4,077,087	\$ 29,594,730
December	\$ 21,360,260	\$ 2,630,255	\$ 392,235	\$ 300,964	\$ 24,683,720
January	\$ 28,677,020	\$ 4,843,651	\$ 464,989	\$ 151,603	\$ 34,137,260
February	\$ 40,830,610	\$ 2,539,351	\$ 1,520,722	\$ 80,748	\$ 44,971,430
March	\$ 71,996,500	\$ 3,145,390	\$ 1,499,153	\$ 90,000	\$ 76,731,040
Year to Date	\$ 570,488,600	\$ 42,771,360	\$ 36,076,750	\$ 5,569,895	\$ 654,906,600

Summary of Grant Awards

Fiscal Year 2011-2012

Private awards from Foundations, Industry, Associations and Others

Month	RESEARCH AND OTHER	TRAINING	Total Grants
July	\$ 21,192,800	\$ 165,382	\$ 21,358,180
August	\$ 20,388,870	\$ 425,819	\$ 20,814,690
September	\$ 37,698,050	\$ 1,061,446	\$ 38,759,500
October	\$ 15,415,300	\$ 515,275	\$ 15,930,570
November	\$ 39,275,870	\$ 901,444	\$ 40,177,310
December	\$ 21,673,470	\$ 292,047	\$ 21,965,520
January	\$ 16,280,460	\$ 8,296	\$ 16,288,750
February	\$ 8,419,101	\$ 123,092	\$ 8,542,192
March	\$ 8,328,719	\$ 92,007	\$ 8,420,726
Year to Date	\$ 188,672,600	\$ 3,584,808	\$ 192,257,400

Summary of Contract Awards

Fiscal Year 2011-2012

	RESEARCH .	AND OTHER	TRAII	NING	Total
Month	Federal	Non-Federal	Federal	Non-Federal	Contracts
July	\$ 1,325,143	\$ 3,984,090	\$ 132,208	\$ 2,096,275	\$ 7,537,716
August	\$ 6,410,709	\$ 14,938,690	\$ 0	\$ 213,960	\$ 21,563,360
September	\$ 3,960,724	\$ 10,485,630	\$ 20,000	\$ 33,215	\$ 14,499,570
October	\$ 9,115,353	\$ 4,640,188	\$ 0	\$ 32,216	\$ 13,787,760
November	\$ 8,433,068	\$ 7,094,843	\$ 0	\$ 358,778	\$ 15,886,690
December	\$ 2,652,925	\$ 9,249,576	\$ 0	\$ 571,367	\$ 12,473,870
January	\$ 1,583,393	\$ 4,457,920	\$ 0	\$ 94,465	\$ 6,135,778
February	\$ 6,027,863	\$ 4,585,020	\$ 0	\$ 953,717	\$ 11,566,600
March	\$ 2,860,064	\$ 10,468,410	\$0	\$ 1,667	\$ 13,330,140
Year to Date	\$ 42,369,240	\$ 69,904,360	\$ 152,208	\$ 4,355,660	\$ 116,781,500

Report of Grant and Contract Awards of \$1,000,000 or More

March 2012

Requiring action of
The Board of Regents
of the
University of Washington

Office of Research
Office of Sponsored Programs

US Department of Defense (DOD)	
Office of Naval Research (ONR)	
To: Kristi Hill, Assistant Professor Aero And Astro	\$ 1,499,873
For: AIRFOILS: Animal Inspired Robust Flight with Outer and Inner Lo	оор
Strategies Eff: 8/1/2010 Classified: N	No
To: Zoran Popovic, Associate Professor Computer Science & Eng	\$ 2,721,689
For: Engage: A Game Based Learning and Problem Solving Framewo	
Eff: 1/9/2012 Classified: N	No
Total for Office of Naval Research (ONR):	\$ 4,221,562
Total for US Department of Defense (DOD):	\$ 4,221,562
US Department of Health and Human Services (DHHS)	
National Institutes of Health (NIH)	
To: Stanley C Froehner, Professor Physiology & Biophysic	\$ 1,221,198
For: Molecular and Cellular Therapies for Muscular Dystrophy	
Eff: 4/1/2012 Classified: N	No
To: Xiaoming Yang, Professor Radiology	\$ 1,125,587
For: Intrabiliary MR/RF-enhanced chemotherapy of malignant biliary	
obstructions Eff: 2/15/2011 Classified: N	No
National Human Genome Research Institute (NHGRI)	
To: Deborah Nickerson, Professor Genome Sciences	\$ 3,250,000
For: UW Center for Mendelian Genomics	
Eff: 12/5/2011 Classified: N	No
Total for National Human Genome Research Institute (NHGRI):	\$ 3,250,000
National Institute of Allergy and Infectious Diseases (NIAID)	
To: Samuel Miller, Professor Department Of Medicine	\$ 8,035,349
For: NWRCE for Biodefense and Emerging Infectious Diseases Research	
Eff: 3/1/2012 Classified: N	No
Total for National Institute of Allergy and Infectious Diseases (NIAID):	\$ 8,035,349
T . 1.6 N	
Total for National Institutes of Health (NIH):	\$ 13,632,134

National Science Foundation (NSF) National Science Foundation (NSF) Gerald Baldasty, Dean \$3,667,548 Dean's Office For: 2011-2012 Graduate Research Fellowship Eff: 6/16/2011 Classified: No **Total for National Science Foundation (NSF):** \$ 3,667,548 **Total for National Science Foundation (NSF):** \$ 3,667,548 Other Federal National Oceanic and Atmospheric Administration (NOAA) To: Penelope Dalton, Director \$ 2,405,000 Marine Programs Office For: Program Plan for Renewal of Sea Grant College Support 2010-2014 Eff: 12/1/2009 Classified: No **Total for National Oceanic and Atmospheric Administration (NOAA):** \$ 2,405,000 Research and Innovative Technology Administration To: Yinhai Wang, Professor \$3,500,000 Civil & Envir Engineer Pac Trans Region X University Transportation Center For: Eff: Classified: No Total for Research and Innovative Technology Administration: \$ 3,500,000 **Total for Other Federal:** \$ 5,905,000 **Total for Federal:** \$ 27,426,244 **Total Public Grants:** \$ 27,426,244 **Detail of Contract Awards** Private Industry **Inter-American Development Bank** To: Ali Mokdad, Professor \$4,789,596 Global Health For: Mesoamerica Health Indicators Project Classified: No Eff: 1/20/2012 Total for Inter-American Development Bank: \$4,789,596 **Total for Private Industry:** \$ 4,789,596 **Total Contracts:** \$ 4,789,596

Grand Total for all Awards

\$ 32,215,840