VII. STANDING COMMITTEES

B. Finance, Audit and Facilities Committee

Capital Projects Office Semi-Annual Status Report

There will be an oral report for information only.

\mathbf{W} university of washington

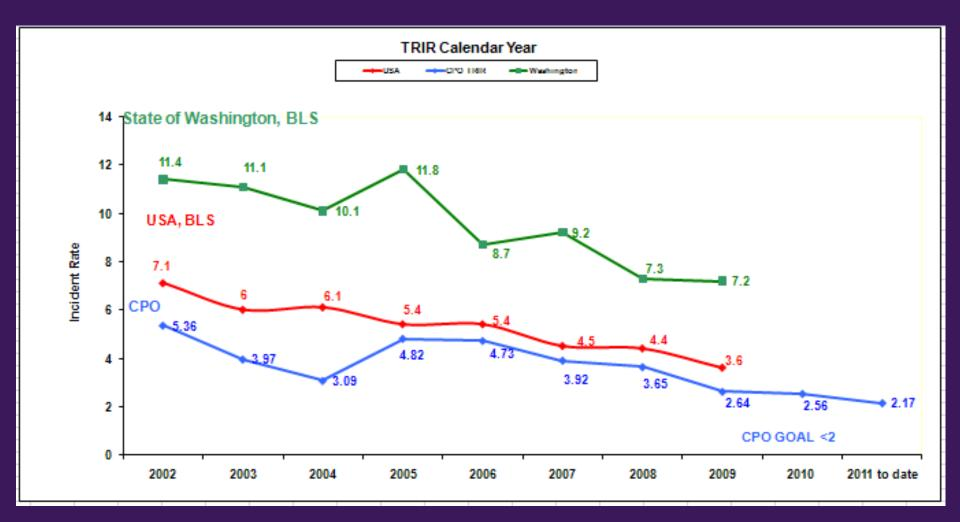


Capital Projects Office Semi-Annual Status Report

March 2011 – August 2011

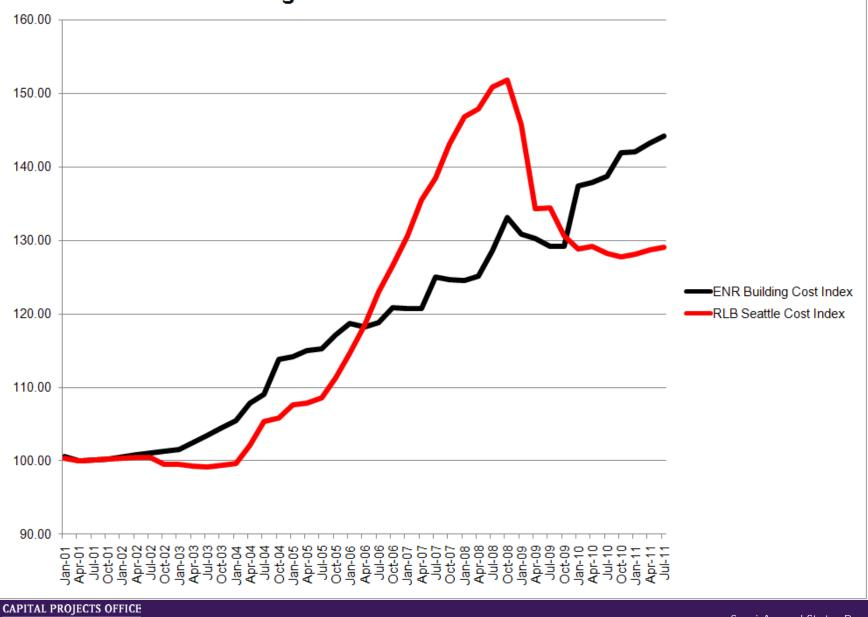
F-15/209-11 9/15/11 Page 1 of 26

CPO SAFETY



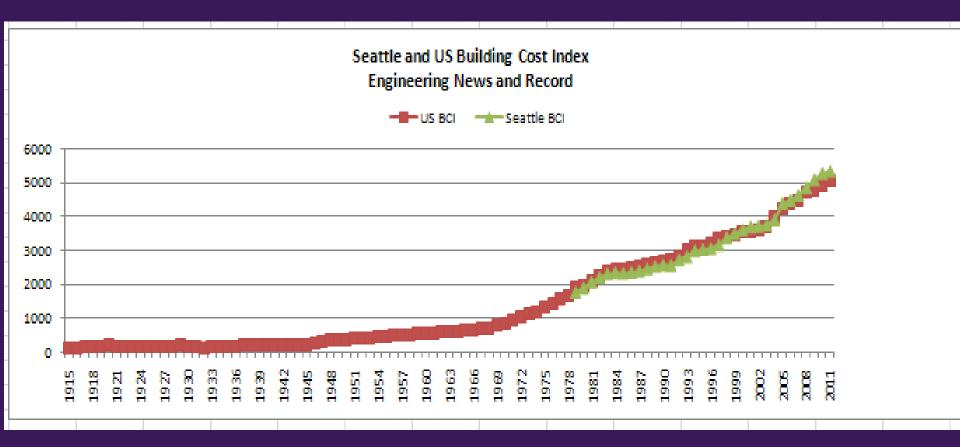


ENR Building Cost Index vs. RLB Seattle Cost Index



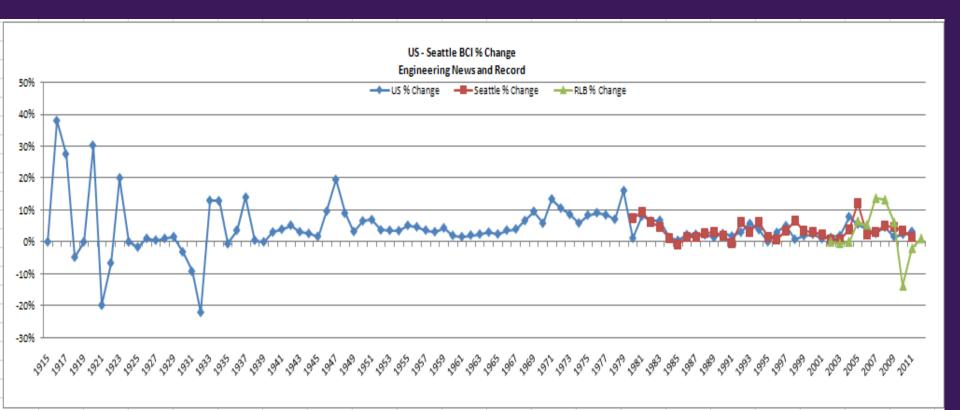
UNIVERSITY of WASHINGTON F-15/2 Finance & Facilities 9/15/1 Page 3 of 26 Semi-Annual Status Report Board of Regents, September 15, 2011

Building Costs





Building Cost Index % Change

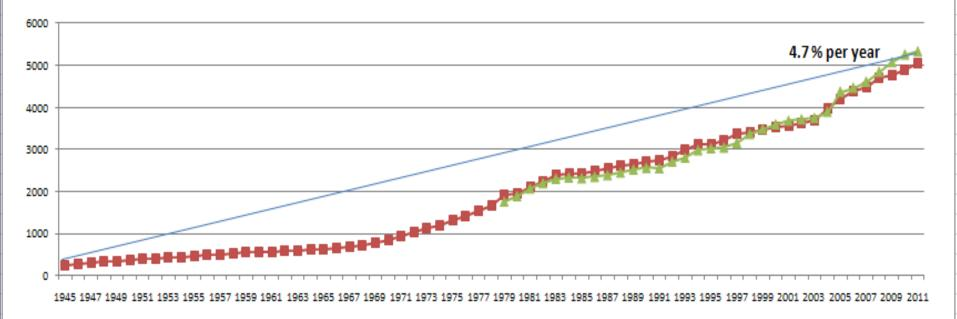




Building Costs

Seattle and US Building COSt Index Engineering News and Record

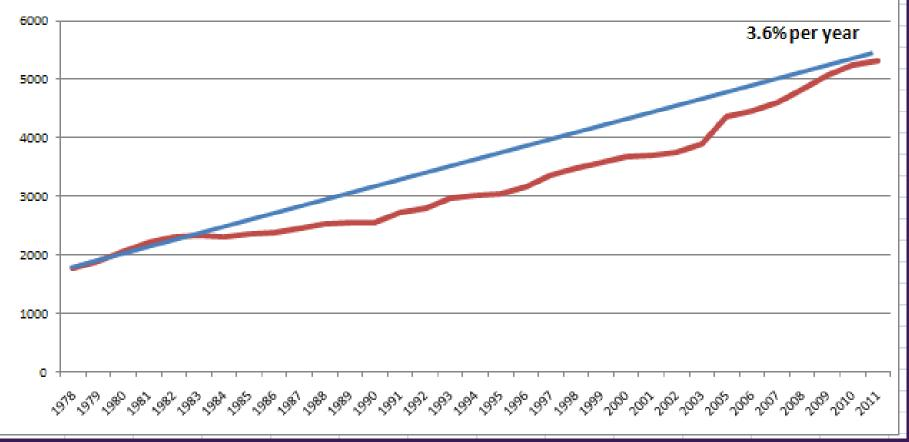






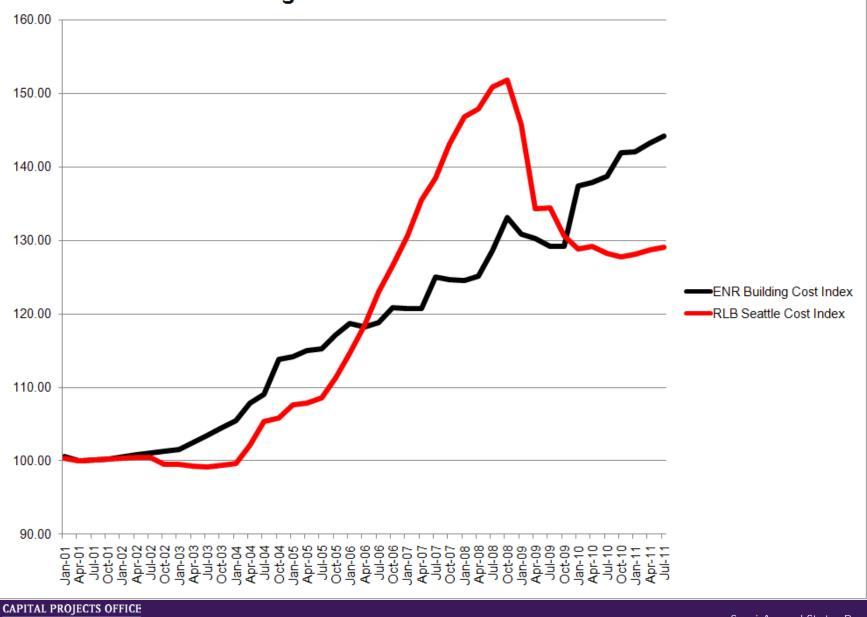
Building Costs

Seattle BCI Index





ENR Building Cost Index vs. RLB Seattle Cost Index



UNIVERSITY of WASHINGTON F-15/20 Finance & Facilities 9/15/11 Page 8 of 26 Semi-Annual Status Report Board of Regents, September 15, 2011

Building Materials



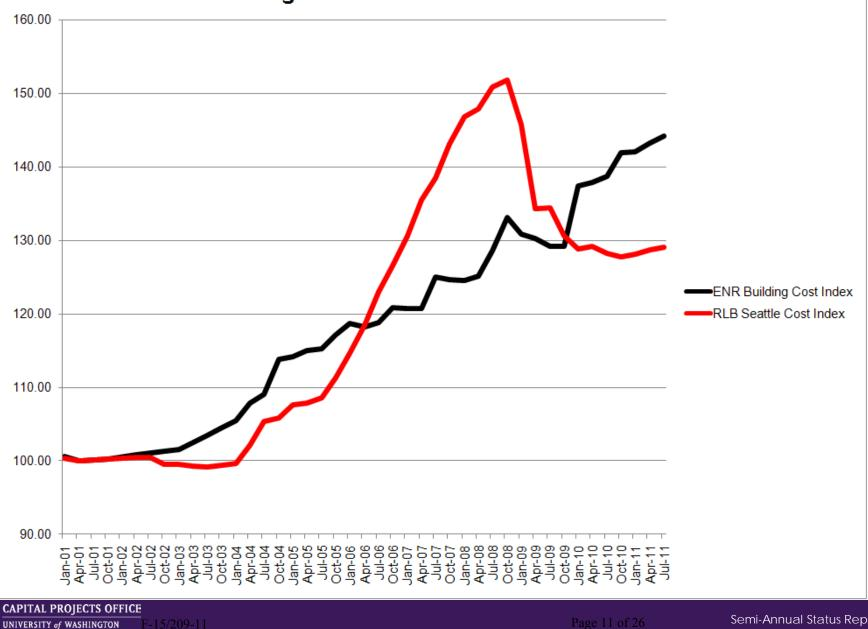




- LABOR



ENR Building Cost Index vs. RLB Seattle Cost Index



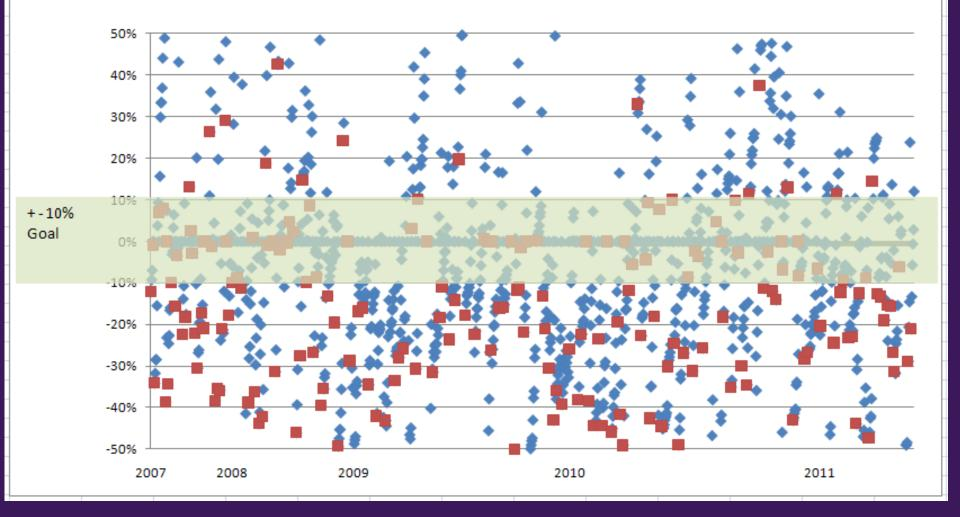
Finance & Facilities

Bids on non-GC/CM Projects Results and Responses

YEAR **BIDS RESPONSES** Avg.OVER UNDER 2007: 83 3.1 5% over 27 2008: 1655.331 3% over 2009: 11% under 41 308 7.5 2010: 53 339 6.4 7% under 2011 to date: 24 11% under 137 5.7

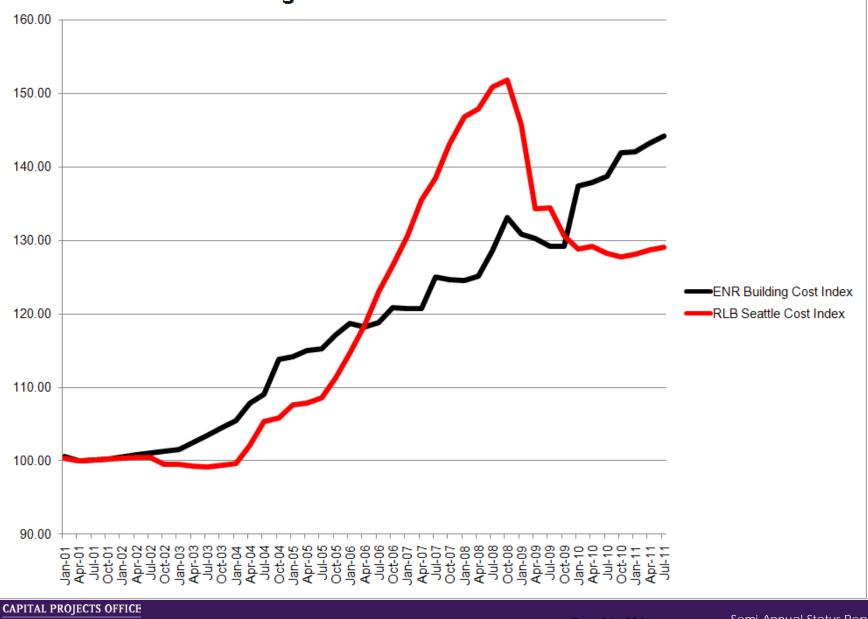


Bid Results on non-GC/CM Projects Over and Under Engineers Estimate



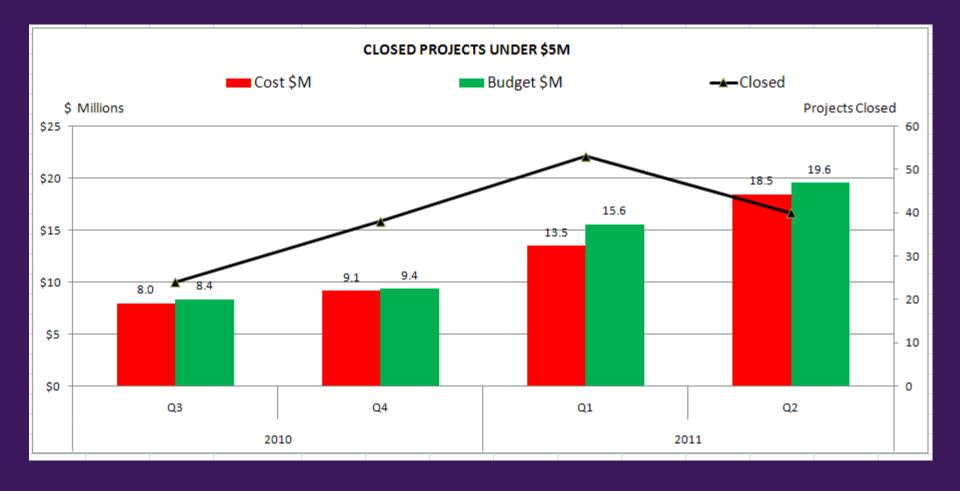


ENR Building Cost Index vs. RLB Seattle Cost Index



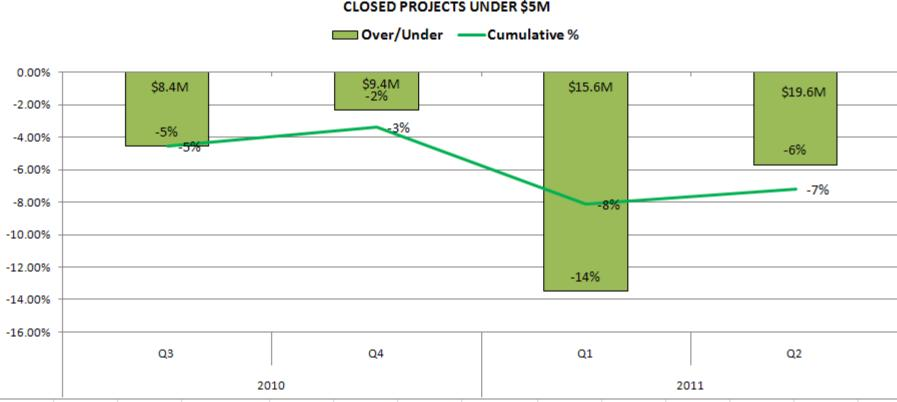
UNIVERSITY of WASHINGTON Finance & Facilities

Projects Under \$5 Million Closed





Projects Under \$5 Million Closed



CAPITAL PROJECTS OFFICE

UNIVERSITY of WASHINGTON


Finance & Facilities



Semi-Annual Status Report Board of Regents, September 15, 2011

Emerging Projects

Anderson Hall





Other Projects

Sound Transit U – Link

Finance & Facilities

Sound Transit North – Link Harborview Hall

Ocean Observatories Initiative



Board of Regents, September 15, 2011

Number of Project Contracts Issued March 2011 – August 2011

	<u>W/MBE</u>		<u>Total</u>	
Designers/Consultants	11	(8%)	139	
Contractors	0	(0%)	51	










Major Projects Closed

Budget / F'cst \$M

Use Date / F'cst

Benjamin D. Hall iAMT	6.6 / 6.1	9-09 / 9-09
HSC 6 th Floor – RR Wing	28.7 / 24.7	4-10 / 7-10
Wm. H. Philip Hall	12.1 / 10.6	1-09 / 10-08







Major Projects in Closeout

	Budget / F'cst_\$M	<u>Use Date / F'cst</u>
Benjamin D. Hall	29.9 / 29.4	9-05 / 3-06
Savery Hall	61.2 / 61.2*	9-09 / 9-09
UW Tower Data Center	32.5 / 32.5*	12-09 / 12-09
Paccar Hall	95.0 / 91.5	9-10 / 9-10
Wash. Dental Bldg.	19.8 / 18.8*	9-10 / 7-10
* Scope reinstated/expanded		



Major Projects in Bid/Construction

Budget / F'cst \$M Use Date / F'cst

Ethnic Cultural Ctr.	15.5 / 15.4	9-11 / 11-12
Foster School Phase 2	46.8 / 40.6	9-12 / 5-12
Hall Health	10.2 / 8.6	9-11 / 9-11
Housing Phase 1	147.7 / 150.5	(9-11 / 9-11) (9-12 / 9-12)
Housing Phase 2 (Mercer)	118 / 118	(8-13 / 8-13)
Hub Renovation	128.3 / 120.1	9-12 / 9-12
Husky Ballpark (Phase 1)*	3.5 / 3.8	9-11 / 2-12
Molecular Engineering*	77.7 / 77.7	1-12 / 5-12
* Added/restored scope		



Major Projects in Bid/Construction

Budget / F'cst \$M Use Date / F'cst

Safe Campus	8.0 / 8.0	6-11 / 9-11
Smart Grid	10.1 / 10.1	4-12 / 6/12
UWMC Expansion*	199.5 / 210.5	5-12 / 9-12
UW Tacoma Phase 3	54.3 / 54.3	(6-11 / 6-12) (6-11 / 6-12)
* Added/restored scope		



Major Projects in Design

	Budget / F'cst \$M	<u>Use Date / F'cst</u>
Anderson Hall	Predesign complete	
Housing Phase 2 (Lander)	77 / 77	8-14 / 12-13
Montlake Triangle	25.3 / 25.3	9-15 / 9-15
Odegaard Renovation	16.3 / 16.3	9-13 / 9-13
UW Bothell Phase 3*	68.0 / 6.0	9/13 / TBD
* Project suspended – construction funding unavailable		

